THÈSE

défendue par

Étienne Simon

en vue de l'obtention du grade de Docteur

Deep Learning for Unsupervised Relation Extraction

soutenue publiquement le 5 juillet 2022

Devant le jury composé de

Pr Alexandre Allauzen	Rapporteur
Professeur des universités, Université Paris-Dauphine PSL, ESPCI	
Dr Benoit Favre	Rapporteur
Maître de conférences, Aix-Marseille Université	
Pr Pascale Sébillot	Examinatrice
Professeure des universités, IRISA, INSA Rennes	
Pr Xavier Tannier	Président
Professeur des universités, Sorbonne Université	
Dr Benjamin Piwowarski	Directeur
Chargé de recherche, CNRS, Sorbonne Université	
Dr Vincent Guigue	Directeur
Maître de conférences, Sorbonne Université	

Abstract

Capturing concepts' interrelations is a fundamental of natural language understanding. It constitutes a bridge between two historically separate approaches of artificial intelligence: the use of symbolic and distributed representations. However, tackling this problem without human supervision poses several issues, and unsupervised models have difficulties echoing the expressive breakthroughs of supervised ones. This thesis addresses two supervision gaps we identified: the problem of regularization of sentence-level discriminative models and the problem of leveraging relational information from dataset-level structures.

The first gap arises following the increased use of discriminative approaches, such as deep neural network 0020 classifiers, in the supervised setting. These models tend to collapse without supervision. To overcome this limitation, we introduce two relation distribution losses to constrain the relation classifier into a trainable state. The second gap arises from the development of dataset-level (aggregate) approaches. We show that unsupervised models can leverage a large amount of additional information from the structure of the dataset, even more so than supervised models. We close this gap by adapting existing unsupervised methods to capture topological information using graph convolutional networks. Furthermore, we show that we can exploit the mutual information between topological (dataset-level) and linguistic (sentence-level) information to design a new training paradigm for unsupervised relation extraction.

iv Abstract

Acknowledgements

0131

0135

0141

0151

0157

I'm not sure how to write these acknowledgements who to thank how to thank them there are so many people 0121 who contributed to the completion of this thesis maybe I should thank my optician who enabled me to read so many papers but why stop there I'm sure my glasses were made using some kind of polishing machine with bolts made by a worker supported through their childhood by a sweetheart now long forgotten I'm however 0124 deeply thankful to the boltmaker's childhood sweetheart for bringing them a bit of warmth that might not 0125 have been strictly necessary to the conception of the metal fasteners indirectly ensuring my optical provesses 0126 but that I honor anyway it might be easier to list people I don't want to thank no that would be ill-disposed 0127 I won't go into woollen coats I'll focus on people more closely related to my doctoral endeavors first of which 0128 are my supervisors thank you Benjamin Piwowarski for providing key insight on the information extraction 0129 field the gentle encouragements and for the guidance through the years thank you Vincent Guigue for your vast knowledge of how things are done and how they are not I hope you do not disapprove too much of the otters in my defense's slides I'm also grateful to other members of the jury for examining my thesis in 0132 particular I would like to thank the reviewers for thoroughly reading my dissertation I hope it was as pleasant 0133 to read as it was to write I should elucidate that this is not a curse I quite enjoyed taking the time to put 0134 in writing what I learned over the last few years I shall also thank Carl Marletti creator of the Lily Valley with its indecently delicious or maybe deliciously indecent association of sugar fat and violets into a mean of reaching my goal of contracting diabetes on my deathbed note however that since it was contracted through the ingestion of violets it can surely be analyzed as poetical diabetes although still classified as type 2 Carl 0138 Your glory in what was an undeniable and mouthwatering emotional support shall not be forgotten I was 0139 furthermore corrupted into the sin of gluttony by Sadaharu Aoki Toque Cuivrée and Merveilleux de chez Fred 0140 I also enjoy Baillardran despite its overpricing and overtly bourgeois styling I should therefore not be too vocal about it in case liberation precedes alopecia I feel like I'm digressing about boltmakers again no if I 0142 have to thank someone for emotional support first and foremost that would be Raphaëlle Labarrière Syrielle 0143 Montariol and Billur Sezgin thank you for the numerous evenings and nights spent rebuilding the world and 0144 ourselves with an excessive amount of wine thank you for making me discover things that I enjoy about life in particular thank you for sharing a copious amount of literary works I particularly enjoy reading classical authors whose remains are in various states of decomposition between the retirement home and the Panthéon 0147 I had the pleasure of snatching several volumes from their skeletal hands thank you Raphaëlle for providing 0148 flawless directions in grave robbery I further thank Jill-Jênn Vie and once again Syrielle Montariol and Arij 0149 Riabi for proofreading my dissertation you did a great job correcting me and oh boy did I need it thankfully 0150 the first version was not witnessed by the official reviewers that's what's called taking one for the team next in order I would like to thank tomatoes in all their shapes and forms thank you for helping me keep a semblance of health for giving a bit more of a culinary personality beyond that of a sugar-addict even though I still have a kind of obsessive relationship with you I'm not ready to deconstruct it yet I wrote you a poem it goes like this 0154 Oh tomato Ô tomato 御tomato speaking of health thank you Dr Bouteille for taking care of me and having 0155a funny name and now speaking of bottle I would like to thank sweet-tooth Syrielle Montariol and mixologist 0156 Kenza Jernite for being among the most admirable people I know the world is more kind with you in it I enjoyed sharing liquorous wine and cocktails with you and I have faith we will be getting diabetes together 0158 with moderation because on the other side Billur is accompanying me beyond moderation on cathartic disdain I can only hope we'll be getting to hell together but for now waiting for this unavoidable and deserved end I would like to thank my bed for being the nicest place on earth and not only my bed all the beds that sheltered me and those that will accommodate me in the future I shall even include couches or any surfaces

vi Acknowledgements

0163 appropriate for napping I long the days we were forced to sleep in kindergarten and I can only hope this will be generalized to latter stages of life as I'm sleep-deprivedly writing these acknowledgements the night before my defense you might think this clinophilia is revealing of an underlying pathology but fear not as I enjoy all 0166 soft things made from fabric I take the opportunity to thank the kind overseeing of my work by communist 0167 BERT and the transitional support of Waza Brick Oishii et al despite your stoic airs I know how you feel deep inside I should also thank several members of the Felidae family for providing purring especially Ozwin you're a coward but you're cute you're a cute coward you're worth your weight of catnip when you get the chance 0169 of meeting her in a courageous disposition you can hold her little furry paws in your hand feel the softness 0170 of this unique specimen yes at times though her dark side overwhelms her and wounds you while you're in 0171 the most playful mood she nonchalantly write a Greek tragedy in the thunderous strength of her claws yes 0173 yes but cutely though speaking of family I should thank mine which boringly is Hominidae the end of the genealogy tree looks like 💛 yes at depth 2 it's still a tree that was an intelligent decision by my ancestors and though I don't remember everything I am thankful for your support early in life I would also like to thank 0176 the action de groupe and its 群作用 extension in particular thank you Jill-Jênn for jill-jênning all along thank you Shloub for laughing at my poorly crafted puns or at anything really you're too good of a public thank 0178 you Tito for indirectly teaching me more about machine learning than what you yourself know thank you Alex for teaching me more about machine learning than what you wish you knew thank you Link Mauve for 0179showing me you can sluggishly not care about unimportant things thank you Ryan for the gentle squabble and 0180 thank you again Tito Alex and Link Mauve for your substantiated subversion speaking of subversion I would 0181 0182 like to thank the whole open source community and more broadly organizations encouraging the sharing of 0183 information with as many people as possible such as Wikipedia and Sci-Hub but I don't need to go this far for finding people sharing ideas I would like to thank all members of the MLIA team for teaching me in particular a huge thank to the people who participated in our reading groups that was legitimately the best work-related 0185 moments during my time in the lab if we go into non-work-related we might end up in some incongruous 0186 raclette-karaoke night I would also like to thank the people in the bestest office ever 26-00/534 thank you 0188 Marie for your strong laughter Agnès for your strong chill Tristan for your strong flow and Jean-Yves for your strong temporal consistency I'm sure the time at which you leave for your afternoon collation could have 0189 been used to calibrate atomic clocks thus providing an unyielding beacon of stability in research's messy life 0190 finally thank you Christophe Bouder for dealing with deep learning ludicrous computational requirements and for providing a serious challenge in foosball this remind me that I should also thank my sport mates Syrielle and 26–00/534 for bouldering and Arij for swimming a deep thanks to the municipal employees who decided 0193 on the nearly 30 degrees Celsius temperature for the swimming pool I wonder whether you might have been 0194 doing more for my physical health than a bottle lost in a municipal health center I take the opportunity to thank the love of my life with whom I share everyday hot water I sing your praise everyday a big thank you 0196 to Billur Sezgin for lending me her bathtub and thank you to Lush for achieving the feat of making it more 0197 enjoyable thank you also to Manon Dumas Morès for accepting the same bathtub-lending deal I might become 0198 a bathtub tycoon in the future I partly grew up in a thermal city maybe that explains why I like hot water so much I'm not sure but just in case thank you to my thermal city Bagnères-de-Luchon to hell with it thank you 0200 to all thermal cities they deserve it well maybe one instance of enjoyable cold water was a night bath in Kyoto 0201 for Gozan no Okuribi thank you to the protagonist of this otherworldly night for making it so memorable the 0202 cold water appeared first in the Takasegawa channel near Pontocho then in the duck's river Kamogawa which despite its name was void of ducks which might have hidden following their awareness of a cooking intent 0204 originating in a native of southwestern France thank you to Syrielle Kenza and Manon for participating in 0205 singular culinary experiments this is what inspired the OuCuiPo illustration in my introduction sorry Manon 0206 though for getting you sick with some weird black pepper ok it's getting late thank you Arthur Suspene for getting old as fast as I do but slightly earlier thank you to Sappho's friend who shall sadly remain unnamed 0208 0209 welcome to Jill-Jênn's firework I'm sure it's going to turn out better than the movie and long life to Anne Emone and all her children I want to leave her offspring in 26–00/534 so that we can share something beyond 0210 our PhD but I fear most of them will starve to death by the end of the month finally thank you to all the 0211 excellent teachers who accompanied me until the end of my formal studies I aspire to be half as good as you 0212 0213 were.

0214

0215

0216

```
0217
0218
0219
0220
0221
0222
0223
0224
0225
0226
0227
0228
0229
0230
0231
0232
0233
0234
0235
0236
0237
0238
0239
0240
0241
0242
0243
0244
0245
0246
0247
0248
0249
0250
0251
0252
0253
0254
0255
0256
0257
0258
         66 Michael: Yes—it wasn't logical.
0259
            George: You were a tomato! A tomato doesn't have logic. A tomato can't move.
0260
                                                                                              -"Tootsie" (1982)
0261
0262
         66 This disaster of the Cherokees, brought to me by a sad friend to blacken my days and nights! I can
0263
     do nothing; why shriek? why strike ineffectual blows? I stir in it for the sad reason that no other mortal will
0264
     move, and if I do not, why, it is left undone. The amount of it, to be sure, is merely a scream; but sometimes
0265
     a scream is better than a thesis.
0266
                                                —Ralph Waldo Emerson "Letter to President van Buren" (1838)
0267
0268
         66 Aaaaaaaaaaah
0269
                                                        —Alain Chabat in "Reality" by Quentin Dupieux (2014)
0270
```

viii Acknowledgements

02	71
02	72
02	73
02	74
02	75
02	76
02	77
02	78
02	79
02	80
02	
02	82
02	83
02	84
02	85
02	86
02	87
	88
	89
	90
02	
02	
02	
02	
02	_
02	
02	
	98
02	
03	
03	
03	
03	
03	
03	
03	
03	
03	
03	00
	10
03	
03	
03	
	14
03	
03	
03	
03	
03	
0.5	

 $\begin{array}{c} 0321 \\ 0322 \\ 0323 \\ 0324 \end{array}$

Contents

0325															
0326															
0327															
0328															
0329															
0330		or	iten	lts											
0331															
0332															
0333 0334															
0335															
0336	Abs	strac	ct												iii
0337															
0338	Ack	cnow	vledgen	\mathbf{nents}											\mathbf{v}
0339	List	of .	Abbrev	viations											$\mathbf{x}\mathbf{v}$
0340 0341	No	tatio													:
0342	1101	latio)11											2	xvii
0343	Inti	rodu	iction												xix
0344															
0345					d Representations										25
0346				cal Devel											25
0347					esentation of Words										28
0348															29
0349				1.2.1.1	kip-gram										29
0350					Noise Contrastive Estimat										29
0351				1.2.1.3	Wegative Sampling										30
0352					Modeling for Word Repre										30 31
0353	1				Cokens										$\frac{31}{32}$
0354	_														$\frac{32}{32}$
0355 0356					Neural Network										33
0357				1.3.2.1	ong Short-term Memory										33
0358				1.3.2.2	LMO										35
0359					Mechanism										35
0360				1.3.3.1	Attention as a Mechanism										35
0361				1.3.3.2	Attention as a Standalone										36
0362				Transform									 	 	37
0363				1.3.4.1	ransformer Attention							 	 	 	37
0364				1.3.4.2	Asked Language Model										38
0365				1.3.4.3	ransfer Learning										38
0366]	1.4		edge Base											39
0367				_	lgebra										40
0368			1.4.2	Distribut	d Representation through	Knowle	edge	Base	Com	pletic	on .	 	 	 	41
0369				1.4.2.1	electional Preferences .		_								42
0370				1.4.2.2	ESCAL							 	 		42
0371				1.4.2.3	ransE							 	 	 	43
0372]	1.5	Conclus	sion								 	 		44
0373															
0374				xtractio											47
0375	2	2.1		efinitions											48
0376					Relations										51
0377				2.1.1.1	Inspecified Relation: Other										51
0378				2.1.1.2	Closed-domain Assumption	n						 	 	 	51

x Contents

0379			2.1.1.3 Directionality and Ontology	51
0380		2.1.2	Nature of Entities	52
0381	2.2	The P	roblem of Data Scarcity	53
0382		2.2.1	Bootstrap	53
0383		2.2.2	Distant Supervision	54
0384	2.3	Superv	vised Sentential Extraction Models	
0385		2.3.1	Evaluation	
0386		2.3.2	Regular Expressions: DIPRE	57
0387		2.3.3	Dependency Trees: DIRT	
0388		2.3.4	Hand-designed Feature Extractors	
0389		2.3.5	Kernel Approaches	
0390		2.3.6	Piecewise Convolutional Neural Network	
0391		2.3.7	Transformer-based Models	
0392	2.4		vised Aggregate Extraction Models	
0393		2.4.1	Label Propagation	
0394		2.4.2	Multi-instance Multi-label	
0395		2.4.3	Universal Schemas	
0396		2.4.4	Aggregate PCNN Extraction	
0397		2.4.4	Entity Pair Graph	
0398	2.5	_	pervised Extraction Models	
0399	2.0	2.5.1	Evaluation	
0400		2.9.1	2.5.1.1 Clustering Metrics	
0400			2.5.1.1 Clustering Metrics	
0401		2.5.2	Open Information Extraction	
0403		2.5.3 $2.5.4$	Clustering Surface Forms	
0404		2.5.4 $2.5.5$	Rel-LDA	
0405			Variational Autoencoder for Relation Extraction	
0406		2.5.6 $2.5.7$	Matching the Blanks	
0407	0.0		Selfore	
0408 0409	2.6	Conciu	asion	81
0409 0410 3	Rec	nılərizi	ng Discriminative Unsupervised Relation Extraction Models	83
0410 0 0411	3.1		description	
0411	0.1	3.1.1	Unsupervised Relation Classifier	
0412		3.1.2	Entity Predictor	
0413		3.1.3	RelDist losses	
0414	3 9	00	d Work	
0416	$\frac{3.2}{3.3}$			
0410	0.0	3.3.1	Datasets	
0417		3.3.2	Baselines and Models	
0418		3.3.2	Results	
0419		3.3.4	Qualitative Analysis	
0420 0421	3.4		ative Models	
0421 0422	3.5	Conclu		
0422 0423	5.5	Concre	151011	91
$0423 \ 0424 \ 4$	Gra	aph-Bas	sed Aggregate Modeling	99
0424 - 0425	4.1		ing Relation Extraction as a Graph Problem	100
0426	4.2		inary Analysis and Proof of Principle	
0420 0427	4.3		d Work	
0427		4.3.1	Random-Walk-Based Models	
0428		4.3.2	Spectral GCN	
0429		4.3.3	Spatial GCN	
0430 0431		4.3.4	GCN on Relation Graphs	
0431 0431			*	112

List of Figures xi

0433	4.4	Proposed Approaches	114
0434		4.4.1 Using Topological Features	
0435		4.4.2 Nonparametric Weisfeiler–Leman Iterations	
0436		4.4.3 Refining Linguistic and Topological Features	
0437	4.5	T · · · · · · ·	
0438	4.6	Conclusion	119
0439	C 1	•	101
$0440 \\ 0441$	Concl	usion	121
0441	A Ré	sumé en français	125
0443		Contexte	
0444	A.:	2 Régularisation des modèles discriminatifs d'extraction non supervisée de relations	129
0445	A.:	B Modélisation à l'aide de graphes de la structure des jeux de données	130
0446	A.4	Conclusion	132
0447	B Lis	et of Assumptions	133
0448 0449			-
0450			137
0451		ACE	
0452		P. FewRel	
0453		MUC-7 TR	
0454		New York Times	
0455		5 SemEval 2010 Task 8	
0456		T-REX	
0457		Wikidata	
0458	0.0	WIRICAGA	140
0459	Riblio	ography 1	143
0.400	DIDIIC	graphy	140
	Dione	graphy	140
0461	Distin	graphy	140
0461 0462	Disire	graphy	140
0461 0462 0463			140
0461 0462 0463 0464			143
0461 0462 0463 0464 0465		t of Figures	140
0461 0462 0463 0464 0465 0466			140
0461 0462 0463 0464 0465 0466 0467			140
0461 0462 0463 0464 0465 0466 0467			140
0461 0462 0463 0464 0465 0466 0467		t of Figures Word2vec embeddings PCA	28
0461 0462 0463 0464 0465 0466 0467 0468 0469 0470	Lis	t of Figures Word2vec embeddings PCA	28 32
0461 0462 0463 0464 0465 0466 0467 0468 0469 0470 0471	Lis	t of Figures Word2vec embeddings PCA. Architecture of a single convolutional filter with a pooling layer. RNN language model unrolled through time.	28
0461 0462 0463 0464 0465 0466 0467 0468 0469 0470 0471 0472	1.1 1.2	t of Figures Word2vec embeddings PCA. Architecture of a single convolutional filter with a pooling layer. RNN language model unrolled through time. Architecture of an LSTM cell.	28 32
0461 0462 0463 0464 0465 0466 0467 0468 0469 0470 0471 0472 0473	1.1 1.2 1.3 1.4 1.5	Word2vec embeddings PCA. Architecture of a single convolutional filter with a pooling layer. RNN language model unrolled through time. Architecture of an LSTM cell. Schema of an attention mechanism.	28 32 33 34 36
0461 0462 0463 0464 0465 0466 0467 0468 0469 0470 0471 0472 0473	1.1 1.2 1.3 1.4	Word2vec embeddings PCA. Architecture of a single convolutional filter with a pooling layer. RNN language model unrolled through time. Architecture of an LSTM cell. Schema of an attention mechanism. Schema of a memory network language model with two layers.	28 32 33 34 36 36
0461 0462 0463 0464 0465 0466 0467 0468 0469 0470 0471 0472 0473 0474	1.1 1.2 1.3 1.4 1.5 1.6 1.7	Word2vec embeddings PCA. Architecture of a single convolutional filter with a pooling layer. RNN language model unrolled through time. Architecture of an LSTM cell. Schema of an attention mechanism. Schema of a memory network language model with two layers. Schema of BERT, a transformer masked language model.	28 32 33 34 36 36 38
$\begin{array}{c} 0461 \\ 0462 \\ 0463 \\ 0464 \\ 0465 \\ 0466 \\ 0467 \\ 0468 \\ 0469 \\ 0470 \\ 0471 \\ 0472 \\ 0473 \\ 0474 \\ 0475 \\ 0476 \\ 0477 \\ \end{array}$	1.1 1.2 1.3 1.4 1.5	Word2vec embeddings PCA. Architecture of a single convolutional filter with a pooling layer. RNN language model unrolled through time. Architecture of an LSTM cell. Schema of an attention mechanism. Schema of a memory network language model with two layers. Schema of BERT, a transformer masked language model.	28 32 33 34 36 36
0461 0462 0463 0464 0465 0466 0467 0468 0469 0470 0471 0472 0473 0474 0475 0476 0477	1.1 1.2 1.3 1.4 1.5 1.6 1.7 1.8	Word2vec embeddings PCA. Architecture of a single convolutional filter with a pooling layer. RNN language model unrolled through time. Architecture of an LSTM cell. Schema of an attention mechanism. Schema of a memory network language model with two layers. Schema of BERT, a transformer masked language model. Structure of a knowledge base fact.	28 32 33 34 36 36 38 39
$\begin{array}{c} 0461 \\ 0462 \\ 0463 \\ 0464 \\ 0465 \\ 0466 \\ 0467 \\ 0468 \\ 0469 \\ 0471 \\ 0472 \\ 0473 \\ 0474 \\ 0475 \\ 0476 \\ 0477 \\ 0478 \\ 0479 \\ \end{array}$	1.1 1.2 1.3 1.4 1.5 1.6 1.7 1.8	Word2vec embeddings PCA. Architecture of a single convolutional filter with a pooling layer. RNN language model unrolled through time. Architecture of an LSTM cell. Schema of an attention mechanism. Schema of a memory network language model with two layers. Schema of BERT, a transformer masked language model. Structure of a knowledge base fact. The three standard tasks for knowledge base population.	28 32 33 34 36 36 38 39 48
0461 0462 0463 0464 0465 0466 0467 0468 0470 0471 0472 0473 0474 0475 0476 0477 0478	1.1 1.2 1.3 1.4 1.5 1.6 1.7 1.8 2.1 2.2	Word2vec embeddings PCA. Architecture of a single convolutional filter with a pooling layer. RNN language model unrolled through time. Architecture of an LSTM cell. Schema of an attention mechanism. Schema of a memory network language model with two layers. Schema of BERT, a transformer masked language model. Structure of a knowledge base fact. The three standard tasks for knowledge base population. Supervised metrics defined on the confusion matrix.	28 32 33 34 36 36 38 39 48 57
0471 0472 0473 0474 0475 0476 0477 0478 0479 0480 0481	1.1 1.2 1.3 1.4 1.5 1.6 1.7 1.8 2.1 2.2 2.3	Word2vec embeddings PCA. Architecture of a single convolutional filter with a pooling layer. RNN language model unrolled through time. Architecture of an LSTM cell. Schema of an attention mechanism. Schema of a memory network language model with two layers. Schema of BERT, a transformer masked language model. Structure of a knowledge base fact. The three standard tasks for knowledge base population. Supervised metrics defined on the confusion matrix. DIPRE split-in-three-affixes method.	28 32 33 34 36 36 38 39 48 57 57
0461 0462 0463 0464 0465 0466 0467 0468 0469 0470 0471 0472 0473 0474 0475 0476 0477 0478 0479 0480 0481	1.1 1.2 1.3 1.4 1.5 1.6 1.7 1.8 2.1 2.2 2.3 2.4	Word2vec embeddings PCA. Architecture of a single convolutional filter with a pooling layer. RNN language model unrolled through time. Architecture of an LSTM cell. Schema of an attention mechanism. Schema of a memory network language model with two layers. Schema of BERT, a transformer masked language model. Structure of a knowledge base fact. The three standard tasks for knowledge base population. Supervised metrics defined on the confusion matrix. DIPRE split-in-three-affixes method. Example of dependency tree.	28 32 33 34 36 36 38 39 48 57 57 58
0461 0462 0463 0464 0465 0466 0467 0468 0469 0470 0471 0472 0473 0474 0475 0476 0477 0478 0479 0480 0481 0482	1.1 1.2 1.3 1.4 1.5 1.6 1.7 1.8 2.1 2.2 2.3 2.4 2.5	Word2vec embeddings PCA. Architecture of a single convolutional filter with a pooling layer. RNN language model unrolled through time. Architecture of an LSTM cell. Schema of an attention mechanism. Schema of a memory network language model with two layers. Schema of BERT, a transformer masked language model. Structure of a knowledge base fact. The three standard tasks for knowledge base population. Supervised metrics defined on the confusion matrix. DIPRE split-in-three-affixes method. Example of dependency tree. Example of syntactic parse tree.	28 32 33 34 36 36 38 39 48 57 57 58 60
0461 0462 0463 0464 0465 0466 0467 0468 0469 0470 0471 0472 0473 0474 0475 0476 0477 0478 0479 0480 0481	1.1 1.2 1.3 1.4 1.5 1.6 1.7 1.8 2.1 2.2 2.3 2.4	Word2vec embeddings PCA. Architecture of a single convolutional filter with a pooling layer. RNN language model unrolled through time. Architecture of an LSTM cell. Schema of an attention mechanism. Schema of a memory network language model with two layers. Schema of BERT, a transformer masked language model. Structure of a knowledge base fact. The three standard tasks for knowledge base population. Supervised metrics defined on the confusion matrix. DIPRE split-in-three-affixes method. Example of dependency tree.	28 32 33 34 36 36 38 39 48 57 57 58

xii List of Tables

)487	2.9	MultiR plate diagram
)488	2.10	Universal schema matrix
)489	2.11	Entity pair graph
)490		EPGNN sentence representation
)491	2.13	Comparison of B^3 and V-measure
)492	2.14	Rel-LDA plate diagram
)493	2.15	VAE plate diagram
)494	2.16	Marcheggiani and Titov (2016) plate diagram
)495	2.17	Selfore iterative algorithm
)496		
)497	3.1	Fill-in-the-blanks sentence partition
)498	3.2	Illustration of $\mathcal{P}1$
)499	3.3	Illustration of $\mathcal{P}2$
0500	3.4	Confusion matrices on the T-REX SPO dataset
0501		
0502	4.1	Multigraph construction example
0503	4.2	T-REX vertices degree distribution
0504	4.3	NELL dataset bipartite graph
0505	4.4	Parallel between two-dimensional CNN data and GCN data
0506	4.5	Example of isomorphic graphs
507	4.6	Example of line graph construction
0508	A 1	Til 4 41 1 115 12 15 147
)509	A.1	Illustration du problème d'uniformité
)510	A.2	Exemple de graphes isomorphes
)511	A.3	Schéma de BERT, un modèle de langue masqué basé sur un transformer
)512	C 1	Structure of a Wikidata page
513	0.1	bilidetale of a Wikidata page
)514		
0515		
516		
)517	r ·	C 1 1 1
)518	Lıst	of Tables
)519		
0520		
0521		
0522	1 1	Relation properties expressed in relation algebra
0523	1.1	Relation properties expressed in relation algebra
0524	2.1	Example of supervised samples from the FewRel dataset
0525	$\frac{2.1}{2.2}$	Few-shot problem
0526	2.2	Tew-shot problem
0527	3.1	Quantitative results of clustering models
)528	3.2	Quantitative results of the Gumbel–Softmax model on the NYT + FB dataset
0529	3.3	Quantitative results of the alignment models on the NYT + FB dataset
)530	3.3	Quality results of the angularity means of the 1111 12 dataset 1 1 1 1 1 1 1 1 1 1
)531	4.1	Frequencies of some paths of length 3 in T-REx
0532	4.2	Preliminary results for FewRel valid accuracies of graph-based approaches
533		
)534	A.1	Résultats quantitatifs des méthodes de partitionnement sur le dataset NYT-FB
)535	A.2	Résultats quantitatifs des méthodes à base de graphe sur le jeu de données FewRel
)536		
)537	C.1	Statistics of the FewRel dataset
)538	C.2	Statistics of the Freebase knowledge base
)539	C.3	Statistics of the SemEval 2010 Task 8 dataset
540	C4	Statistics of the T-REX dataset. 140

List of Algorithms xiii

	1
0541	
0541	
0543	
0544	
0545	
0546	-
0547	_
0548	
0549	
0550	
0551	
0552	
0553	
0554	
0555	
0556	
0557	
0558	
0559	
0560	
0561	
0562	
0563	
0564	
0565	
0566	
0567	
0568 0569	
0570	
0571	
$0571 \\ 0572$	
0573	
0574	
0575	
0576	
0577	
0578	
0579	
0580	
0581	
0582	

List of Algo	orithms
--------------	---------

1.1	The byte pair encoding algorithm.	32
1.2	The TransE training algorithm	44
2.1	The bootstrap algorithm.	53
	The label propagation algorithm	
2.3	The MultiR training algorithm	66
2.4	The rel-LDA generative process	76
4.1	Path counting algorithm	104
12	The Weigfeiler-Leman isomorphism tost	112

xiv List of Algorithms

 $\begin{array}{c} 0616 \\ 0617 \end{array}$

 $0625 \\ 0626$

 $\begin{array}{c} 0636 \\ 0637 \end{array}$

 $\begin{array}{c} 0641 \\ 0642 \end{array}$

 $\begin{array}{c} 0645 \\ 0646 \end{array}$

0650 0651 0652 0653 0654 List of Abbreviations 0655 0656 0657 0658 0659 0660 0661 Automatic Content Extraction (Section C.1) ACE 0662 ACL Association for Computational Linguistics 0663 Adjusted Rand Index (Section 2.5.1.1) ARI 0664 Bidirectional Encoder Representations from Transformers (Section 1.3.4) BERT 0665 Byte-Pair Encoding (Section 1.2.3) BPE0666 BPRBayesian Personalized Ranking (Section 2.4.3) 0667 Convolutional Neural Network (Section 1.3.1) CNN 0668 Denoising AutoEncoder (Section 2.5.7) DAE 0669 DARPA Defense Advanced Research Projects Agency (Section C.4) 0670 DEC Deep Embedded Clustering (Section 2.5.7) 0671 Dual Iterative Pattern Relation Expansion (Section 2.3.2) DIPRE 0672 DIRT Discovery of Inference Rules from Text (Section 2.3.3) 0673 Evidence Lower BOund (Section 2.5.5) ELBO 0674 Embeddings from Language Model (Section 1.3.2.2) ELMo0675 Entity Pair Graph Neural Network (Section 2.4.5) 0676 **EPGNN** FBFreeBase (Section C.3) 0677 GATGraph ATtention network (Section 4.3.3) 0678 GCNGraph Convolutional Network (Section 4.3) 0679 Graph Neural Network (Section 4.3) GNN 0680 Generalized Iterative Scaling (Section 2.3.4) 0681 Geo-Political Entity (Section 2.5.3) GPE 0682 Gated Recurrent Unit (Section 1.3.2.1) GRU 0683 Inverse Document Frequency (Section 2.5.3) IDF 0684 Jensen-Shannon Divergence (Section 3.4) $_{\rm JSD}$ 0685 Latent Dirichlet Allocation (Section 2.5.4) 0686 LDA Latent Semantic Analysis (Section 1.2) 0687 LSA Latent Semantic Indexing (Section 1.2) LSI 0688 LSTMLong Short-Term Memory (Section 1.3.2.1) 0689 Multi-Instance Multi-Label (Section 2.4.2) MIML 0690 Masked Language Model (Section 1.3.4.2) MLM 0691 MTBMatching The Blanks (Sections 2.3.7 and 2.5.6) 0692 Message Understanding Conference (Section C.4) MUC0693 Natural Language Processing (Sections 1.2 and 1.3) NLP 0694 Noise Contrastive Estimation (Section 1.2.1.2) NCE 0695 Named Entity Recognition (Chapter 2) 0696 National Institute of Standards and Technology (Section C.1) NIST 0697 Neural Machine Translation (Section 1.3.3) NMT0698 New York Times (Section C.5) NYT 0699

Open Information Extraction (Section 2.5.2)

Pointwise Mutual Information (Section 2.3.3)

Piecewise Convolutional Neural Network (Section 2.3.6)

0649

0700

0701

0702

PCNN

PMI

xvi List of Abbreviations

0703 0704 0705 0706 0707 0708	POS RI RNN SVM SGNS TF	Part Of Speech (Figure 2.4) Rand Index (Section 2.5.1.1) Recurrent Neural Network (Section 1.3.2) Support Vector Machine (Section 2.3.5) Skip-Gram Negative Sampling (Section 1.2.1) Term Frequency (Section 2.5.3)
0709	VAE	Variational AutoEncoder (Section 2.5.5)
0710 0711	WL WMT	Weisfeiler-Leman isomorphism test (Section 4.3.5) Workshop on statistical Machine Translation (Section 1.1)
0712	*******	Workshop on statistical remaining Translation (Section 1.1)
0713		
0714		
0715		
0716 0717		
0717		
0719		
0720		
0721		
0722		
0723		
0724 0725		
0726		
0727		
0728		
0729		
0730		
0731 0732		
0733		
0734		
0735		
0736		
0737		
0738		
0739 0740		
0741		
0742		
0743		
0744		
0745 0746		
0740		
0748		
0749		
0750		
0751		
0752		
0753 0754		
0754		
0756		

Notation

0769

0770

0771

0772

0773

0774

0775

0776

0777 0778 0779

0780

0781

0782

0783

0784

0785

0786

0787

0788

0789

0790

0791

0792

0793 0794

0795

0797

0798

0799

0800

0801

0802 0803 0804

0809

0810

Most of this thesis is formatted in one and a half columns, which means that a large right margin is filled with complementary material. This includes figures, tables and algorithms when space allows, but also epigraphs and marginal notes with supplementary details and comments. The titles of important bibliographical references are also given in the margin right of their first mention in the section. Some marginal paragraphs are left unnumbered and provide material about the broadly adjacent passage. When a section seems unclear, we invite the reader to look for additional information in the margin. For example, while relation algebra is introduced in Section 1.4.1, we do not expect most readers to be familiar with its notation. As such, we will systematically provide an interpretation of relation algebra formulae in plain English in unnumbered marginal paragraphs.

Domain of Variables

```
A scalar
  x
               A vector, its elements are indexed x_i
  \boldsymbol{x}
  \boldsymbol{X}
               A matrix, its rows are indexed x_i, its elements x_{ij}
               A (three-way) tensor, indexed \boldsymbol{X}_i, \, \boldsymbol{x}_{ij}, \, x_{ijk}
  X
               A random variable (sometimes X to avoid confusion)
  \mathbf{X}
               A random vector
  \mathbf{x}
  R
               The set of real numbers
 \mathbb{R}^n
               The set of real-valued vectors of length n
\mathbb{R}^{n \times m}
```

The set of real-valued matrices with n rows and m columns B^A The set of functions from A to B, in particular 2^A denotes the power set of A

To describe the set of real-valued vectors with the same number of elements as a set A, we abuse the morphism from the functions \mathbb{R}^A to the vectors $\mathbb{R}^{|A|}$ and simply write $\boldsymbol{x} \in \mathbb{R}^A$ to denote that \boldsymbol{x} is a vector with |A| elements.

Relation Algebra

0796 Relation algebra is described in more detail in Section 1.4.1.

- Empty relation
 Complete relation
 Identity relation
- \bar{r} Complementary relation
- *r* Converse relation (reversed orientation), when applied to a surface form: *born in*
- Relation composition

Probability and Information Theory

- P(x), Q(x) Probability distribution over x, by default we heavily overload P(x) (as is customary), when confusion is possible we disambiguate by using Q(x) Empirical distribution over x (as defined by the dataset)
- $\hat{P}(x)$ Empirical distribution over x (as defined by the dataset) 0808 x \perp y | z Conditional independence of x and y given z
 - $x \not\perp y$ x and y are not independent
 - $\mathcal{U}(X)$ Uniform distribution over the set X

xviii Notation

```
Normal distribution of mean \mu and variance \sigma^2 (also used for the multivariate case)
        \mathcal{N}(\mu, \sigma^2)
0811
                       Shannon entropy of the random variable x, H(x, y) denotes the joint entropy
          H(x)
0812
         H(x \mid y)
0813
                       Conditional entropy of x given y
         H_O(P)
                       Cross-entropy of P relative to Q
0814
          I(x; y)
                       Mutual information of x and y
0815
                       Pointwise mutual information of events x and y
0816
        pmi(x, y)
       \mathbf{D}_{\mathrm{KL}}(P \parallel Q)
                       Kullback–Leibler divergence from Q to P
0817
      \mathbf{D}_{\mathrm{JSD}}(P \parallel Q)
                       Jensen–Shannon divergence between P and Q
0818
        W_1(P,Q)
                       1-Wasserstein distance between P and Q
0819
0820
0821
                                                         Machine Learning
0822
           \sigma(x)
                       Logistic sigmoid \sigma(x) = 1 / (1 + \exp(-x))
0823
                       Rectified linear unit \mathrm{ReLU}(x) = \mathrm{max}(0,x), we use \mathrm{ReLU}_{lacktriangle} to refer to the ReLU activation
        ReLU(x)
0824
                       applied to half of the units (see Section 1.3.3.2)
0825
            \mathcal{L}
                       Loss (to be minimized)
0826
                       Objective (to be maximized)
       \overrightarrow{F_1}, \overleftarrow{F_1}, \overleftarrow{F_1}
0827
                       Directed, undirected and half-directed F_1 measures (see Section 2.3.1)
0828
0829
                                                         Graph Operations
0830
          \varepsilon_1(a)
                       Source vertex of the arc a
0831
                       Target vertex of the arc a
          \varepsilon_2(a)
0832
                       Relation conveyed by the arc a
           \rho(a)
0833
           \varsigma(a)
                       Sentence corresponding to the arc a
0834
           N(e)
                       Vertices neighboring the vertex e
0835
           \mathcal{I}(e)
                       Arcs incident to the vertex e
0836
          \mathcal{N}(a)
                       Arcs neighboring the arc a
0837
0838
                                                          Other Operations
0839
                       Element-wise (Hadamard) product
            \odot
0840
                       Convolution
             *
0841
            \bowtie
                       Natural join
0842
                       Pullback with common codomain A
            \times_A
0843
                       Kronecker's delta, 1 if i = j, 0 otherwise
0844
0845
0846
0847
0848
0849
0850
0851
0852
```

Introduction

 $0894 \\ 0895$

The world is endowed with a structure, which enables us to understand it. This structure is most apparent through repetitions of sensory experiences. Sometimes, we can see a cat, then another cat. Entities emerge from the repetition of catness we experienced. From time to time, we can also observe a cat inside a cardboard box or a person inside a room. Relations are the explanatory device underlying this second kind of repetition. A relation governs an interaction between two or more objects. We assume an inside relation exists because we repeatedly experienced the same interaction between a container and its content. The twentieth century saw the rise of structuralism, which regarded the interrelations of phenomena as more enlightening than the study of phenomena in isolation. In other words, we might better understand what a cat is by studying its relationships to other entities instead than by listing the characteristics of catness. From this point of view, the concept of relation is crucial to our understanding of the world.

Natural languages capture the underlying structure of these repetitions through a process we do not fully understand. One of the endeavors of artificial intelligence, called natural-language understanding, is to mimic this process with definite algorithms. Since the aforementioned goal is still elusive, we strive to model only parts of this process. This thesis, consequent to the structuralist perspective, focuses on extracting relations conveyed by natural language. Assuming natural language is representative of the underlying structure of sensory experiences, we should be able to capture relations through the exploitation of repetitions alone—i.e. in an unsupervised fashion.

Extracting relations can help better our understanding of how languages work. For example, whether languages can be understood through a small amount of data is still a somewhat open question in linguistics. The poverty of the stimulus argument states that children should not be able to acquire proficiency from being exposed to so little data. It is one of the major arguments in favor of the controversial universal grammar theory. Capturing relations from nothing more than a small number of natural language utterances would be a step towards disproving the poverty of the stimulus claim.

Relations—albeit in a more restrictive sense—are one of Aristotle's ten *praedicamenta*, the categories of objects of human apprehension (Gracia and Newton 2016).



The Cheshire Cat from Tenniel (1889) provides you with an experience of cat-

¹ The repetitions of sensory experiences and words need not be alike. We are only concerned with the possibility of resolving references here. Even though our experiences of trees are more often than not accompanied with experiences of bark, the words "tree" and "bark" do not co-occur as often in natural language utterances. However, their meronymic relationship is understandable both through experiences of trees and inter alia through the use of the preposition "of" in textual mentions of barks.

xx Introduction

This kind of incentive for tackling the relation extraction problem stems from an $episteme^2$ endeavor. However, most of the traction for this problem stems from a $techne^3$ undertaking. The end goal is to build a system with real-world applications. Under this perspective, the point of artificial intelligence is to replace or assist humans on specific tasks. Most tasks of interest necessitate some form of technical knowledge (e.g. diagnosing a disease requires knowledge of the relationship between symptoms and diseases). The principal vector of knowledge is language (e.g. through education). Thus, knowledge acquisition from natural language is fundamental for systems purposing to have such applications.

0925

 $0949 \\ 0950$

0955

 $0958 \\ 0959$

 $0963 \\ 0964$

For an analysis of the real-world impact of systems extracting knowledge from text, refer to Alex et al. (2008). Their article shows that human curators can use a machine learning system to better extract a set of protein–protein interactions from biomedical literature. This is clearly a techne endeavor: the protein–protein interactions are not new knowledge, they are already published; however, the system improves the work of the human operator.

This example of application is revealing of the larger problem of information explosion. The quantity of published information has grown relentlessly throughout the last decades. Machine learning can be used to filter or aggregate this large amount of data. In this case, the object of interest is not the text in itself but the conveyed semantic, its meaning. This begs the question: how to define the meaning we are seeking to process? Indeed, foundational theories of meaning are the object of much discussion in the philosophy community (Speaks 2021). While some skeptics, like Quine, do not recognize meaning as a concept of interest, they reckon that a minimal description of meaning should at least encompass the recognition of synonymy. This follows from the above discussion about the recognition of repetitions: if $\overset{\bullet}{\bullet}$ is a repetition of $\overset{\bullet}{\bullet}$, we should be able to say that $\overset{\bullet}{\bullet}$ and $\overset{\bullet}{\bullet}$ are synonymous. In practice, this implies that we ought to be able to extract classes of linguistic forms with the same meaning or referent—the difference between the two is not relevant to our problem.

While the above discussion of meaning is essential to define our objects of interest, relations, it is important to note that we work on language; we want to extract relations from language, not from repetitions of abstract entities. Yet, the mapping between linguistic signifiers and their meaning is not bijective. We can distinguish two kinds of misalignment between the two: either two expressions refer to the same object (synonymy), or the same expression refers to different objects depending on the context in which it appears (homonymy). The first variety of misalignment is the most common one, especially at the sentence level. For example, "Paris is the capital of France" and "the capital of France is Paris" convey the same meaning despite having different written and spoken forms. On the other

- From the Ancient Greek ἐπιστήμη: knowledge, know-how.
- ³ From the Ancient Greek τέχνη: craft, art.

Alex et al., "Assisted curation: does text mining really help?" PSB 2008
66 Once the theory of meaning is sharply separated from the theory of reference, it is a short step to recognizing as the business of the theory of meaning simply the synonymy of linguistic forms and the analyticity of statements; meanings themselves, as obscure intermediary entities, may

well be abandoned.

— Willard Van Orman Quine, "Main Trends in Recent Philosophy: Two Dogmas of Empiricism" (1951)



Paris (Q162121) is neither capital of France, nor prince of Troy, it is the genus of the true lover's knot plant. The capital of France would be Paris (Q90) and the prince of Troy, son of Priam, Paris (Q167646). Illustration from Redouté (1802).

hand, the second kind is principally visible at the word level. For example, the preposition "from" in the phrases "retinopathy from diabetes" and "Bellerophon from Corinth" conveys either a has effect relationship or a birthplace one. To distinguish these two uses of "from," we can use relation identifiers such as P1542 for has effect and P19 for birthplace. An example with entity identifiers—which purpose to uniquely identify entity concepts—is provided in the margin of page xx.

0975

0976

0977

0978

0979

0980

0981

0982

0983

 $0984 \\ 0985$

0986

0987

 $0988 \\ 0989$

0990

0991

0992

0993

0994 0995

0996

0997

0998

0999

1000

1001

1002

1003

 $1004 \\ 1005$

1006

1007

1008 1009

1010

 $1011 \\ 1012$

1013

 $1014 \\ 1015$

1016

1017

1018

1019

1020

1021

1022

1023

1024

1025

1026

While the preceding discussion makes it seems as if all objects can fit nicely into clearly defined concepts, in practice, this is far from the truth. Early in the knowledge-representation literature, Brachman (1983) remarked the difficulty to clearly define even seemingly simple relations such as instance of (P31). This problem ensues from the assumption that synonymy is transitive, and therefore, induces equivalence classes. This assumption is fairly natural since it already applies to the link between language and its references: even though two cats might be very unlike one another, we still group them under the same signifier. However, language is flexible. When trying to capture the entity "cat," it is not entirely clear whether we should group "a cat with the body of a cherry pop tart" with regular experiences of catness.⁴ To circumvent this issue, some recent works (Han et al. 2018) on the relation extraction problem define synonymy as a continuous intransitive association. Instead of grouping linguistic forms into clear-cut classes with a single meaning, they extract a similarity function defining how similar two objects are.

Now that we have conceptualized our problem, let us focus on our proposed technical approach. First, to summarize, this thesis focus on unsupervised relation extraction from text.⁵ Since relations are objects capturing the interactions between entities, our task is to find the relation linking two given entities in a piece of text. For example, in the three following samples where entities are underlined:

 $\underline{\mathrm{Megrez}}_{e_1}$ is a star in the northern circumpolar constellation of Ursa Major $_{e_2}$.

 $\underline{\text{Posidonius}}_{e_1}$ was a Greek philosopher, astronomer, historian, mathematician, and teacher native to Apamea, Syria_{e_2} .

 $\underline{\text{Hipparchus}}_{e_1}$ was born in $\underline{\text{Nicaea}}$, $\underline{\text{Bithynia}}_{e_2}$, and probably died on the island of Rhodes, Greece.

we wish to find that the last two sentences convey the same relation—in this case, e_1 born in e_2 (P19)—or at the very least, following the discussion in the preceding paragraph about the difficulty of defining clear relation classes, we wish to find that the relations conveyed by the last two samples are closer to each other than the one conveyed by the first sample. We propound that this can be performed by machine learning algorithms. In particular, we study how to approach this task using deep learning. While

Throughout this thesis, we will be using Wikidata identifiers (https://www.wikidata.org) to index entities and relations. Entities identifiers start with Q, while relation identifiers start with P. For example, Q35120 is an entity.

- ⁴ The reader who would describe this as a cat is invited to replace various body parts of this imaginary cat with food items until they stop experiencing catness.
- ⁵ We use text as it is the most definite and easy-to-process rendition of language.



Ariadne waking on the shore of Naxos where she was abandoned, wall painting from Herculaneum in the collection of the British Museum (100 BCE-100 CE). The ship in the distance can be identified as the ship of Theseus, for now. Depending on the philosophical view of the reader (Q1050837), its identity as the ship of Theseus might not linger for long.

xxii Introduction

relation extraction can be tackled as a standard supervised classification problem, labeling a dataset with precise relations is a tedious task, especially with technical documents such as the biomedical literature studied by Alex et al. (2008). Another problem commonly encountered by annotators is the question of applicability of a relation, for example, should "the $\underline{\text{country}}_{e_1}$'s founding $\underline{\text{father}}_{e_2}$ " be labeled with the $\underline{\text{product-producer}}$ relation? We now discuss how deep learning became the most promising technique to tackle natural language processing problems.

1053

The primary subject matter of the relation extraction problem is language. Natural language processing (NLP) was already a prominent research interest in the early years of artificial intelligence. This can be seen from the episteme viewpoint in the seminal paper of Turing (1950). This paper proposes mastery of language as evidence of intelligence, in what is now known as the Turing test. Language was also a subject of interest for techne objectives. In January 1954, the Georgetown-IBM experiment tried to demonstrate the possibility of translating Russian into English using computers (Dostert 1955). The experiment showcased the translation of sixty sentences using a bilingual dictionary to translate words individually and six kinds of grammatical rules to reorder tokens as needed. Initial experiments created an expectation buildup, which was followed by an unavoidable disappointment, resulting in an "AI winter" where research fundings were restricted. While translating word-by-word is somewhat easy in most cases, translating whole sentences is a lot harder. Scaling up the set of grammatical rules in the Georgetown-IBM experiment proved impractical. This limitation was not a technical one. With the improvement of computing machinery, more rules could have easily been encoded. One of the issues identified at the time was the commonsense knowledge problem (McCarthy 1959). In order to translate or, more generally, process a sentence, it needs to be understood in the context of the world in which it was uttered. Simple rewriting rules cannot capture this process.⁷ In order to handle whole sentences, a paradigm shift was necessary.

A first shift occurred in the 1990s with the advent of statistical NLP (S. Abney 1996). This evolution can be partly attributed to the increase of computational power, but also to the progressive abandon of essentialist linguistics precepts⁸ in favor of distributionalist ones. Instead of relying on human experts to input a set of rules, statistical approaches leveraged the repetitions in large text corpora to infer these rules automatically. Therefore, this progression can also be seen as a transition away from symbolic artificial intelligence models and towards statistical ones. Coincidently, the relation extraction task was formalized at this time. And while the earliest approaches were based on symbolic models using handwritten rules, statistical methods quickly became the norm after the 1990s. However, statistical NLP models still relied on linguistic knowledge. The relation

⁶ The annotator of this sentence piece in the SemEval 2010 Task 8 dataset (Section C.6) decided that it does convey the *product-producer* relation. The difficulty of applying a definition is an additional argument in favor of similarity-function-based approaches over classification approaches.

Turing, "Computing Machinery and Intelligence" Mind 1950

- 66 Five, perhaps three years hence, interlingual meaning conversion by electronic process in important functional areas of several languages may well be an accomplished fact.
 - Leon Dostert, "701 translator" IBM press release (1954)
- ⁷ Furthermore, grammar is still an active area of research. We do not perfectly understand the underlying reality captured by most words and are thus unable to write down complete formal rules for their usages. For example, Tyler and Evans (2001) is a 43 pages cognitive linguistics paper attempting to explain the various uses of the English preposition "over." This is one of the arguments for unsupervised approaches; we should avoid hand-labeled datasets if we want to outperform the human annotators.
- ⁸ Noam Chomsky, one of the most—if not the most—prominent essentialist linguists, considers that manipulating probabilities of text excerpt is not the way to acquire a better understanding of language. Following the success of statistical approaches, he only recognized statistical NLP as a *techne* achievement. For an answer to this position, see S. Abney (1996) and Norvig (2011).

白 馬

非

馬

extraction systems were usually split into a first phase of hand-specified linguistic features extraction and a second phase where a relation was predicted based on these features using shallow statistical models.

1083

1084

1085

1086

1087

1088

1089

1090

1091

1092

1093

1094

1095

1096

1097

1098

1099

1100

1101 1102

1103

1104

1105

1106 1107

1108

1109

1110

1111 1112

1113

1114

1115

1116 1117

1118

1119

1120

1121

1122

1123

1124

1125

1127

1128

1129

1130 1131

1132

1133

1134

A second shift occurred in the 2010s when deep learning approaches erased the split between feature extraction and prediction. Deep learning models are trained to directly process raw data, in our case text excerpts. To achieve this feat, neural networks able to approximate any function are used. However, the downside of these models is that they usually require large amounts of labeled data to be trained. This is a particularly salient problem throughout this thesis since we deal with an unsupervised problem. As the latest and most efficient technique available, deep learning proved to be a natural choice to tackle relation extraction. However, this natural evolution came with serious complications that we try to address in this manuscript.

The evolution of unsupervised relation extraction methods closely follows the one of NLP methods described above. The first deep learning approach was the one of Marcheggiani and Titov (2016). However, only part of their model relied on deep learning techniques, the extraction of features was still done manually. The reason why feature extraction could not be done automatically as is standard in deep learning approaches is closely related to the unsupervised nature of the problem. Our first contribution is to propose a technique to enable the training of unsupervised fullydeep learning relation extraction approaches. Afterward, different ways to tackle the relation extraction task emerged. First, recent approaches use a softer definition of relations by extracting a similarity function instead of a classifier. Second, they consider a broader context: instead of processing each sentence individually, the global consistency of extracted relations is considered. However, this second approach was mostly limited to the supervised setting, with limited use in the unsupervised setting. Our second contribution concerns using this broader context for unsupervised relation extraction, in particular for approaches defining a similarity function. During the preparation of the thesis, we also published an article on multimodal semantic role labeling with Syrielle Montariol and her team (Montariol et al. 2022); since it is somewhat unrelated to unsupervised relation extraction, we do not include it in this thesis.

We now describe the organization of the thesis. Chapter 1 provides 1126 the necessary background for using deep learning to tackle the relation extraction problem. In particular, we focus on the concept of distributed representation, first of language, then of entities and relations. Chapter 2 formalizes the relation extraction task and presents the evaluation framework and relevant related works. This chapter focuses first on supervised relation extraction using local information only, then on aggregate extraction, which exploits repetitions more directly, before delving into unsu66 White horse is not horse. - "Gongsun Longzi" Chapter 2 (circa 300 BCE)

A well-known paradox in early Chinese philosophy illustrating the difficulty of clearly defining the meaning conveyed by natural languages. This paradox can be resolved by disambiguating the word "horse." Does it refers to the "whole of all horse kind" (the mereological view) or to "horseness" (the Platonic view)? The mereological interpretation was famously-and controverslyintroduced by Hansen (1983), see Fraser (2007) for a discussion of early Chinese ontological views of language.



Frontispiece of the OuCuiPian Library by Chevalier (1990). A different kind of cooking with letters.

Syrielle Montariol,* Étienne Simon,* Arij Riabi, Djamé Seddah. "Finetuning and Sampling Strategies for Multimodal Role Labeling of Entities under Class Imbalance" STRAINT 2022

Equal contributions

Introduction xxiv

1135 pervised relation extraction. In Chapter 3, we propose a solution to train deep relation extraction models in an unsupervised fashion. The problem we tackle is a stability problem between a powerful universal approximator and a weak supervision signal transpiring through the repetitions in the 1140 data. This chapter was the object of a publication at ACL (Simon et al. 2019). Chapter 4 explores the methods to exploit the structure of the data more directly through the use of graph-based models. In particular, we draw parallels with the Weisfeiler-Leman isomorphism test to design new methods using topological (dataset-level) and linguistic (sentence-level) features jointly. Appendix A contains the state-mandated thesis summary in French. The other appendices provide valuable information that can be used as references. We strongly encourage the reader to refer to them for additional details on the datasets (Appendix C), but even more so for the list of assumptions made by relation extraction models (Appendix B). These modeling hypotheses are central to the design of unsupervised approaches. In addition to their definition and reference to the introduc-1155 ing section, Appendix B provides counterexamples, which might help the reader understand the nature of these assumptions.

Étienne Simon, Vincent Guigue, Benjamin Piwowarski. "Unsupervised Information Extraction: Regularizing Discriminative Approaches with Relation Distribution Losses" ACL 2019 The work presented in Chapter 4 still needs to be polished with more experimental work and is yet unpublished at the time of writing.

Chapter 1

1205

1206

1207

1208

1209

1210

1211

1212

1213

1214

1215

1216

1217

1218

1219

1220

1221

1222

1223

1224

1225

1226

1227

1228

1229

1230

1231

1232

1233

1234

1235

1236

1237

1238

1239

1240

Context: Distributed Representations

Language conveys meaning. Thus, it should be possible to explicitly map a text to its semantic content. The research reported in this thesis seeks to algorithmically extract meaning conveyed by language using deep learning techniques from the information extraction and natural language processing (NLP) fields. We focus on the task of relation extraction, in which we seek to extract the semantic relation conveyed by a sentence. For example, given the sentence "Paris is the capital of France," we seek to extract the relation "capital of." To build a formal representation of relations, we use knowledge bases. In their simplest form, knowledge bases encode knowledge as a set of facts, which take the form (entity, relation, entity) such as (Paris, capital of, France). Like natural languages, knowledge bases purpose to convey meaning⁹ but in a structure that is readily manipulable by algorithms. However, most knowledge—like this thesis—comes in the form of text. There lies the usefulness of the relation extraction task on which we focus. By "translating" natural language into knowledge bases, we seek to make more knowledge available to algorithms.

In this chapter, we focus on the two kinds of data we deal with in this thesis, namely text and knowledge bases. Subsequent chapters will deal with the extraction of knowledge base facts from text. In Section 1.1, we begin by positioning this task within the larger historical context by focusing on how the fields of machine learning, NLP and information extraction developed. Before delving into the specific algorithms for relation extraction, we must first define how to process language and how to represent semantic information in a way that can be manipulated by machine learning algorithms. In particular, we seek to obtain a distributed representation—which we define in the next section—of both language and knowledge bases since deep learning algorithms cannot directly work with non-distributed representations. We first inspect the representation of words in Section 1.2 before exploring how to process whole sentences in Section 1.3. Finally, Section 1.4 focuses on knowledge bases by first giving a formal definition before studying methods for extracting distributed representations from them.

1.1 Historical Development

In this section, we expose the rationale for applying deep learning to relation extraction, how the related fields appeared and why the task is

Meaning is what essence becomes when it is divorced from the object of reference and wedded to the word.

— Willard Van Orman Quine, "Main Trends in Recent Philosophy: Two Dogmas of Empiricism" (1951)

Quine was skeptical that facts about the meanings of linguistic expressions existed, for a critical response to his position see Soames (1997).

- 66 In scientific discourse what matters are the solid facts of a matter, not elegance.
 - Wang Chong, "Lunheng" Chapter 85 (circa. 80)

Adapted from the translation of Harbsmeier (1989), Chong promotes truth over elegance despite the influence of early Chinese skepticism.

⁹ Knowledge bases usually focus on knowledge which can be seen as a subset of all possible meanings. For example, facts like (I, want, ice cream) are not usually encoded in knowledge bases. However, they theoretically could. To be precise, throughout this thesis we'll be using knowledge bases in two ways:

- as a basic theoretical structured representation of meaning,
- as a practical datasets to evaluate algorithms on.

This means that algorithms tested on existing knowledge bases are only tested on a subset of possible meanings. However, when we discuss the representation of knowledge base facts, note that this can be generalized to any meaningful facts expressible in the knowledge base framework.

1252

1254

1257

1259

1261

1262 1263

1264

1267

1268

1269

1270

1273

1274

1275 1276

1277

1278

1279

1280

1281

1282

1283

1284

1285

1288

1289

1290

1291

1292

1293

1294

1295

1243 relevant. Since algorithms were first given to train generic deep neural networks (Glorot et al. 2011; Geoffrey E. Hinton et al. 2006), most problems tackled by machine learning can now be approached with deep learning 1245 methods. Over the last few years, deep learning has been very success-1246 ful in a variety of tasks such as image classification (Krizhevsky et al. 1247 2012), machine translation (Cho et al. 2014), audio synthesis (van den 1248 Oord et al. 2016), etc. This is why it is not surprising that deep learning is 1249 now applied to more tasks traditionally tackled by other machine learning 1250 methods, such as in this thesis, where we apply it to relation extraction.

From a historical point of view, machine learning—and hence deep 1253 learning—are deeply anchored in *empiricism*. Empiricism is the epistemological paradigm in which knowledge is anchored in sensory experiences 1255 of the world, which are called empirical evidence. This is not to say that 1256 there are no theoretical arguments motivating the use of certain machine learning methods; the universal approximation theorems (Cybenko 1989; Leshno et al. 1993) can be seen as a theoretical argument for deep learn-1258ing. But in the end, a machine learning method draws its legitimacy from the observation that they perform strongly on a real dataset. This is in stark contrast to the rationalist paradigm, which posits that knowledge comes primarily from reason.

This strong leaning on empiricism can also be seen in NLP. NLP comes from the externalist approach to linguistic theorizing, focusing its anal-1265 yses on actual utterances. A linguistic tool that externalists often avoid 1266 while being widely used by other schools is elicitation through prospective questioning: "Is this sentence grammatical?" Externalists consider that language is acquired through distributional properties of words and other constituents; 10 and study these properties by collecting corpora of naturally occurring utterances. The associated school of structural linguistics inscribes itself into the broader view of structuralism, the belief that phenomena are intelligible through a concept of structure that connects them together, the focus being more on these interrelations instead of each individual object. In the case of linguistics, this view was pioneered by Ferdinand de Saussure which stated in its course in general linguistics:

> Language is a system whose parts can and must all be considered in their synchronic¹¹ solidarity.

> > — Ferdinand de Saussure, Cours de linguistique générale (1916)

This train of thought gave rise to distributionalism whose ideas are best illustrated by the distributional hypothesis stated in Harris (1954):

Distributional Hypothesis: Words that occur in similar contexts convey similar meanings.

This can be pushed further by stating that a word is solely characterized 1286 by the context in which it appears. 1287

On the artificial intelligence side, deep learning is usually compared to symbolic approaches. The distinction originates in the way information is represented by the system. In the symbolic approach, information is carried by strongly structured representations in which a concept is usually associated with a single entity, such as a variable in a formula or in probabilistic graphical model. On the other hand, deep learning uses distributed representations in which there is a many-to-many relationship between concepts and neurons; each concept is represented by many neu-1296 rons, and each neuron represents many concepts. The idea that mental

- 66 La langue est un système dont toutes les parties peuvent et doivent être considérées dans leur solidarité synchronique.
 - Ferdinand de Saussure, Cours de linguistique générale (1916)
- ¹¹ Saussure makes a distinction between synchronic—at a certain point in time—and diachronic—changing over time—analyses. This does not mean that the meaning of a word is not influenced by its history, but that this influence is entirely captured by the relations of the word with others at the present time and that conditioned on these relations, the current meaning of the word is independent of its past meaning.

¹⁰ In other words, language is acquired by observing empirical co-occurrences: where words go and where they don't in actual utterances tell us where they can go and where they can't.

1299

1300

1301

1303

1304

1305

 $1306 \\ 1307$

1308

1311

1312

1313

1314

1315

1316

1317

1318

1319

1320

1321

1322

1323

1324

1326

1327

1328

1329

1330

1331

1332

1333

1334

1335

1336

1337

1338

1339

1340

1342

1343

1344

1345

1346

1347

1348

phenomena can be represented using this paradigm is known as *connectionism*. One particular argument in favor of connectionism is the ability to degrade gracefully: deleting a unit in a symbolic representation equates to deleting a concept, while deleting a unit in a distributed representation merely lowers the precision with which concepts are defined. Note that connectionism is not necessarily incompatible with a symbolic theory of cognition. Distributed representations can be seen as a low-level explanation of cognition, while from this point of view, symbolic representation is a high-level interpretation encoded by distributed representations.¹²

Furthermore, we can make a distinction on how structured is the kind of data used. In this thesis, we will especially focus on the relationship between unstructured text¹³ and structured data (in the form of knowledge bases). To give a sense of this difference, compare the following text from the Paris Wikipedia page to facts from the Wikidata knowledge base:

Paris is the capital and most populous city of France. The City of Paris is the centre and seat of government of the region and province of Île-de-France.

Paris capital of France

Paris located in the administrative territorial entity Île-de-France

Through this example, we see that both natural languages and knowledge bases encode meaning. To talk about what they encode, we assume the existence of a semantic space containing all possible meanings. We do not assume any theory of meaning used to define this space; this allows us to stay neutral on whether language is ontologically prior to propositional attitudes and its link with reality or semantically evaluable mental states. In the same way that different natural languages are different methods to address this semantic space, knowledge bases seek to refer to the same semantic space¹⁴ with an extremely rigid grammar.

Both natural language and knowledge bases are discrete systems. For both these systems, we can use the distributional hypothesis to obtain continuous distributed representations. These representations purpose to capture the semantic as a simple topological space such as a Euclidean vector space where distance encodes dissimilarity, as shown in Figure 1.1. Moreover, using a differentiable manifold allows us to train these representations through backpropagation using neural architectures.

The question of how to process texts algorithmically has evolved over the last fifty years. Language being conveyed through symbolic representations, it is quite natural for us to manipulate them. As such, early machine learning models strongly relied on them. For a long time, symbolic approaches had an empirical advantage: they worked better. However, in the last few years, distributed representations have shown unyielding results, and most tasks are now tackled with deep learning using distributed representations. As an example, this can be seen in the machine translation task. Early models from the 1950s onward were rule-based. Starting in the 1990s, statistical approaches were used, first using statistics of words then of phrases. Looking at the Workshop on statistical machine translation (WMT): at the beginning of the last decade, no neural approaches were used and the report (Callison-Burch et al. 2010) deplored the disappearance of rule-based systems, at the end of the decade, most systems were based on distributed representations (Barrault et al. 2020). ¹⁵ While this transition occurred in NLP, knowledge representation has been a stronghold of symbolic approaches until very recently. The research reported in this thesis

12 This view on the relation between distributed and symbolic representations can be seen in the early neural networks literature as can be seen in Geoffrey E Hinton (1986), which is often cited for its formalization of the backpropagation algorithm. More recently, Greff et al. (2020) investigate the binding problem between symbols and distributed representations.

¹³ Of course, language does have a structure. We do not deny the existence of grammar but merely state that text is less structured than other structures studied in this chapter (see Section 1.4).

We use *slanted text* to indicate a relational surface form such as "*capital of*" in the fact "Paris *capital of* France."

¹⁴ Strictly speaking, practical knowledge bases only seek to index a subset of this space, see note 9 in the margin of page 25.

This transition from rule-based models to statistical models to neural network models can also be seen in relation extraction with Hearst (1992, symbolic rule-based, Section 2.2.1), SIFT (1998, symbolic statistical, Section 2.3.4) and PCNN (2015, distributed neural, Section 2.3.6).

¹⁵ To be more precise, most models use transformers which are a kind of neural network introduced in Section 1.3.4. 1351 aims to develop the distributed approach to knowledge representation for the task of relation extraction. In the remainder of this chapter, we first report the distributed approaches to NLP, which showcased state-of-theart results for the last decade, before presenting a structured symbolic 1355 representation, knowledge bases, and some methods to obtain distributed representations from them.

1358

1353

1354

1357

1359

1360 1361

1362

1363

1364

1365

1366

1367

1368

1369

1370

1371

1372

1373

1374

1375

1376

1377

1378

1379

1380

1381

1382

1383

1384

1385

1386

1387

1388

1389

1390

1391

1392

1393

1394

1395

1396

1397

1398

1399

1400

1401

1402

Distributed Representation of Words **I.2**

Natural language processing (NLP) deals with the automatic manipulation of natural language by algorithms. Nowadays, a large pan of NLP concerns itself with the question of how to obtain good distributed representations from textual inputs. What constitutes a good representation may vary, but it is usually measured by performance on a task of interest. Natural language inputs present themselves as tokens or sequences of tokens, usually in the form of words stringed together into sentences. The goal is then to map these sequences of symbolic units to distributed representations. This section and the next present several methods designed to achieve this goal which have become ubiquitous in NLP research. We first describe how to obtain good representations of words—or of smaller semantic units in Section 1.2.3—before studying how to use these representations to process whole sentences in Section 1.3.

Given a vocabulary, that is a set of words $V = \{a, aardvark, aback, \dots\}$, our goal is to map each word $w \in V$ to an embedding $u_w \in \mathbb{R}^d$ where d is a hyperparameter. An example of an embedding space is given in Figure 1.1. One of the early methods to embed words like this is latent semantic analysis (LSA, Dumais et al. 1988). Interestingly, LSA was popularized by the information retrieval field under the name latent semantic indexing (LSI). The basis of LSA is a document-term matrix indicating how many times a word appears in a document. A naive approach would be to take the rows of this matrix; we would obtain a vector representation of each word, the dimension d of these embeddings would be the number of documents. The similarity of two words is then evaluated by taking the cosine similarity of the associated vectors; in the simple case described above, this value would be high if the two words often appear together in the same documents and low otherwise. We can already see that this representation is distributed since each document makes up a small fraction of the representation of the words it contains. However, this approach is not practical, as either d is too large, or the representations obtained tend to be noisy (when the number of documents is relatively small). So LSA goes one step further and builds a low-rank approximation of this matrix such that d can be chosen as small as we want. This basic idea of modeling word co-occurrences forms the basis behind most word embedding techniques.

In this section, we focus on the representation of words, yet most NLP tasks need to process longer chunks of text; this will be the focus of Section 1.3. We center our overview of word representations on word2vec in Section 1.2.1. With the advent of deep learning, word2vec has been the most ubiquitous word embedding technique. Additionally, it introduced negative sampling, a technique that we make use of in Chapter 3. Section 1.2.2 introduces the notion of language model, which is central to several representation extraction techniques in NLP; we also present several alternatives to word2vec used before the transition to sentence-level

In contrast, a symbolic representation of words would simply map each word to an index $V \to \{1, \dots, |V|\}$.

Dumais et al., "Using latent semantic analysis to improve access to textual information" SIGCHI 1988

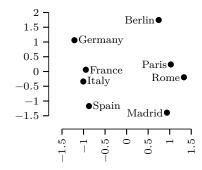


Figure 1.1: Selected word2vec embeddings of dimension d = 300, projected into two dimensions using PCA (explained variance ratio 27.6% + 25.4%). The representations encode a strong separation between countries and capitals. Furthermore, the relative position of each country with respect to its associated capital is somewhat similar.

1405 approaches of Section 1.3.4. Finally, while models presented in this section are focused on words, smaller semantic units can similarly be used. This is especially needed for languages in which words have a complex internal structure, but it can also be applied to English. Section 1.2.3 will explore alternative levels at which we can apply methods from Sections 1.2.1 and 1.2.2. 1410

1411 1412

1413 1414

1415

1416

1417

1418

1419

1420

1421

1422

1423 1424

1425 1426

1427

1428

1429

1430

1431

1432

1435

1438 1439 1440

1441

1447

1448

1450

1451

1452

1453

1454

1455

1456

1457

1458

Word2vec I.2.I

Word2vec (Mikolov et al. 2013a,b) is one of the first NLP models widely used for the representations it produces. As its name implies, word2vec outputs word representations; however, its general framework can be used on other kinds of tokens. Word2vec relies strongly on the distributional hypothesis: its goal is to model the context of a word to produce a representation of the word itself, a technique which was pioneered by Bengio et al. (2003). Several variants of the word2vec model exist, but for the sake of conciseness, this section focuses on the skip-gram with negative sampling (SGNS) approach.

Mikolov et al., "Distributed Representations of Words and Phrases and their Compositionality" Neurips 2013

Bengio et al., "A Neural Probabilistic Language Model" JMLR 2003

Skip-gram

Given a word, the idea behind skip-gram is to model its context. 16 The probability of a word $c \in V$ to appear in the context of a word $w \in V$ is modeled by the following softmax:

$$P(c \mid w) = \frac{\exp(\boldsymbol{u}_w^\mathsf{T} \boldsymbol{u}_c')}{\sum_{c' \in V} \exp(\boldsymbol{u}_w^\mathsf{T} \boldsymbol{u}_{c'}')} \tag{1.1}$$

where V is the vocabulary, and $U, U' \in \mathbb{R}^{V \times d}$ are the model parameters assigning a vector representation to all words in the vocabulary. The rows of these parameters \boldsymbol{u}_w and \boldsymbol{u}_w' are what is of interest when word2vec is used for transfer learning. Once the model has been trained, u_w can be used as a distributed representation for w, capturing its associated semantics. See Figure 1.1 for an example of extracted vectors.

 16 The context of a word w is defined as all words appearing in a fixed-size window around w in the text. In the case of word2vec, this window is of size five in both directions.

Here, we omit the conditioning on the parameters. More formally, $P(c \mid w)$ should be written $P(c \mid w; \boldsymbol{U}, \boldsymbol{U}')$.

Noise Contrastive Estimation I.2.I.2

Evaluating Equation 1.1 is quite expensive since the normalization term in-1442 volves all the words in the vocabulary. Noise Contrastive Estimation (NCE, 1443 Gutmann and Hyvärinen 2010) is a training method that removes the need 1444 to compute the partition function of probabilistic models explicitly. To 1445 achieve this, NCE reframes the model as a binary classification problem by 1446 modeling the probability that a data point—in word2vec's case a wordcontext pair—comes from the observed dataset $P(D = 1 \mid w, c)$. This probability is contrasted with k samples from a noise distribution following the unigram distribution $\hat{P}(W)$, that is the empirical word frequency.¹⁷ This translate to $P(c \mid D=1, w) = \hat{P}(c \mid w)$ and $P(c \mid D=0, w) = \hat{P}(W=c)$. Using the prior $P(D=0) = \frac{k}{k+1}$, the posterior can be expressed as:

Gutmann and Hyvärinen, "Noise-contrastive estimation: A new estimation principle for unnormalized statistical models" aistats 2010

We use \hat{P} to refer to empirical distributions, whereas P denotes a modeled probability. For example, $\hat{P}(c \mid w)$ is the actual frequency of the word $c \in V$ in the context of $w \in V$. While $P(c \mid w)$ is the probability word2vec assigns to a given pair $(c, w) \in V^2$.

 $^{\rm 17}$ Word2vec actually scales this distribution and uses various other tricks to lessen the effect of frequent words, refer to Mikolov et al. (2013b) for details.

$$P(D = 1 \mid w, c) = \frac{\hat{P}(c \mid w)}{\hat{P}(c \mid w) + k\hat{P}(c)}.$$
 (1.2)

Restating Equation 1.1 as $P(c \mid w) = \exp(\mathbf{u}_w^\mathsf{T} \mathbf{u}_c') \times \gamma_w$ and treating γ_w as another model parameter, NCE allows us to train U and U' without

1468

1469

1470 1471

1473

1474

1475

1476 1477

1478

1479 1480

1481

1482 1483

1484

1485 1486

1491

1495

1496 1497

1498

1499

1501

1502 1503

1505

1506

1507

1508

1509

1459 computing the denominator of Equation 1.1. Furthermore, estimating γ_w 1460 is not even necessary, since Mnih and Teh (2012) showed that using $\gamma_w = 1$ for all w works well in practice. The final objective maximised by NCE is the log-likelihood of the classification data: 1462

$$J_{\text{\tiny NCE}}(w,c) = \log P(\mathbf{D} = 1 \mid w,c) + \sum_{i=1}^k \mathop{\mathbb{E}}_{c_i^\prime \sim P(\mathbf{W})} \left[\log P(\mathbf{D} = 0 \mid w,c_i^\prime) \right]. \tag{1.3}$$

Gutmann and Hyvärinen (2010) showed that optimizing J_{NCE} is equivalent to maximizing the log-likelihood using Equation 1.1 under some reasonable assumptions.

Negative Sampling 1472 **I.2.I.3**

However, SGNS uses a different approximation of Equation 1.1 called negative sampling. The difference is mainly visible in the expression of the objective which simplifies to:

$$J_{\text{NEG}}(w, c) = \log \sigma(\boldsymbol{u}_w^{\mathsf{T}} \boldsymbol{u}_c') + \sum_{i=1}^{k} \underset{c_i' \sim P(\mathbf{W})}{\mathbb{E}} \left[\log \sigma(-\boldsymbol{u}_w^{\mathsf{T}} \boldsymbol{u}_{c_i'}') \right]. \tag{1.4}$$

This can be shown to be similar to NCE, where Equation 1.2 is instead replaced by the following posterior:

$$P(D = 1 \mid w, c) = \frac{\hat{P}(c \mid w)}{\hat{P}(c \mid w) + 1}.$$
 (1.5)

Optimizing the objective of Equation 1.4 is not equivalent to maxi-1488 mizing the log-likelihood of the language model. But even though this is 1489 not an approximation of the softmax of Equation 1.1, this method has proven to be quite effective at producing good word representations. Levy and Goldberg (2014) explain the effectiveness of word2vec by showing 1492 that SGNS can be interpreted as factoring the pointwise mutual informa-1493 tion (PMI) matrix between words and contexts. This led to the emergence 1494 of GloVe (Pennington et al. 2014), which produces word embeddings by directly factorizing the PMI matrix.

The negative sampling algorithm is one of the main contributions of word2vec; it can be used outside NLP to optimize softmax over large domains. In particular, we make use of negative sampling to approximate a softmax over a large number of entities in Chapter 3. Furthermore, even though it was initially presented on words, the algorithm can be used on other kinds of tokens, as we will see in Section 1.2.3.

Language Modeling for Word Representation 1504 **I.2.2**

Word2vec is part of a large class of algorithms that seek to learn word representation from raw text. More precisely, to obtain distributed representations of natural language inputs, most modern approaches rely on language models. A language model specifies a probability distribution over sequences of tokens $P(w_1, \dots, w_m)$. The tokens \boldsymbol{w} are usually words, but as we see in Section 1.2.3, they need not be. This distribution is often decomposed into a product of conditional distributions on tokens. The Levy and Goldberg, "Neural Word Embedding as Implicit Matrix Factorization" Neurips 2014

1523

1526

 $\begin{array}{c} 1543 \\ 1544 \end{array}$

most common approach is the so-called causal language model, which uses 1514 the following decomposition:

Modeling the tokens one by one cannot only enable the model to factorize the handling of local information but also makes it easy to sample to generate new utterances. However most language models do not use an exact decomposition but either approximate $P(\boldsymbol{w})$ directly or use the decomposition of Equation 1.6 together with an approximation of the conditionals $P(w_t \mid w_1, \dots, w_{t-1})$. This is for example the case of word2vec which conditions each word on its close neighbors instead of using the whole sentence.

The use of language models is motivated by transfer learning, the idea that by solving a problem, we can get knowledge about a different but related problem. To assign a probability to a sequence, language models extract intermediate latent factors, which were proven to capture the semantic information contained in the sequence. Using these latent factors as distributed representations for natural language inputs improved the performance of most NLP tasks. The effectiveness of language models can be justified by the externalist approach and the distributional hypothesis exposed in Section 1.1: a word is defined by the distribution of the other words with which it co-occurs.

Since language models process sequences of words, we will delve into the details of these approaches in Section 1.3. Apart from the neural probabilistic language model of Bengio et al. (2003), a precursor to word embedding techniques was the CNN-based approach of Collobert and Weston (2008), both of them learn distributed word representations by approximating $P(\boldsymbol{w})$ using a window somewhat similar to word2vec.

All of these methods learn static word embeddings, meaning that the vector assigned to a word such as "bank" is the same regardless of the context in which the word appears. In the last few years, contextualized word embeddings have grown in popularity; in these approaches, the word "bank" is assigned different embeddings in the phrases "robbing a bank" and "bank of a river." These methods were first based on recurrent neural networks (Section 1.3.2) such as ELMo but are now primarily based on transformers (Section 1.3.4). Among contextualized word embedding built using transformers, some are based on the causal decomposition of Equation 1.6 (e.g. GPT) while others are based on masked language models (e.g. BERT), a different approximation of P(w) introduced in Section 1.3.4.2.

1556 1.2.3 Subword Tokens

We defined word2vec and language models for a vocabulary V composed of words. This may seem natural in the case of English and other somewhat analytic languages, ¹⁸ but it cannot directly be applied to all languages. Furthermore, language models that work at the word level tend to have difficulties working with rare words. A first solution to this problem is to use character-level models, but these tend to have a hard time dealing with the resulting long sequences.

Modern approaches neither work at the word-level nor at the characterlevel; instead, an intermediate subword vocabulary is used. The standard ¹⁸ An analytic language is a language with a low ratio of morphemes to words. This is in contrast to synthetic languages, where words have a complex inner structure. Take for example the Nahuatl word "Nimitztētlamaquiltīz" (I-you-someone-something-give-CAUSATIVE-FUTURE) meaning "I shall make somebody give something to you" (Suárez 1983). For this kind of language, word-level approaches fail. Older models preprocessed the text with a morphological segmentation algorithm, while modern approaches directly work on subword units.

1576 1577

1578

1584 1585 1586

1587 1588

1589

1590

1591

1592

1593

1594

1595

1596

1597

1598

1599

1600

1601

1602

1604 1605 1606

1607

1608

1609

1610

1613

1614

1615

1567 method to build this vocabulary nowadays is to use the byte pair encoding algorithm (BPE, Gage 1994). BPE listed as Algorithm 1.1 consists in 1569 iteratively replacing the most common bigram c_1c_2 in a corpus with a $1570\,$ new token $c_{\rm new}.$ This new token can then appear in the most common bigram with another token $c_{\text{new}}c_3$, they are then replaced with a new token c'_{new} which represents a tri-gram in the original alphabet: $c_1c_2c_3$. This is repeated until the desired vocabulary size is reached. In this way, BPE extracts tokens close to morphemes, the smallest linguistic unit with a meaning. As an example, by using this algorithm, the word "pretrained" can be split into three parts: "pre-," "-train-" and "-ed."

Word2vec can be both applied to words and to subwords extracted by BPE or other algorithms. This is the case of fastText (Bojanowski et al. 2017) which uses the word2vec algorithm on fixed-size subwords. All the models discussed in this section and the next have very loose requirements on the vocabulary V. However, they might work best using a smaller V; this is especially the case of transformers, the current state-of-the-art approach introduced in Section 1.3.4.

Distributed Representation of Sentences I.3

Most NLP tasks are tackled at the sentence level. In the previous section, we saw how to obtain representations of words. We now focus on how to aggregate these word representations in order to process whole sentences. Henceforth, given a sentence of length m, we assume symbolic words $\boldsymbol{w} \in$ V^m are embedded as $X \in \mathbb{R}^{m \times d}$ in a vector space of dimension d. This can be achieved through the use of an embedding matrix $\boldsymbol{U} \in \mathbb{R}^{V \times d}$ such as the one provided by word2vec.

An early approach to sentence representation was to use bag-of-words, that is to simply ignore the ordering of the words. In this section, we focus on more modern, deep learning approaches. Section 1.3.1 presents CNNs, which process fixed-length sequences of words to produce representations of sentences. We then focus on RNNs in Section 1.3.2, a method to get representations of sentences through a causal language model. RNNs can be improved by an attention mechanism as explained in Section 1.3.3. Finally, we present transformers in Section 1.3.4, which build upon the concept of attention to extract state-of-the-art contextualized word representations.

Convolutional Neural Network I.3.I

Convolutional neural networks (CNN) can be used to build the representation of a sentence from the representation of its constituting words (Collobert and Weston 2008; Kim 2014). These words embeddings can come from word2vec (Section 1.2.1) or can be learned using a CNN with a language model objective (Section 1.2.2), the latter being the original approach proposed by Collobert and Weston (2008).

The basic idea behind CNN is to recognize patterns in a position-1616 invariant fashion (Waibel et al. 1989). This is applicable to natural language following the principle of compositionality: the words composing 1617 an expression and the rules used to combine them determine its mean-1619 ing, with little influence from the location of the expression in the text. 1620 So, given a sequence of d-dimensional embeddings $x_1, \dots, x_m \in \mathbb{R}^d$, a one

```
algorithm BPE
     Inputs: n the vocabulary size
                   t the corpus
      Output: V the vocabulary
      V \leftarrow all unique characters in \boldsymbol{t}
     while |V| < n do
           c_1c_2 \leftarrow \text{most common bigram}
           c_{\text{new}} \leftarrow \overset{\text{in } \boldsymbol{t}}{\text{new token not in } V}
           oldsymbol{t} \leftarrow 	ext{replace} all occurrences of
                   c_1c_2 in \boldsymbol{t} by c_{\text{new}}
           V \leftarrow \bar{V} \cup \{c_{\text{new}}\}
     \overline{\text{output }}V
```

Algorithm 1.1: The byte pair encoding algorithm.

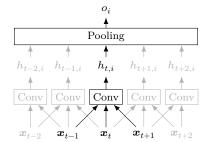


Figure 1.2: Architecture of a single convolutional filter with a pooling layer. The filter is of width 3, which means it works on trigrams. A single filter (the i-th) is shown here, this is repeated d'times, meaning that $\boldsymbol{h}_t, \boldsymbol{o} \in \mathbb{R}^{d'}$.

Collobert and Weston, "A unified architecture for natural language processing: deep neural networks with multitask learning" icml 2008

1625

1626

1627 1628

1629

1630

1631

1632

1633

1634

1635

1636

1637

1638

1639

1640

1641

1642 1643 1644

1645

1646

1647

1652

1653 1654

1655

1656 1657

1658

1659 1660

1661 1662

1663

1664

1667

1669 1670 1671

dimensional CNN works on the n-grams of the sequence, that is the subwords¹⁹ $x_{t:t+n-1} = (x_t, \dots, x_{t+n-1})$ of length n. The basic design of a CNN is illustrated in Figure 1.2. A convolutional layer is parametrized by d'filters $\mathbf{W}^{(i)} \in \mathbb{R}^{n \times d}$ of width n and a bias $b^{(i)} \in \mathbb{R}$. The t-th output of the *i*-th filter layer is defined as:

$$h_t^{(i)} = f(\mathbf{W}^{(i)} * \mathbf{x}_{t:t+n-1} + b^{(i)})$$
(1.7)

where * is the convolution operator²⁰ and f is a non-linear function. As is usual with neural networks, several layers of this kind can be stacked. To obtain a fixed-size representation—which does not depend on the length of the sequence m—a pooling layer can be used. Most commonly, max-overtime pooling (Yamaguchi et al. 1990), which simply takes the maximum activation over time—that is sequence length—for each feature i = 1, ..., d'.

In the same way that word2vec produces a real vector space where words with similar meanings are close to each other, the sentence representations o extracted by a CNN tend to be close to each other when the sentences convey similar meanings. This is somewhat dependent on the task on which the CNN is trained. However, the purpose of CNN is usually to extract the semantics of a sentence, and the nature of most tasks makes it so that sentences with similar meanings should have similar representations.

 19 Here we use subwords in its formal language theory meaning. In the simple setting where we deal with words in a sentence, this *subword* actually designates a sequence of consecutive words.

²⁰ Usually, a cross-correlation operator is actually used, which is equivalent up to a mirroring of the filters when they are real-valued.

Recurrent Neural Network 1.3.2

A limitation of CNNs is the difficulty they have modeling patterns of nonadjacent words. A second approach to process whole sentences is to use recurrent neural networks (RNN). RNNs purpose to sum up an entire sentence prefix into a fixed-size hidden state, updating this hidden state as the sentence is processed. This can be used to build a causal language model following the decomposition of Equation 1.6. As showcased by Figure 1.3, the hidden state h_t can be used to predict the next word w_{t+1} with a simple linear layer followed by a softmax, formally:

$$h_t = f(\mathbf{W}^{(x)}\mathbf{x}_t + \mathbf{W}^{(h)}\mathbf{h}_{t-1} + \mathbf{b}^{(h)})$$

$$\hat{w}_t = \operatorname{softmax}(\mathbf{W}^{(o)}\mathbf{h}_t + \mathbf{b}^{(o)})$$
(1.8)

where $\boldsymbol{W}^{(x)}$, $\boldsymbol{W}^{(h)}$, $\boldsymbol{W}^{(o)}$, $\boldsymbol{b}^{(h)}$ and $\boldsymbol{b}^{(o)}$ are model parameters and f is a non-linearity, usually a sigmoid $f(x) = \sigma(x) = \frac{1}{1+\mathrm{e}^{-x}}$. This model is usually trained by minimizing the negative log-likelihood:

$$\mathcal{L}_{\text{\tiny RNN}}(\boldsymbol{\theta}) = \sum_{t=1}^m -\log P(w_t \mid \boldsymbol{x}_1, \dots, \boldsymbol{x}_{t-1}; \boldsymbol{\theta})$$

1665 using the backpropagation-through time algorithm. The gradient is run through all the steps of the RNN until reaching the beginning of the sequence. When the sequence is a sentence, this can easily be achieved. However, when longer spans of text are considered, the gradient only goes back a fixed number of tokens in order to limit memory usage.

1.3.2.1 Long Short-term Memory

Standard RNNs tend to have a hard time dealing with long sequences. This problem is linked to the vanishing and exploding gradient problems.

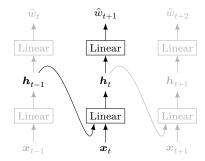


Figure 1.3: RNN language model unrolled through time.

We generally use $\boldsymbol{\theta}$ to refer to the set of model parameters. In this case θ = $\{ \mathbf{W}^{(x)}, \dot{\mathbf{W}}^{(h)}, \mathbf{W}^{(o)}, \mathbf{b}^{(h)}, \mathbf{b}^{(o)} \}.$

1681

1682

1683

1684

1690

1691

1692

1693

1698

1699

1700 1701

1702

1703

1704

1705

1706

1707

1708

1709

1710

1711

1712

1713

1714

1715

1716

1717

1721

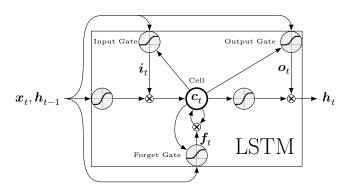
1722

1723

1724

1725

1675 When the gradient goes through several non-linearities, it tends to be less 1676 meaningful, and gradient descent does not lead to satisfying parameters 1677 anymore. In particular, when $\mathbf{W}^{(h)}$ has a large spectral norm, the values 1678 h_t tend to get bigger and bigger with long sequences, on the other hand when its spectral norm is small, these values get smaller and smaller. When $m{h}_t$ has a large magnitude, the sigmoid activation saturates and $\frac{\partial \mathcal{L}_{\scriptscriptstyle \mathrm{RNN}}}{\partial m{h}_t}$ gets close to zero, the gradient vanishes. RNN variants are used to alleviate this vanishing gradient problem, the most common being long short-term memory (LSTM, Hochreiter and Schmidhuber 1997).



Hochreiter and Schmidhuber, "Long Short-Term Memory" NECO 1997

Figure 1.4: Architecture of an LSTM cell. In its simplest form, this block replaces the linear layer at the bottom of Figure 1.3. The link between c_t and $oldsymbol{c}_{t-1}$ is illustrated by a self-loop but could be seen as an additional input and output.

LSTMs redefine the recurrence of RNNs (Equation 1.8) by adding multiplicative gates as illustrated by Figure 1.4. It is governed by the following set of equations:

$$m{x}_t' = egin{bmatrix} m{x}_t \\ m{h}_{t-1} \end{bmatrix}$$
 Recurrent input $m{\tilde{c}}_t = anh(m{W}^{(c)} m{x}_t' + m{b}^{(c)})$ Cell candidate $m{i}_t = \sigma(m{W}^{(i)} m{x}_t' + m{U}^{(i)} m{c}_{t-1} + m{b}^{(i)}$ Input gate $m{f}_t = \sigma(m{W}^{(f)} m{x}_t' + m{U}^{(f)} m{c}_{t-1} + m{b}^{(f)})$ Forget gate $m{c}_t = m{i}_t \odot m{\tilde{c}}_t + m{f}_t \odot m{c}_{t-1}$ New cell $m{o}_t = \sigma(m{W}^{(o)} m{x}_t' + m{U}^{(o)} m{c}_t + m{b}^{(o)})$ Output gate $m{h}_t = m{o}_t \odot anh(m{c}_t)$ Hidden layer output

⊙ is the element-wise multiplication and σ the sigmoid function.

As with RNN, $\theta = \{ W^{(c)}, W^{(i)}, U^{(i)},$ $\boldsymbol{W}^{(f)}, \boldsymbol{U}^{(f)}, \boldsymbol{W}^{(o)}, \boldsymbol{U}^{(o)}, \boldsymbol{b}^{(c)}, \boldsymbol{b}^{(f)}, \boldsymbol{b}^{(i)},$ $\boldsymbol{b}^{(o)}$ } are model parameters.

The main peculiarity of LSTM is the presence of multiple gates used as masks or mixing factors in the unit. LSTM units are interpreted as having an internal cell memory c_t which is an additional (internal) state alongside \boldsymbol{h}_t and is used as input of the cell alongside \boldsymbol{x}_t and \boldsymbol{h}_{t-1} . When computing its activation, we first compute a cell candidate \tilde{c}_t which is the potential successor to c_t . Then, the multiplicative gates come into play, the cell c_t is partially updated with a mix of $oldsymbol{c}_{t-1}$ and $\tilde{oldsymbol{c}}_t$ controlled by the input and forget gates i_t and f_t . Finally, the output of the unit is masked by the output gate o_t . 21

It has been theorized (Hochreiter 1998) that the gates are what makes LSTMs so powerful. The multiplications allow the model to learn to control the flow of information in the unit, thus counteracting the vanishing gradient problem. The basic building block of multiplicative gates has been reused for other RNN cell designs such as gated recurrent unit (GRU, Cho et al. 2014). Furthermore, random cell designs using multiplicative gates can

²¹ Note that the output gate o_t has its value computed from the new cell value \boldsymbol{c}_t instead of \boldsymbol{c}_{t-1} in contrast to the expression of i_t and f_t .

1729 be shown to perform as well as LSTM (Greff et al. 2017). However, standard 1730 practice is to always use LSTM or GRU for recurrent neural networks.

1733 I.3.2.2 ELMO

 $1731 \\ 1732$

 $1752 \\ 1753$

 $1769 \\ 1770$

1775

Recurrent neural networks with LSTM cells were widely used for language modeling, both at the character-level (Sutskever et al. 2011) and at the word-level (Jozefowicz et al. 2016). The first language model to become widely used for extracting contextual word embeddings was ELMO (Embeddings from Language Model, Peters et al. 2018) which uses several LSTM layers.

The peculiarity of the word embeddings extracted by ELMo is that they are contextualized (see Section 1.2.2). Static word embeddings models like word2vec (Section 1.2.1) map each word to a unique vector. However, this fares poorly with polysemic words and homographs whose meaning depends on the context in which they are used. Contextualized word embeddings provide an answer to this problem. Given a sentence, ELMo proposes to use the hidden states \boldsymbol{h}_t as a representation of each constituting word \boldsymbol{w}_t . These representations are hence a function of the whole sentence. Thus words are mapped to different vectors in different contexts.

1.3.3 Attention Mechanism

To obtain a vector representation of a sentence from an RNN, two straightforward methods are to use the last hidden state \boldsymbol{h}_m or use a pooling layer similar to the one used in CNN, such as max-over-time pooling. However, both of these approaches present shortcomings: the last hidden state tends to encode little information about the beginning of the sentence, while pooling is too indiscriminate and influenced by unimportant words. Using an attention mechanism is a way to avoid these shortcomings. Furthermore, an attention mechanism is parametrized by a query which allows us to select the piece of information we want to extract from the sentence.

The concept of attention first appeared in neural machine translation (NMT) under the name "alignment" (Bahdanau et al. 2015) before becoming ubiquitous in NLP. The same principle was also presented under the name *memory network* (Sukhbaatar et al. 2015; Weston et al. 2015). It is also the building block of transformers, which are presented next. With this in mind, we use the vocabulary of memory networks to describe the attention mechanism.

1771 1.3.3.1 Attention as a Mechanism for RNN

The principle of an attention layer on top of an RNN is illustrated by Figure 1.5. The layer takes three inputs: a query $q \in \mathbb{R}^d$, memory keys $K \in \mathbb{R}^{\ell \times d}$ and memory values $V \in \mathbb{R}^{\ell \times d'}$. Originally, more often than not, K = V. In the model of Figure 1.5, the memory corresponds to the hidden states of the RNN, which was the most common architecture when attention was introduced in 2014. First, attention weights are computed from the query q and keys K, then these weights are used to compute the output $o \in \mathbb{R}^{d'}$ as a convex combination of the values V:

$$o = \operatorname{softmax}(Kq)V. \tag{1.9}$$

Peters et al., "Deep Contextualized Word Representations" NAACL 2018

Before ELMO, McCann et al. (2017) already trained contextualized word representations using an NMT task.

²² In order to encode both the left and right context of a word, ELMo uses bidirectional LSTM, meaning that each layer contains two LSTM, one running from left-to-right and one right-to-left.

Bahdanau et al., "Neural Machine Translation by Jointly Learning to Align and Translate" ICLR 2015

Where softmax is a smooth version of the argmax function. It can also be seen as a multi-dimensional sigmoid, defined as:

$$\operatorname{softmax}(\boldsymbol{x})_i = \frac{\exp x_i}{\sum_j \exp x_j}$$

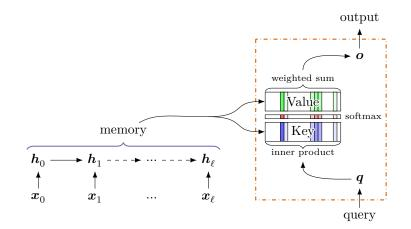


Figure 1.5: Schema of an attention mechanism. The attention scores are obtained by an inner product between the query and the memory. The output is obtained as a sum of the memory weighted by the softmax of the attention scores.

In NMT, the memory is built from the hidden states of an RNN running on the sentence to be translated (meaning $\ell=m$), while the query is the state of the translated sentence ("what was already translated"), the attention is then recomputed for each output position. In other words, a new representation of the source sentence is recomputed for each word in the target sentence. The attention weights—that is, the output of the softmax—can provide an interpretation of what the model is focusing on when making a prediction. In the case of NMT, the attention for producing a translated word usually focuses on the corresponding word or group of words in the source sentence.

1810 1.3.3.2 Attention as a Standalone Model

Since the attention mechanism produces a fixed-size representation (o) from a variable length sequence (K, V), it can actually be used by itself without an RNN. This was already mentioned in Sukhbaatar et al. (2015) and used for language modeling. We now succinctly present their approach. As shown Figure 1.6, this is a causal language model (Section 1.2.2), at each step $P(w_t \mid w_1, \dots, w_{t-1})$ is modeled. While the previous words constitute the memory of the attention mechanism, there is no natural value for the query. As such, for the first layer, it is simply taken to be a constant vector $q_i^{(1)} = 0.1$ for all $i = 1, \dots, d$. When several attention layers are stacked, the output $o^{(l)}$ of a layer l is used as the query $q^{(l+1)}$ for the layer l+1. Furthermore, residual connections with linear layers and modified ReLU non-linearities $l=1, \dots, d$ are introduced between layers thus: $l=1, \dots, d$ are parameters of the model. As usual, the next word prediction $l=1, \dots, d$ is made using a softmax layer.

Temporal Encoding The attention mechanism as described above is invariant to a permutation of the memory. This is not a problem when an RNN is run on the sentence, as it can encode the relative positions of each token. However, in the RNN-less approach of Sukhbaatar et al. (2015) this information is lost, which is quite damaging for language modeling. Indeed, this would mean that shuffling the words in a sentence—like inverting the subject and object of a verb—does not change its meaning. In order to solve this problem, temporal encoding is introduced. When predicting

Sukhbaatar et al., "End-To-End Memory Networks" Neurips 2015

²³ While the standard ReLU activation (Glorot et al. 2011) is defined as $\text{ReLU}(x) = \max(0, x)$. The nonlinearity used in this model is ReLU_{\bullet} , which applies the ReLU activation to half of the units in the layer.

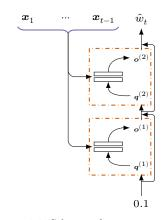


Figure 1.6: Schema of a memory network language model with two layers. Each red block corresponds to an attention mechanism as illustrated by Figure 1.5.

 w_i , each word embedding \boldsymbol{x}_j in the memory is summed with a relative position embedding \boldsymbol{e}_{i-j} . These position embeddings are trained through back-propagation like any other parameters.

Attention mechanisms form the basis of current state-of-the-art approaches in NLP. One of the explanations behind their success is that, in a sense, they are more shallow than RNN. Indeed, when computing $\frac{\partial \hat{w}_i}{\partial x_j}$ for the language model of Sukhbaatar et al. (2015), one can see that part of the gradient goes through few non-linearities. In contrast, the information from \boldsymbol{x}_j to \hat{w}_i must go through the composition of at least i-j non-linearities in an RNN, which may cause the gradient to vanish. However, an attention mechanism has linear complexity in the length of the sequence for a total of $\Theta(m\times d^2)$ operations at each step. When m is large, this can be prohibitive compared to RNN, which have a $\Theta(d^2)$ complexity at each step. On the other hand, an attention layer can easily be parallelized while an RNN always necessitates $\Omega(m)$ sequential operations.

1.3.4 Transformers

1854

 $1871 \\ 1872$

 $1874 \\ 1875$

Transformers (Vaswani et al. 2017) were originally introduced for NMT. Likewise to the memory network language model presented above, they introduce several slight modifications of its architecture which make them the current state of the art for most NLP tasks. For conciseness, we present the concept of transformers as used by BERT (Bidirectional Encoder Representations from Transformers, Devlin et al. 2019). BERT is a language model used to extract contextualized embeddings similar to ELMo but using attention layers in place of LSTM layers.

Vaswani et al., "Attention is All you Need" Neurips 2017

Devlin et al., "BERT: Pre-training of Deep Bidirectional Transformers for Language Understanding" NAACL 2019

1.3.4.1 Transformer Attention

The attention layers used by transformers are slightly modified. First, it is often advisable that in a neural network, all activations follow a standard normal distribution $\mathcal{N}(0,1)$. In order to achieve this, transformers use scaled attention:

This ensures that if K and q follow a standard normal distribution, so does the input of the softmax.

 $\operatorname{Attention}(\boldsymbol{q},\boldsymbol{K},\boldsymbol{V}) = \operatorname{softmax}\left(\frac{\boldsymbol{K}\boldsymbol{q}}{\sqrt{d}}\right)\boldsymbol{V}.$

Second, multi-head attention is used: each layer actually applies h=8 attentions in parallel. To ensure each individual attention captures a different part of the semantic, its input is projected by different matrices, one for each attention head:

$$\label{eq:MultiHeadAttention} \begin{aligned} \text{MultiHeadAttention}(\boldsymbol{q},\boldsymbol{K},\boldsymbol{V}) = \begin{bmatrix} \text{head}_1(\boldsymbol{q},\boldsymbol{K},\boldsymbol{V}) \\ \text{head}_2(\boldsymbol{q},\boldsymbol{K},\boldsymbol{V}) \\ \vdots \\ \text{head}_h(\boldsymbol{q},\boldsymbol{K},\boldsymbol{V}) \end{bmatrix} \boldsymbol{W}^{(o)} \end{aligned}$$

$$\mathrm{head}_i(\boldsymbol{q},\boldsymbol{K},\boldsymbol{V}) = \mathrm{Attention}(\boldsymbol{q}\boldsymbol{W}_i^{(q)},\boldsymbol{K}\boldsymbol{W}_i^{(k)},\boldsymbol{V}\boldsymbol{W}_i^{(v)}).$$

Lastly, on top of each attention layer is a linear layer with ReLU activation and a linear layer followed by layer normalization (Ba et al. 2016).

Note that in contrast to the classical attention mechanism presented in Section 1.3.3, transformers have $K \neq V$.

1896

1897

1898

1899

1900 1901

1903

1904

1905

1906

1907

1908

1909

1910

1911

1912

1913

1914

1915

1916

1917 1918

1919

1920

1921

1922

1923 1924 1925

1926 1927

1928

1929

1930

1931

1932

1933

1934

1935

1936

1937

1938

1939

1891 These linear layers are identical along the sequence length, akin to a convolution with kernel size 1. While the query of each layer is the output of the preceding layer, similarly to the model of Sukhbaatar et al. (2015), the initial query is now the current word itself x_t . This architecture is 1895 illustrated in Figure 1.7.

Devlin et al. (2019) introduce two BERT architectures dubbed BERTsmall and BERT-large. Like their names imply, BERT-small has fewer parameters than BERT-large, in particular, BERT-small is composed of 12 layers while BERT-large is composed of 24 layers.

1902 1.3.4.2 Masked Language Model

While some transformer models such as GPT (Generative Pre-Training, Radford et al. 2018) are causal language models, BERT is a masked language model (MLM). Instead of following Equation 1.6, the following approximation is used:

$$P(\boldsymbol{w}) \propto \prod_{t \in C} P(w_t \mid \tilde{\boldsymbol{w}})$$
 (1.11)

where C is a random set of indices, 15% of tokens being uniformly selected to be part of C, and $\tilde{\boldsymbol{w}}$ is a corrupted sequence defined as follow:

$$\tilde{w}_t = \begin{cases} w_t & \text{if } t \notin C \\ <\text{8LANK/> token} & \text{with probability } 80\% \\ \text{random token} & \text{with probability } 10\% \\ w_t & \text{with probability } 10\% \end{cases} \quad \text{if } t \notin C$$

The masked tokens $\langle BLANK/ \rangle$ make up the majority of the set C of tokens predicted by the model, thus the name "masked language model". The main advantage of this approach compared to causal language model is that the probability distribution at a given position is parametrized by the whole sentence, including both the left and right context of a token.

Transfer Learning 1.3.4.3

The main purpose of BERT is to be used on a downstream task, transferring the knowledge gained on masked language modeling to a different problem. As with Elmo, the hidden state of the topmost layer, just before the linear and softmax, can be used as contextualized word representations. Furthermore, the first token, usually called "beginning of sentence" but dubbed CLS in BERT, can be used as a representation of the whole sentence.²⁴ In contrast with ELMO, BERT is usually fully fine-tuned on the downstream task. In the original article (Devlin et al. 2019), this was shown to outperform previous models on a wide variety of tasks, from question answering to textual entailments.

In this section, we presented several NLP models which allow us to get a distributed representation for words, sentences and words contextualized 1940 in sentences. These representations can then be used on a downstream 1941 task, such as relation extraction, as we do from Chapter 2 onward. We 1942 now focus on the other kind of data handled in this thesis: knowledge 1944

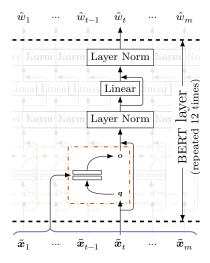


Figure 1.7: Schema of BERT, a transformer masked language model. The schema is focused on the prediction for a single position t, this is repeated for the whole sentence t = 1, ..., m. The model presented is the BERT-small variant containing only 12 layers. The input vectors $\tilde{\boldsymbol{x}}_t$ are obtained from the corrupted sentence $\tilde{\boldsymbol{w}}$ using an embedding layer. To obtain \hat{w}_t from the last BERT layer output, a linear layer with softmax over the vocabulary is used.

This is by virtue of an additional next sentence prediction loss with which BERT is trained. We do not detail this task here as it is not essential to BERT's training. Furthermore, the embedding of the CLS token is considered a poor representation of the sentence and is rarely used (Conneau and Lample 2019; Yang et al. 2019).

1.4 Knowledge Base 39

1.4 Knowledge Base

1947

Our goal is to extract structured knowledge from text. In this section, we introduce the object we use to express this knowledge, namely the knowledge base. A knowledge base is a symbolic semantic representation of some piece of knowledge. It is defined by a set of concepts, named entities, and by the relationships linking these entities together, named facts or statements. Formally, a knowledge base is constructed from a set of entities \mathcal{E} , a set of relations \mathcal{R} and a set of facts $\mathcal{D}_{\text{KB}} \subseteq \mathcal{E} \times \mathcal{R} \times \mathcal{E}$. Note that these facts purpose to encode some kind of truth about the world. To illustrate, here are some examples from Wikidata (Vrandečić and Krötzsch 2014):

```
 \begin{split} \mathcal{E} &= \{ \texttt{Q90}(\texttt{Paris}), \texttt{Q7251}(\texttt{Alan Turing}), \dots \} \\ \mathcal{R} &= \{ \texttt{P1376}(\texttt{capital of}), \texttt{P19}(\texttt{place of birth}), \dots \} \\ \mathcal{D}_{\texttt{KB}} &= \{ \texttt{Q90 P1376 Q142 (Paris is the capital of France}), \\ &= \texttt{Q3897 P1376 Q916 (Luanda is the capital of Angola),} \\ &= \texttt{Q7251 P19 Q122744 (Alan Turing was born in Maida Vale),} \\ &= \texttt{Q164047 P19 Q23311 (Alexander Pope was born in London),} \\ &= \dots \} \end{split}
```

As indicated by the identifiers such as Q7251, knowledge bases link concepts together. An entity is a concept that may have several textual representations—surface forms—such as "Alan Turing" and "Alan Mathison Turing." Here, we showed the Wikidata identifier whose purpose is to identify concepts uniquely. For ease of reading, when there is no ambiguity between an entity and one of its surface forms, we simply write the surface form without the identifier of its associated concept.

Given two entities $e_1, e_2 \in \mathcal{E}$ and a relation $r \in \mathcal{R}$, we simply write $e_1 \ r \ e_2$ as a shorthand notation for $(e_1, r, e_2) \in \mathcal{D}_{\text{KB}}$, meaning that r links e_1 and e_2 together. As illustrated by Figure 1.8, e_1 is called the *head entity* of the fact or *subject* of the relation r. Similarly, e_2 is called the *tail entity* or *object*, while r is called the *relation*, *property* or *predicate*. ²⁵

Thanks to this extremely rigid structure, knowledge bases are easier to process algorithmically. Querying some piece of information from a knowledge base is well defined and formalized. Query languages such as SPARQL ensure that information can be retrieved deterministically. This is in contrast to natural language, where querying some knowledge from a piece of text needs to be performed using an NLP model, thus incurring some form of variance on the result. With this in mind, it is not surprising that several machine learning models rely on knowledge bases to remove a source of uncertainty from their system; this can be done in a variety of tasks such as question answering (Berant et al. 2013; Yih et al. 2015), document retrieval (Dalton et al. 2014) and logical reasoning (Socher et al. 2013).

Commonly used general knowledge bases include Freebase (Bollacker et al. 2008), DBpedia (Auer et al. 2008) and Wikidata (Vrandečić and Krötzsch 2014). There are also several domain-specific knowledge bases such as Wordnet (G. A. Miller 1995) and GeneOntology (Gene Ontology Consortium 2004). Older works focus on Freebase—which is now discontinued—while newer ones focus on Wikidata and DBpedia. These knowledge bases usually include more information than what was described above. For example, Wikidata includes statement qualifiers that

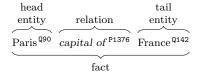


Figure 1.8: Structure of a knowledge base fact.

 25 The term *predicate* can either refer to the relation r, or to the couple (r, e_2) , thus we will avoid using this terminology.

Example of Sparquery for all capital cities in Asia:

2005

2006

2007

2008

2009

2010

2011

2012

2013

2014

2015

2016

2017

2018

2019

2020 2021

2022

2023

2024

2025

2026 2027

2028

2029

2030

2031

2032

2033 2034

2035

2038

2039

2040

2041

2042

2044

2045

2047

2048

1999 may modify a statement, such as the fact "Versailles capital of France" 2000 qualified by "end time: 5 October 1789." For the sake of simplicity, we limit 2001 ourselves to triplets in $\mathcal{E} \times \mathcal{R} \times \mathcal{E}$. Further details on the specific knowledge 2002 bases can be found in Appendix C.

Relation Algebra I.4.I

Relations linking two entities from the same set of entities \mathcal{E} are called binary endorelations. A relation such as "capital of" is a subset of the cartesian square \mathcal{E}^2 ; it is a set of pairs of entities linked together by this relation. The set of all possible such relations exhibit a structure called a relation algebra $(2^{\varepsilon^2}, \cap, \cup, \bar{}, \mathbf{0}, \mathbf{1}, \bullet, I, \check{})$. We use it as a formalized system of notation for relation properties. A relation algebra is defined from:

• three special relations:

- **0**, the empty relation linking no entities together (e_1 **0** e_2 is always false);
- -1, the complete relation linking all entities together $(e_1 \ 1 \ e_2)$ is always true);
- I, the identity relation linking all entities to themselves ($e_1 I e_2$ is true if and only if $e_1 = e_2$).
- two unary operators:
 - the complementary relation \bar{r} which links together entities not linked by r:
 - the converse \check{r} which reverses the direction of the relation such that $e_1 \check{r} e_2$ holds if and only if $e_2 r e_1$ holds.
- three binary operators (in order of lowest precedence, to highest precedence):
 - disjunction e_1 $(r_1 \cup r_2)$ e_2 , either r_1 or r_2 link e_1 with e_2 ;
 - conjunction $e_1 \; (r_1 \cap r_2) \; e_2,$ both r_1 and r_2 link e_1 with $e_2;$
 - composition e_1 $(r_1 \bullet r_2)$ e_2 , there exist $e_3 \in \mathcal{E}$ such that both $e_1 r_1 e_3$ and $e_3 r_2 e_2$ hold.

Thanks to this framework, we can express several properties on knowl-2036 edge base relations since $\mathcal{R}\subseteq 2^{\mathcal{E}^2}$. For example, the functional property can be stated as $\check{r} \bullet r \cup I = I$. A relation r is functional when for all entities e_1 there is at most one entity e_2 such that e_1 r e_2 holds. The relation "born in" is functional since all entities are either born at a single place or not born at all. Taking the above definition this means that for all cities c if we take all entities who were born in $c \ (\tilde{r} \circ r \cup I = I)$ and then $(\check{r} \bullet r \cup I = I)$ look at where these entities were born $(\check{r} \bullet r \cup I = I)$, we must be back to c and only c $(\check{r} \bullet r \cup I = I)$ or no such c shall exist $(\check{r} \bullet r \cup I = I)$. We need to take the disjunction with I since some entities were not born anywhere, for example $e(\check{r} \bullet r)$ e is false when r is "born in" and e is "Mount Everest."

2046 Other common properties of binary relations can be defined this way. One particular property of interest is the restriction of the domain and co-2049 domain of relations. A lot of relations can only apply to a specific type of 2050 entity, such as locations or people. To express these properties, we use the 2051 notation $\mathbf{1}_X \subseteq \mathbf{1}$ with $X \subseteq \mathcal{E}$ to refer to the complete relation restricted 2052 to entities in X: $\mathbf{1}_X = \{(x_1, x_2) \mid x_1, x_2 \in X\}$. This allows us to define

The concept of relation algebra was theorized as a structure for logical systems. Developed by several famous mathematicians such as Augustus De Morgan, Charles Peirce and Alfred Tarski, it can be used to express ZFC set theory. Here we only use relation algebra as a formal framework to express properties of binary relations.

Note that • composes relations in the opposite order of the function composition \circ . Indeed while $f \circ g$ means that g is applied first, then f is applied, " $mother \bullet born in$ " means that 'mother" is first applied to the entity, then "born in" is applied to the result. 1.4 Knowledge Base 41

2053 left-restriction (restriction of the domain) and right-restriction (restriction of the co-domain). Relevant properties are given in Table 1.1. 2054

Some relation properties recurring in the literature are the cardinal-2056 ity constraints. They can be defined as combinations of the injective and functional properties:

2055

2057 2058

2059

2060 2061

2062

2063

2064

2065 2066

2067

2068 2069

2070

2071

20722073

2074

2075 2076

2077

2078

2079

2080

2083 2084

2085

2086 2087

2088 2089

2090

2091

2092

2093

2094

2095

2096

2098

2099

2100

2101

2102

2103

2104

2105

2106

Many-to-Many $(N \to N)$ the relation is neither injective nor functional. Examples: "author of," "language spoken," "sibling of."

Many-to-One $(N \to 1)$ the relation is functional but it is not injective. Examples: "place of birth," "country."

One-to-Many $(1 \to N)$ the relation is injective but it is not functional. Examples: "contains administrative territorial entity," "has part."

One-to-One $(1 \to 1)$ the relation is both injective and functional. Examples: "capital," "largest city," "highest point."

When a relation r is one-to-many, its converse \check{r} is many-to-one. The usual way to design relations in knowledge bases is to use many-to-one relations, making one-to-many relations quite rare in practice. Since most systems handle relations in a symmetric fashion, this has little to no effect.

Most of the examples given above are not strictly true. A person can be both registered as being born in Paris and in France. Some countries do not designate a single capital or share their highest point with a neighbor. However, defining these properties is helpful to evaluate the abilities of models to capture these kinds of relations. To handle such cases, these properties can be seen in a probabilistic wav.²⁶

We use the notations from relation algebra to formalize assumptions made on the structure of knowledge bases. For example several models assume that $\forall r_1, r_2 \in \mathcal{R} : r_1 \cap r_2 = \mathbf{0}$, that is all pairs of entities are linked by at most one relation. A list of common assumptions is provided in Appendix B, it should prove useful from the Chapter 2 onwards. For readers unfamiliar with relation algebra notations, we provide detailed explanation of complex formulae in the margins throughout this thesis.

Distributed Representation through Knowledge 1.4.2 Base Completion

One problem with knowledge bases is that they are usually incomplete. However, given some information about an entity, it is usually possible to infer additional facts about this entity. This is called knowledge base completion. Sometimes this inference is deterministic. For example, if two entities have the same two parents, we can infer that they are siblings. Quite often, this reasoning is probabilistic. For example, the head of state of a country usually lives in this country's capital; this probability can be further increased by facts indicating that previous heads of state died in the capital, etc.

The task of knowledge base completion is essential for our work because of two reasons. First of all, it is the standard approach to obtain a distributed representation of knowledge base objects. Second, the models used to tackle this task are often reused as part of relation extraction systems; this is the case of all approaches presented in this section.

We define two sub-tasks of knowledge base completion: relation prediction and entity prediction.²⁷ In the relation prediction task, the goal is to

Property	Condition
Injective Functional	$r ullet ec{r} ullet I = I$ $ec{r} ullet r ullet I = I$
Symmetric Transitive	$r = \breve{r}$ $r \bullet r \cup r = r$
Left-restriction	$r \bullet \check{r} \cup 1_X = 1_X$
Right-restriction	$\check{r} \bullet r \cup 1_X = 1_X$

Table 1.1: Some fundamental relation properties expressed as conditions in relation algebra.

²⁶ Given empirical data, the propensity of a relation to be many-to-one can be measured with a conditional entropy $H(e_2 \mid e_1, r)$. An entropy close to zero means the relation tends to be many-to-one.

 $^{^{\}rm 27}$ In the literature, both of these tasks can be called "link prediction" and "knowledge graph completion."

2115

2116

2117

2118

2121

2122

2123

2124

2125

2126

2127

2128 2129

2130 2131

2132

2133

2134

2135

2136 2137

2140

2141

2142 2143

2144

2145

2146

2147

2148

2149

2150 2151

2153

2154

2155

2156

2157 2158

2159 2160

2107 predict the relation between two entities $(e_1 ? e_2)$, while entity prediction 2108 focuses on predicting a missing entity in a triplet $(e_1 \ r ? \text{ or } ? \ r \ e_2)$. His-2109 torically, this is performed using symbolic approaches. For example, this 2110 task can be tackled using an inference engine relying on a human expert 2111 inputting logical rules such as:

2112 e_1 parent of $e_2 \wedge e_1$ parent of $e_3 \wedge e_2 \neq e_3 \iff e_2$ sibling of e_3 , 2113

or using the relation algebra notation introduced in Section 1.4.1:

$$parent of \bullet parent of \cap \bar{I} = sibling of.$$

However, listing all possible logical implications is not feasible. As with NLP, to tackle this problem, another approach is to leverage distributed representations. Some good early results were obtained by RESCAL, which we present in Section 1.4.2.2. But the problem started to gather a lot of interest in the deep learning community with TransE (Section 1.4.2.3) which encodes relations as translation in the semantic space. This was followed by several other approaches that encoded relations as other kinds of geometric transformations. All the models presented in this section assume that the entities are embedded in a latent semantic space \mathbb{R}^d with a matrix $U \in \mathbb{R}^{\mathcal{E} \times d}$ where d is an hyperparameter.

Selectional Preferences I.4.2.I

Selectional preferences is a simple formalism that purposes to encode each relation with two linear maps assessing the predisposition of an entity to appear as the head or tail of a relation in a true fact. This can be done using an energy formalism, where the energy of a fact is defined as:

$$\psi_{\text{SP}}(e_1, r, e_2) = \boldsymbol{u}_{e_1}^{\mathsf{T}} \boldsymbol{a}_r + \boldsymbol{u}_{e_2}^{\mathsf{T}} \boldsymbol{b}_r \tag{1.12}$$

with $A, B \in \mathbb{R}^{\mathcal{R} \times d}$ two matrices encoding the preferences of each relation 2138 for certain entities. This energy function can then be used to define the probability that a fact holds using a softmax:

$$P(e_1, r, e_2) \propto \exp \psi_{\text{SP}}(e_1, r, e_2),$$
 (1.13)

this is sufficient for entity and relation predictions as we can usually compute the partition function over the set of all entities or relations. If this is not feasible, a technique such as NCE (Section 1.2.1.2) or negative sampling (Section 1.2.1.3) can be used to approximate Equation 1.13. Still, selectional preferences do not encode the interaction of the head and tail entities. As such it is quite weak for entity prediction, thus more expressive models are needed.

2152 **1.4.2.2** RESCAL

RESCAL (Nickel et al. 2011) purposes to model relations by a bilinear form $\mathcal{E}\times\mathcal{E}\mapsto\mathbb{R}$ in the semantic space of entities. In other words, each relation $r \in \mathcal{R}$ is represented by a matrix $C_r \in \mathbb{R}^{d \times d}$ with the training algorithm seeking to enforce the following property:

$$oldsymbol{u}_{e_1}^{\mathsf{T}} oldsymbol{C}_r oldsymbol{u}_{e_2} = egin{cases} 1 & & ext{if } e_1 \ r \ e_2 \ & ext{otherwise.} \end{cases}$$

Relation prediction is quite similar to our task of interest: relation extraction. The main difference being that relation prediction is defined on knowledge bases, while relation extraction takes natural language inputs. This parallel is exploited by the model presented in Chapter 3.

 e_2 parent of e_1 means that e_1 is a parent of e_2 . Adding a composition to this, e_2 parent of \bullet parent of e_3 means that the aforementioned e_1 has a child e_3 . This child e_3 could be the same as e_2 , this is why we take the conjunction with the complement of the identity relation $\cap \bar{I}$, thus obtaining the relation sibling of.

Nickel et al., "A Three-Way Model for Collective Learning on Multi-Relational Data" ICML 2011

1.4 Knowledge Base 43

2161 This can be seen as trying to factorize the tensor of facts \boldsymbol{X} as $\boldsymbol{UCU}^\mathsf{T}$, 2162 where $\boldsymbol{X} \in \{0,1\}^{\mathcal{E} \times \mathcal{R} \times \mathcal{E}}$ with $x_{e_1 r e_2} = 1$ if e_1 r e_2 holds and $x_{e_1 r e_2} = 0$ 2163 otherwise. The parameters of the models \boldsymbol{U} and \boldsymbol{C} are trained using an al-2164 ternating least-squares approach, minimizing a regularized reconstruction 2165 loss:

$$\begin{array}{ll} 2166 \\ 2167 & \mathcal{L}_{\text{RESCAL}}(\pmb{X};\pmb{U},\pmb{C}) = \frac{1}{2} \sum_{\substack{e_1,e_2 \in \mathcal{E} \\ r \in \mathcal{R}}} (x_{e_1re_2} - \pmb{u}_{e_1}^\mathsf{T} \pmb{C}_r \pmb{u}_{e_2})^2 + \frac{1}{2} \lambda (\|\pmb{U}\|_F^2 + \sum_{r \in \mathcal{R}} \|\pmb{X}_r\|_F^2) \\ \end{array}$$

Using bilinear forms allows RESCAL to capture entities interactions for each relation in a simple manner. However, the number of parameters to estimate grows quadratically with respect to the dimension of the semantic space d. This can be prohibitive as a large d is needed to ensure accurate modeling of the entities.

1.4.2.3 TransE

 $\begin{array}{c} 2175 \\ 2176 \end{array}$

 $\begin{array}{c} 2177 \\ 2178 \end{array}$

 $\begin{array}{c} 2185 \\ 2186 \end{array}$

 $\begin{array}{c} 2187 \\ 2188 \end{array}$

 $2199 \\ 2200$

 $2201 \\ 2202 \\ 2203$

 $\begin{array}{c} 2204 \\ 2205 \end{array}$

 $\begin{array}{c} 2207 \\ 2208 \end{array}$

To find a balance between the number of parameters and the expressiveness of the model, geometric approaches were developed starting with TransE (Bordes et al. 2013). TransE proposes to leverage the regularity exhibited by Figure 1.1 to embed both entities and relations in the same vector space. Formally, its assumption is that relations can be represented as translations between entities' embeddings. In addition to representing each entity e by an embedding $\mathbf{u}_e \in \mathbb{R}^d$, each relation r is also embedded as a translation in the same space as $\mathbf{v}_r \in \mathbb{R}^d$. The idea being that if e_1 r e_2 holds then $\mathbf{u}_{e_1} + \mathbf{v}_r \approx \mathbf{u}_{e_2}$. The authors argue that translations can represent hierarchical data by drawing a parallel with the embedding of a tree in an Euclidean plane—that is the usual representation of a tree as drawn on paper. As long as the distance between two levels in the tree is large enough, the children of a node are close together; this not only allows for the representation of one-to-many relations "child" but also for the many-to-many, symmetric and transitive relation "sibling" as the null translation.

In order to enforce the translation property, a margin-based loss is used to train an energy-based model. The energy of true triplets drawn from the knowledge base is minimized, while negative triplets are sampled and have their energy maximized up to a certain margin. Given a positive triplet (e_1, r, e_2) and a negative triplet (e_1', r, e_2') , the TransE loss can be expressed as:

$$\mathcal{L}_{\text{\tiny TE}}(e_1,r,e_2,e_1',e_2') = \max\left(0,\gamma + \varDelta(\boldsymbol{u}_{e_1} + \boldsymbol{v}_r,\boldsymbol{u}_{e_2}) - \varDelta(\boldsymbol{u}_{e_1'} + \boldsymbol{v}_r,\boldsymbol{u}_{e_2'})\right), \tag{1.15}$$

where Δ is a distance function such as the squared Euclidean distance $\Delta(\boldsymbol{u}_{e_1}+\boldsymbol{v}_r,\boldsymbol{u}_{e_2})=\|\boldsymbol{u}_{e_1}+\boldsymbol{v}_r-\boldsymbol{u}_{e_2}\|_2^2$. The negative triplets (e_1',r,e_2') are sampled by replacing one of the two entities of (e_1,r,e_2) by a random one which is sampled uniformly over all possible entities:

$$\begin{split} N(e_1,e_2) = & \begin{cases} (e_1,e') & \text{with probability } 50\% \\ (e',e_2) & \text{with probability } 50\% \end{cases} \\ & \text{with } e' \sim \mathcal{U}(\mathcal{E}). \end{split}$$

Since d is a distance, when the loss \mathcal{L}_{TE} is perfectly minimized, the positive part $+\Delta(\boldsymbol{u}_{e_1}+\boldsymbol{v}_r,\boldsymbol{u}_{e_2})$ is 0. This means that the negative part

Bordes et al., "Translating Embeddings for Modeling Multi-relational Data" NeurIPS 2013

2222

2223

2224

2225

2226

2227

2228

2229

2230

2231

2232

2233

2234

2237 2238

2239

2241

2242

2247

2248

2253 2254

2255

2256

2257

2258

2259

2260

2261

2262

2264

2268

2215 $-\Delta(u_{e'_1}+v_r,u_{e'_2})$ contributes to the loss only when it is smaller than the 2216 margin γ . Since this criterion depends on the distance between entities, 2217 it can easily be optimized by increasing the entity embeddings norms. To 2218 avoid this degenerate solution, the entity embeddings are renormalized 2219 at each training step. The training loop and initialization procedure are 2220 detailed in Algorithm 1.2. Parameters U and V are optimized by stochastic gradient descent with early-stopping based on validation performance.

Evaluation The quality of the embeddings can be evaluated by measuring the accuracy of entity prediction based on them. Given a true triplet $(e_1,r,e_2)\in\mathcal{D}_{\text{\tiny KB}},$ the energy $\Delta(\pmb{u}_{e'}+\pmb{v}_r,\pmb{u}_{e_2})$ is computed for all possible entities $e' \in \mathcal{E}$. The entity minimizing the energy is predicted as completing the triplet. The same procedure is then applied on e_2 . The correct entity minimizes the energy quite rarely, therefore in order to have a more informative score Bordes et al. (2013) reports the mean rank of the correct entity among all the entities ranked by the energy of their associated triplets. For reference, on WordNet, the mean rank of the correct entity is 263 among 40 943 entities.

When expanding the expression $\Delta(\pmb{u}_{e_1} + \pmb{v}_r, \pmb{u}_{e_2})$ where d is the Eu-2235 clidean distance, the main term ends up being $\boldsymbol{u}_{e_1}^\mathsf{T}\boldsymbol{u}_{e_2} + \boldsymbol{v}_r^\mathsf{T}(\boldsymbol{u}_{e_2} - \boldsymbol{u}_{e_1})$. As such, TransE captures all 2-way interactions between e_1 , r and e_2 . However, this means that 3-way interactions are not captured, this is however standard in information extraction. Furthermore, TransE is unable to model several symmetric relations (when $r = \check{r}$). To solve these problems, other geometric transformations were proposed to improve TransE expressiveness, such as first projecting entities on a hyperplane (TransH, Z. Wang et al. 2014) or having the entities and relations live in different 2243 spaces (TransR, Y. Lin et al. 2015). Finally, all the methods mentioned in this section are not only useful for entity and relation predictions, but 2245 also as methods to obtain distributed representations of knowledge bases 2246 entities and relations. The matrices U and V learned by TransE can subsequently be used for other tasks involving knowledge bases, in the same way that transfer learning is used to obtain distributed representations of text using language models (Section 1.3.4.3).

Conclusion 1.5

As exposed in Section 1.1, we are in the middle of a transition away from symbolic representations towards distributed ones. We inscribe this thesis within this transition. We deal with two kinds of symbolic representations of meaning: unstructured language and structured knowledge bases. In this chapter, we presented methods to extract distributed representations for both of these systems. While in the following chapters, we will deal with the link between language and knowledge bases.

Following word2vec (Section 1.2.1), feature extraction for textual inputs is now mostly done through word embeddings. In order to obtain a 2263 representation of a sentence, the models on top of these word embeddings progressively evolved from CNN (Section 1.3.1) and RNN (Section 1.3.2) to-2265wards transformers and contextualized word embeddings (Section 1.3.4). 2266 As we will see in the next chapter, this trend was exactly followed by relation extraction models.

```
algorithm TransE
         Inputs: \mathcal{D}_{\mbox{\tiny KB}} knowledge base
                                \gamma margin
                               d embedding dimension
                               b batch size
         Outputs: U entity embeddings
                                     \boldsymbol{V} relation embeddings
        \triangleright Initialization
        oldsymbol{U} \leftarrow \mathcal{U}_{|\mathcal{E}| \times d} \left( - rac{6}{\sqrt{d}}, rac{6}{\sqrt{d}} 
ight)
        V \leftarrow \mathcal{U}_{|\mathcal{R}| \times d} \left( -\frac{6}{\sqrt{d}}, \frac{6}{\sqrt{d}} \right)
         orall r \in \mathcal{R}: oldsymbol{v}_r \leftarrow oldsymbol{v}_r / \|oldsymbol{v}_r\|_2
         > Training
         loop
                   rac{1}{orall e} \in \mathcal{E} : oldsymbol{u}_e \leftarrow oldsymbol{u}_e / \|oldsymbol{u}_e\|_2
                   B \leftarrow \emptyset
                  for i=1,\ldots,b do
                           \text{Sample } (e_1, r, e_2) \sim \mathcal{U}(\mathcal{D}_{\text{\tiny KB}})
                           Sample (e'_1, e'_2) \sim N(e_1, e_2)

B \leftarrow B \cup \{(e_1, r, e_2, e'_1, e'_2)\}
                  \begin{array}{c} \textbf{U} \text{pdate } \boldsymbol{U} \text{ and } \boldsymbol{V} \text{w.r.t.} \\ \nabla \sum \mathcal{L}_{\text{\tiny TE}}(e_1, r, e_2, e_1', e_2') \end{array}
         \bigcup_{\substack{(\overline{e_1},r,e_2,e'_1,e'_2) \in B \\ \mathbf{output} \ \boldsymbol{U},\boldsymbol{V}}}^{(\overline{e_1},r,e_2,e'_1,e'_2) \in B}
```

Algorithm 1.2: The TransE training algorithm. The relations are initialized randomly on the sphere but are free to drift away afterward, while entities are renormalized at each iteration. The loop updates parameters \boldsymbol{U} and \boldsymbol{V} using gradient descent and is stopped based on validation score. The gradient of $\mathcal{L}_{\text{\tiny TE}}$ is computed from Equation 1.15.

1.5 Conclusion

We then introduce the structured knowledge representation we handle throughout this thesis, knowledge bases. In particular, Section 1.4.1 gives a formal notation for handling relations which we use to write modeling hypotheses in subsequent chapters. Finally, Section 1.4.2 presents common models making use of distributed representations of knowledge bases for the task of knowledge base completion. This task is not only the usual evaluation framework for distributed knowledge base representations but is also of special interest for Chapter 3, where we leverage the similarity between the knowledge base completion and the relation extraction tasks.

The progression of models presented in this chapter also reflects a progression of the scale of problems. We started by exploring the representation of words, one of the smallest semantic units, then moved on to sentences, then to knowledge bases, which purpose to represent whole pans of human knowledge. Another underlying thread to this chapter is the notion of relationship. While the idea is quite pervasive in Section 1.4, it is also present in Section 1.2 through the not-so-randomly chosen example of Figure 1.1.²⁸ Even in Section 1.3, representations of sentences are obtained by modeling the relationship of words with each other. For example, in a transformer, the attention weights capture the relationship between two words: the query and one element of the memory.

In the next chapter, we make the link between the two symbolic representations of meaning we studied: language and knowledge bases. More specifically, we present relation extraction models. State-of-the-art models build heavily on the distributed representations methods introduced in this chapter and are the main focus of this thesis.

 28 This figure presented the word embeddings of some countries and their capitals. The relationship between the words seems to bear the same regularity as the relationship between the underlying entities. This regularity being representative of the capital of relationship.

 $\begin{array}{c} 2325 \\ 2326 \end{array}$

 $2344 \\ 2345$

 $\begin{array}{c} 2350 \\ 2351 \end{array}$

 $\begin{array}{c} 2364 \\ 2365 \end{array}$

 $\begin{array}{c} 2373 \\ 2374 \end{array}$

Chapter 2

 $2421 \\ 2422$

 $2428 \\ 2429$

Relation Extraction

The rapid increase in the amount of published information brings forward the problem of how to handle large amounts of data. To this goal, information extraction aims at discovering the underlying semantic structure of texts. As such, it is considered to be a part of natural language understanding. It is the link from unstructured text to structured data. Following Section 1.4, we will use knowledge bases as a formalization of structured data. However, to encompass the notion of information more appropriately, the concept of knowledge base needs to be taken in a broad sense. The strict definition of knowledge underlying most knowledge bases only includes general facts and does not encompass things such as "Seneca is contemptuous even of the best garum." However, this sentence conveys a piece of information that needs to be considered by information extraction systems. As such, we will consider text-specific facts such as "Seneca dislikes garum" to be facts belonging in a knowledge base.

In this thesis, we focus on relation extraction, a subtask of information extraction. Precursors of relation extraction were the template filling tasks. In these tasks, objects corresponding to a given class—usually a specific kind of event—must be extracted from a text, and a template must be filled with information about this object. This was pioneered by Sager (1972) but started gathering interest with the message understanding conferences (MUC) supported by DARPA.²⁹ The template filling task was formalized and evaluated in a systematic way starting with MUC-2³⁰ in 1989. But it was not until 1997 that MUC-7 formalized the modern relation extraction task. The MUCs were succeeded by the automatic content extraction (ACE) program convened by the NIST³¹ starting in 1999.

The main information extraction task is known as *knowledge base population* and consists in generating knowledge base facts from a set of documents. This task can be broken down into several steps, as illustrated by Figure 2.1:

Entity chunking seeks to locate entities in text. A similar task is named entity recognition (NER) which not only locates the entities but also assigns them with a type such as "organization," "person," "location," etc. The relation extraction datasets we consider in subsequent chapters do not include this entity-type information. However, NER was more prevalent in relation extraction works during the 2000s decade.

Entity linking assigns a knowledge base entity identifier to a tagged

- When two objects, qualities, classes, or attributes, viewed together by the mind, are seen under some connexion, that connexion is called a relation.
 - Augustus De Morgan, "On the Syllogism, No. III, and on Logic in general" (1864, p. 203)
- 66 Hard constraints are the midwife to good design.
 - Maciej Cegłowski, Web Design: The First 100 Years (2014)

In contrast to relation extraction, when filling a template about an entity, the template has a fixed number of fields to be filled, in the language of Section 1.4.1, this means that all relations are left-total: $r \bullet \check{r} = r \bullet \check{r} \cup I$. Sager, "Syntactic Formatting of Science Information" AFIPS 1972

- ²⁹ The Defense Advanced Research Projects Agency, a research agency of the USA Department of Defense.
- ³⁰ At the time, the conference was known as MUCK-II.
- ³¹ The National Institute of Standards and Technology, an agency of the USA Department of Commerce.

entity in a sentence. This disambiguates "Paris, France" Q90, from "Paris, son of Priam, king of Troy" Q167646 and "Paris, genus of the true lover's knot plant" Q162121. Following the above discussion on our broad sense of knowledge, an entity may not necessarily appear in an existing knowledge base, in which case the entity identifier can be taken to be the entity's surface form.

Relation extraction assigns a knowledge base relation identifier to an ordered pair of tagged entities in a sentence. Paris is not only the capital of France, it is also located in France. However, the sentence of Figure 2.1 does not convey the idea of location but the one of capital, thus predicting "located in country" P17 would be incorrect there.

Whereas Chapter 1 introduces the main tools used in relation extraction systems, the present chapter focuses on the relation extraction task itself. We formally define relation extraction in Section 2.1 and introduce its main variants encountered in the literature. A fundamental problem of relation extraction models is how to obtain supervision. Hand labeling a dataset is tedious and error-prone, so several alternative supervision techniques have been considered over the years; this is the focus of Section 2.2. We then introduce noteworthy supervised approaches—including weakly and semi-supervised ones—in Sections 2.3 and 2.4. As we will see in Section 2.1, the task can be tackled at the sentence level or at a higher level. Section 2.3 introduces sentence-level models, while Section 2.4 introduces higher-level models. Lastly, we delve into the main subject of this thesis, unsupervised relation extraction, in Section 2.5. Each of these sections is generally ordered following historical development, with older methods appearing first and current state-of-the-art appearing last.

2.1 Task Definitions

2464

The relation extraction task was shaped by several datasets with different goals. The first MUCs focused on detecting naval sightings and engagement in military messages. Subsequent conferences moved towards the extraction of business-related relations in news reports. Nowadays, general encyclopedic knowledge is usually extracted from either news reports or encyclopedia pages. Another common goal is to extract drugs, chemical and symptoms interactions in biomedical texts (Lee et al. 2019). For further details, Appendix C contains a list of datasets with information about the source of the text and the nature of the relations to be extracted. Depending on the end-goal for which relation extraction is used, different definitions of the task might be more fitting. We now formally define the relation extraction task and explore its popular variants.

In relation extraction, we assume that information can be represented as a knowledge base $\mathcal{D}_{\text{KB}} \subseteq \mathcal{E}^2 \times \mathcal{R}$ as defined in Section 1.4. In addition to the set of entities \mathcal{E} and the set of relations \mathcal{R} , we need to define the source of information from which to extract relations. The information source can come in several different forms, but we use a single basic definition on sentences which we can refine later on. We assume entity chunking was performed on our input data. We only deal with binary relations³² since they are the ones commonly encoded in knowledge bases. We can therefore

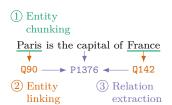


Figure 2.1: The three standard tasks for knowledge base population. First, entity chunking locates the entities in the sentence, here "Paris" and "France." Second, entity linking map each entity to a knowledge base identifier, here Q90 and Q142. Third, relation extraction find the relation linking the two entities, here P1376 (capital of).

For ease of notation, we changed the placement of entities in the tuple corresponding to a fact from the one used in Section 1.4. This will allow us to refer to the entity pair as $e \in \mathcal{E}^2$.

³² As described in Section 1.4.1, this means that only relations between two entities are considered. Moreover, higher-arity relations can be decomposed into sets of binary ones.

2.1 Task Definitions 49

2485 define S as a set of sentences with two tagged and ordered entities:

2486

2487

2492

2493

2494

2495

2496

2497

2499

2500

2501

2502

2503

2504

2505

2506

2507

2508

2509

2510 2511

2512

2513

2514

2515

2516 2517

2518

2519 2520

2521

2522

2523

2524

2525

2526

2527

2528

2530

2531 2532

2533 2534

2535

2536

2538

 $\mathcal{S} = \{\text{``}\underline{\text{Jan Kasl}}_{e_1} \text{ became mayor of } \underline{\text{Prague}}_{e_2}.\text{''},$ "Vincent Callebaut_{e2} was born in 1977 in $\underline{\text{Belgium}}_{e_1}$.",

In this example, two sentences are given; in each sentence, the relation we seek is the one between the two entities marked by underlines. The entities need to be ordered since most relations are asymmetric $(r \neq \tilde{r})$. In practice, this means that one entity is tagged as e_1 and the other as e_2 . The standard setting is to work on sentences; this can of course be generalized to larger chunks of text if needed.

The tagged entities inside the sentences of \mathcal{S} are not the same as entities 2498 in knowledge bases. They are merely surface forms. These surface forms are not sensu stricto elements of \mathcal{E} . Indeed, the same entity can have several different surface forms, and the same surface form can be linked to several different entities depending on context. To map these tagged surface forms to \mathcal{E} , entity linking is usually performed on the corpus. In practice, this means that we consider samples from $\mathcal{S} \times \mathcal{E} \times \mathcal{E}$. Finally, since the two tagged entities are ordered, we simply assume that the first entity in the tuple corresponds to the entity tagged e_1 in the sentence, while the second entity refers to e_2 .³³ If entity linking is not performed on the dataset, we can simply assume that the surface forms are actually entities, in this case, and in this case alone, \mathcal{E} is a set of surface forms. This is somewhat uncommon, the standard practice being to have linked

Also, note that this setup is still valid for sentences with three or more entities, as we can consider all possible entity pairs:

 $\mathcal{S} = \{\text{``Alonzo Church}_{e_1} \text{ was born on June 14, 1903, in Washington,} \}$ $\underline{D.C.}_{e_2}$, where his father, Samuel Robbins Church, was the judge of the Municipal Court for the District of Columbia.", "Alonzo Church $_{e_2}$ was born on June 14, 1903, in Washington, D.C., where his father, Samuel Robbins Church_{e.}, was the judge of the Municipal Court for the District of Columbia.", ... }.

In this example, we give two elements from \mathcal{S} , these elements are different since their markings $\underline{}_e$ differ. We often use the word sentence without qualifications to refer to elements from \mathcal{S} . Still, even though the two sentences above are the same in the familiar sense of the term, they are different in our definition.

Now, given a sentence with two tagged, ordered, and linked entities, we can state the goal of relation extraction as finding the semantic relation linking the two entities as conveyed by the sentence. Since the set of possible relations is designated by \mathcal{R} , we can sum up the relation extraction task as finding a mapping taking the form:

$$f_{\text{sentential}} \colon \mathcal{S} \times \mathcal{E}^2 \to \mathcal{R}$$
 (2.1)

When we have access to a supervised dataset, all the information (head entity, relation, tail entity, conveying sentence) is provided. Table 2.1 gives some supervised samples examples. We denote a dataset of sentences with tagged, ordered, and linked entities as $\mathcal{D} \subseteq \mathcal{S} \times \mathcal{E}^2$ and a supervised dataset Relation extraction can also be performed on semi-structured documents. such as a Wikipedia page with its infobox or an HTML page that might contain lists and tables. This is the case of DIPRE presented in Section 2.3.2. As long as the semi-structured data can be represented as a token list, and standard text models can still be applied.

³³ Note that e_2 can appears before e_1 in the sentence.

2539	Head	Relation	Tail	Sentence
2540 2541 2542 2543	Q210175 мі5	P159 headquarters location	Q198519 Thames House	The exterior and interior of Freemasons' Hall continued to be a stand-in for $\frac{\text{Thames House}_{e_2}}{\text{MI5}_{e_1}}.$
2544 2545 2546 2547	Q210175 MI5	P101 field of work	Q501700 counter- intelligence	Golitsyn's claims about Wilson were believed in particular by the senior $\frac{\text{MI5}_{e_1}}{\text{Wright. Wright, Peter (1987)}}$
2548 2549 2550	Q158363 SMERSH	P101 field of work	Q501700 counter- intelligence	In its $\underline{\text{counter-espionage}_{e_2}}$ and $\underline{\text{counter-intelligence roles}}, \underline{\underline{\text{SMERSH}}_{e_1}}$ appears to have been extremely successful throughout World War II.
2551 2552 2553	Q198519 Thames House	P466 occupant	Q210175 мі5	The Freemasons' Hall in London served as the filming location for Thames $\underline{\text{House}}_{e_1}$, the headquarters $\underline{\text{for}}\underline{\text{MI5}}_{e_2}.$
2554				

Table 2.1: Samples from the FewRel dataset. The surface forms in the head, relation and tail columns are only given for ease of reading and are usually not provided.

2557 as $\mathcal{D}_{\mathcal{R}}\subseteq\mathcal{D}\times\mathcal{R}$. Given an entity pair $\boldsymbol{e}=(e_1,e_2),$ a sample in which these entities appear (s,e_1,e_2) is called a $\mathit{mention}.$ A sample which convey a fact $e_1 r e_2$ is called an *instance* of r.

2555 2556

2558

2559

2560

2561

2562

2563

2565

2569

2570

2571

2572

2573

2574

2575

2576

2577

2578

2579

2580

2581

2582

2583

2584

2585

2586

2587

2588

2589

2590

The relation extraction task as stated by Equation 2.1 is called sentential extraction. It is the traditional relation extraction setup, the sentences are considered one by one, and a relation is predicted for each sentence separately. However, information can be leveraged from the regularities of the dataset itself. Indeed, some facts can be repeated in multiple sentences, in which case a model could enforce some kind of consistency on its pre-2566 dictions. Even beyond a simple consistency of the relations predicted, in the same fashion that a word can be defined by its context, so can an entity. This kind of regularities can be exploited by modeling a dependency between samples even when conditioned on the model parameters. While tackling relation extraction at the sentence level might be sufficient for some datasets, others might benefit from larger context, especially when the end goal is to build a knowledge base containing general facts. This gives rise to the aggregate extraction setting, in which a set of tagged sentences is directly mapped to a set of facts without a direct correspondence between individual sentences and individual facts.

$$f_{\text{aggregate}} \colon 2^{\mathcal{S} \times \mathcal{E}^2} \to 2^{\mathcal{E}^2 \times \mathcal{R}}$$
 (2.2)

Quite often in this case, the problem is tackled at the level of entity pairs, meaning that instead of making a prediction from a sample in $\mathcal{S} \times \mathcal{E}^2$, the prediction is made from $2^{\mathcal{S}} \times \mathcal{E}^2$. This setup is required for multi-instance approaches presented in Section 2.4.2. Aggregate extraction may impose relatively more transductive approach³⁴ since predictions rely directly on previously observed samples. Usually, aggregate models still extract some form of prediction at the sentence level, even if they do not need to. Therefore, the key point of aggregate approaches is the explicit handling of dataset-level information. Some models may heavily depend on this global information, to the point that they cannot be trained without some form of repetition in the dataset. The sentential-aggregate distinction constitutes a spectrum. While all unsupervised methods exhibit some aggregate traits, they do not necessarily exploit as much structural information as they could; this is the key point of Chapter 4.

Mentions as defined here can be called "entity mentions," while instances may be referred to as "relation mentions."

The left-hand side of Equation 2.2 is a subset of $\mathcal{S} \times \mathcal{E}^2$, that is \mathcal{D} or a subset thereof. On the right-hand side, we have a subset of $\mathcal{E}^2 \times \mathcal{R}$; we tintend to find $\mathcal{D}_{\text{\tiny KB}}$ or a subset thereof. However, each individual sample $(s, e) \in \mathcal{D}$ does not need to be mapped to an individual fact $(\boldsymbol{e},r)\in\mathcal{D}_{\mathrm{KB}}$.

 34 Transductive approaches are contrasted to inductive approaches. In the inductive approach—such as neural networks—parameters $\boldsymbol{\theta}$ are estimated from the training set. When labeling on an unknown sample, the model makes its prediction only from parameters θ and the unlabeled sample, access to the training set is no longer necessary. This is called induction since "rules" (θ) are obtained from examples. On the other hand, 2.1 Task Definitions 51

Nature of Relations 2593 **2.I.I**

2594

2596 2597

2598

2599 2600 2601

2602

2603

2604

2608

2609

2611

2612

2613

2614

2615

2616

2617

2618

2619

2620

2621

2622

2623

2624

2625

2626

2627

2628

2629

2630

2631

2632

2633 2634

2635

2637

2638

2639

2640

2641

2642 2643

2644

The supervised relation extraction task described above is quite generic. 2595 The approaches to tackle it in practice vary quite a lot depending on the specific nature of the facts we seek to extract and the corpus structure. In this subsection, we present some variations on the nature of \mathcal{R} commonly encountered in the literature.

Unspecified Relation: Other

The set \mathcal{R} is built using a finite set of labels. These labels do not describe the relationship between all entities in all possible sentences. Indeed some entities are deemed unrelated in some sentences. A distinction is some-2606 times made between relation extraction and relation detection, depending on whether a relation is assumed to exist between the two entities in a sentence or not. This apparent absence of relation is often called "other," since a relation between the two entities might exist but is simply not present in the relation schema considered (Hendrickx et al. 2010). In this case, we can still use the usual relation extraction setup by augmenting \mathcal{R} with the following relation:

$$other = \bigcap_{r \in \mathcal{R}} \bar{r}.$$
 (2.3)

However note that "other" is not a relation like the others, it is defined by what it is not instead of being defined by what it is. This peculiarity calls for special care on how it is handled, especially during evaluation.

Closed-domain Assumption

As stated above, the set \mathcal{R} is usually built from a finite set of labels such as parent of and part of. This is referred to as the closed-domain assumption. Another approach is to consider \mathcal{R} is not known beforehand (Banko et al. 2007). In particular open information extraction (OIE, Section 2.5.2) directly uses surface forms as relation labels. In this case, the elements of \mathcal{R} are strings of words, not defined in advance, and even potentially notfinite. We can see oie as a preliminary task to relation extraction: the set of surface forms can be mapped to a traditional closed-set of labels. When \mathcal{R} is not known beforehand, the relation extraction problem can be called open-domain relation discovery. This is the usual setup for unsupervised relation extraction described in Section 2.5.

Directionality and Ontology 2.1.1.3

2636 Most relations r are not symmetric $(r \neq \check{r})$. There are several different approaches to handle this asymmetry. In the SemEval 2010 Task 8 dataset (Section C.6), the first entity in the sentence is always tagged e_1 , and the second is always tagged e_2 . The relation set \mathcal{R} is closed under the converse operation (Hendrickx et al. 2010):

$$\forall r \in \mathcal{R} : \check{r} \in \mathcal{R}.$$

This is the most common setup. In this case, the relation labels incorporate the directionality; for example, the SemEval dataset contains both $cause-effect(e_1, e_2)$ and $cause-effect(e_2, e_1)$ depending on whether the first in the transductive approach-such as K-NN—observations on the train set are directly transferred to test samples without first generalizing to a set of

Hendrickx et al., "SemEval-2010 Task 8: Multi-Way Classification of Semantic Relations between Pairs of Nominals" SemEval 2010

We use the notation of Section 1.4.1 where \bar{r} refers to the complementary relation of the named relations r in the schema \mathcal{R} . Note that using the definition of relations as a set of entity pairs is not strictly correct here since two entities may be linked by a relation that is simply not conveyed by a specific sentence containing them. The underlying problem to this notational conundrum is the fact that other is only needed for mono-relation extraction when one and exactly one relation must be predicted for a sample; see Section 2.4.2 for an alternative. The definition given in Equation 2.3 is nonetheless fitting to the widespread distant supervision setting which we describe Section 2.2.2.

Banko et al., "Open Information Extraction from the Web" IJCAI 2007

2647 entity appearing in the sentence is the cause or the effect. This means that given a $r \in \mathcal{R}$ in the SemEval dataset, we can easily query the corresponding \check{r} . On the other hand, the relation set of the FewRel dataset 2649 (Section C.2) is not closed under the converse operation (Han et al. 2018). 2650 Furthermore, it is a mono-relation dataset without other. This means that 2651all samples $(s, e_1, e_2) \in \mathcal{D}$ convey a relation between e_1 and e_2 . Naturally, in this case, the entity tagged e_2 may appear before the one tagged e_1 . And indeed, for relations that do not have their converse in \mathcal{R} , the same sentence s with the tags reversed may not appear in the FewRel dataset since this would need to be categorized as $\check{r} \notin \mathcal{R}$.

In general, the order of e_1 and e_2 is not fixed. This is particularly true 2658 in the open-domain relation setup, when \mathcal{R} being unknown, can not be 2659 equipped with the converse operation. In this case, it is common to feed 2660 the samples in both arrangements: with the first entity tagged e_1 and the 2661 second e_2 , and the reverse: with the first entity tagged e_2 and the second 2662 e_1 . This can be seen as a basic data augmentation technique.

More generally, the relation set \mathcal{R} might possess a structure called a relation ontology. This is especially true when \mathcal{R} comes from a knowledge base such as Wikidata (Vrandečić and Krötzsch 2014). In this case, \mathcal{R} 2666 can be equipped with several operations other than the converse one. For example, Wikidata endows \mathcal{R} with a subset operation, the relation parent organization P749 is recorded as a subset of part of P361, such that e_1 parent organization $e_2 \implies e_1$ part of e_2 , or using the notation of Section 1.4.1: parent organization \cup part of = part of.

Nature of Entities **2.I.2**

2652

2653

2654

2655 2656

2657

2663

2664

2665

2669

2670 2671 2672

2673

2674

2675

2676

2677

2678

2679

2680

2681

2682

2683

2684

2685

2686

2687

2688

2689

2690

2692

2693

2694

2695

2696

2697

2698

The approach to tackle the relation extraction task also quite heavily depends on the nature of entities. In particular, an important distinction must be made on whether the unique referent assumption is postulated. This has been the case in most examples given thus far. For instance, "Alan Turing" designates a single human being, even if several people share this name; we only designate one of them with the entity Q7251 "Alan Turing." However, this is not always the case, for example, in the following sample from the SemEval 2010 Task 8 dataset:

The $\underline{\text{key}}_{e_1}$ was in a $\underline{\text{chest}}_{e_2}$. Relation: $content-container(e_1, e_2)$

In this case, the entities "key" and "chest" do not always refer to the same object. The relation holds in the small world described by this sentence, but it does not always hold for every object designated by "key". This is closely related to the fineness of entity linking. Indeed, one could link the surface form "key" above with an entity designating this specific key, but this is not always the case, as exemplified by the SemEval 2010 Task 8 dataset. This distinction is pertinent to the relation extraction task, especially in the aggregate setting. When applied to entities with a unique referent, the content-container(e_1, e_2) relation is $N \to 1$ or at least transitive. However, when the unique referent assumption is false, this relation is not $N \to 1$ anymore since several "key" entities can refer to different objects located in different containers.

The unique referent assumption is not binary; the distinction is guite fuzzy in most cases. Should the entity Q142 "France" refers both to the 2700 modern country and to the twelfth-century kingdom? What about the Han et al., "FewRel: A Large-Scale Supervised Few-Shot Relation Classification Dataset with State-of-the-Art Evaluation" EMNLP 2018

SemEval 2010 Task 8 is one of those datasets without entity linking, which is rather common when dealing with non-unique referents.

The aggregate setup is not necessarily contradictory with the unique referent assumption. Even though not all "keys" are in a "chest," this fact still gives us some information about "keys," in particular they can be in a "chest," which is not the case of all en-

2706

2707

2708

2709

2711

2715

2716 2717

2718

2719 2720

2723

2724

2725

2726

2727

2728

2730

27312732

2733

2734

2735

2736

2737

2738

2739

2740

2741

2742

2743

2744

2745

2747

2748

2749

2750

2701 West Frankish Kingdom? How should we draw the distinction? Instead of categorizing the model on whether they take the unique referent assumption for granted, we should instead look at their capacity to capture the kind of relationship between a key and a chest as conveyed by the above sample.

Finally, another variation of the definition of entities commonly encountered in relation extraction comes from coreference resolution. Some datasets resolve pronouns such that in the sentence "She, died in Marylebone," the word "she" can be considered an entity linked to Q7259 "Ada Lovelace" if the context in which the sentence appears supports this. In this case, the surface form of the entity gives little information about the nature of the entity. This can be problematic for models relying too heavily on entities' surface forms. In particular, early relation extraction models did not have access to entity identifiers; at the time, pronoun entities were avoided altogether.

More generally, all the usual properties of grammatical nouns can lead to variations of the relation extraction task. For example, many models focus on rigid designators such as "Lucius Junius Brutus" which are opposed to flaccid designators such as "founder of the Roman Republic." Both refer to the same person Q223440. However, it is possible to imagine a world where the "founder of the Roman Republic" does not refer to Q223440. On the contrary, if Q223440 exists, "Lucius Junius Brutus" ought to refer to him.

The Problem of Data Scarcity 2.2

Ideally, a labeled dataset should be available for the source language and target relation domain \mathcal{R} , but alas, this is rarely the case. In particular, the order of \mathcal{R} can range in the thousands, in which case, accurate labeling is tedious for human operators. To circumvent this problem, alternative supervision strategies have been used.

Despite the ubiquity of the terms, it is not easy to define the different forms of supervision clearly. We use the following practical definition: a dataset is supervised if among its features, one—the labels—must be predicted from the others. Furthermore, to distinguish with the selfsupervised setup, we need to impose that the labels must be somewhat hard to obtain, typically through manual annotation.³⁵ For our task at hand, a supervised dataset takes the form $\mathcal{D}_{\mathcal{R}} \subseteq \mathcal{S} \times \mathcal{E}^2 \times \mathcal{R}$, indeed we seek to predict relation labels and obtaining those is tedious and error-prone. On the other hand, an unsupervised dataset takes the form $\mathcal{D} \subset \mathcal{S} \times \mathcal{E}^2$, which is much easier to obtain: vast amounts of text are now digitized and can be processed by an entity chunker and an entity linker. An intermediate supervision setting is semi-supervision when a small subset of samples are supervised while other are left unsupervised, which can be stated as $\mathcal{D}_{\text{semi}} \subseteq \mathcal{S} \times \mathcal{E}^2 \times (\mathcal{R} \cup \{\varepsilon\}).^{36}$

Despite these different kinds of datasets on which a relation extraction model can be trained, evaluating such a model is nearly always done using a supervised dataset $\mathcal{D}_{\mathcal{R}}$. In this section, we present two other approaches to train a model without manual labeling: bootstrap and distant supervision.

Bootstrap 2746 **2.2.I**

Another method to deal with the scarcity of data is to use bootstrap. Early approaches to relation extraction often focused on a single relation and fell into this category of bootstrapped methods. The bootstrap process (Algorithm 2.1) starts with a small amount of labeled data and finds extraction rules by generalizing to a large amount of unlabeled data. As such, it is a semi-supervised approach. We now describe this algorithm by following the work that pioneered this approach.

 35 To add to the confusion, the distinction between self-supervised and unsupervised is not necessarily pertinent, e.g. Yann LeCun retired "unsupervised" from his vocabulary, replacing it with "self-supervised" (LeCun and Misra 2021). In this case, the difficulty of obtaining the labels might be the sole difference between the "unsupervised/self-supervised" and "supervised" setups.

 36 Here, we denote by ε the absence of labels for a sample since this is often reflected by an empty field.

```
algorithm BOOTSTRAP
    Inputs: \mathcal{D} unlabeled dataset
             O or R seed
    Outputs: O occurrences
                R rules
    Start with either O or R
        O \leftarrow \{x \in \mathcal{D} \mid R \text{ matches on } x\}
        R \leftarrow \text{induce rules from}
              occurrences O
   output O, R
```

Algorithm 2.1: The bootstrap algorithm. Occurrences are simply a set of samples $O \subseteq \mathcal{D}$ conveying the target relation. The algorithm can be either seeded with a set of occurrences O(Brin 1999) or a set of rules R (Hearst 1992). When starting with a set of occurrences, the algorithm must first start by extracting a set of rules, then alternate between finding occurrences and rules as listed.

Hearst (1992) propose a method to detect a single relation between 2756 noun phrases: hyponymy. They define e_1 to be an hyponym of e_2 when the sentence "An e_1 is a (kind of) e_2 ." is acceptable to an English speaker. This relation is then detected inside a corpora using lexico-syntactic patterns such as:³⁷

```
e_1 ,? including (e_2,)* (or|and)? e_3
\Rightarrow e_2 \text{ hyponym of } e_1\Rightarrow e_3 \text{ hyponym of } e_1
```

where the entities e_i are constrained to be noun phrases. This rule matches on the following sentence:

All common-law countries, including Canada and England...

- ⇒ Canada hyponym of Common-law country
- ⇒ England hyponym of Common-law country

Hearst (1992) proposes the following process: start with known facts such as hyponym(England, Country), find all places where the two entities co-occur in the corpus and write new rules from the patterns observed, which allows them to discover new facts to repeat the process with. Beside some basic lemmatization—which explains why "countries" became "country" in the example above—all noun phrases are treated as possible entities. This is sensible since the end goal of the approach is to generate new facts for the WordNet knowledge base. In Hearst (1992), writing new rules was not done automatically but performed manually.

Following equation 2.1, a sentential relation extraction system usually defines a relation r as a subset of $\mathcal{S} \times \mathcal{E} \times \mathcal{E}$, i.e. relations are conveyed jointly by sentences and entity pairs. In contrast, Hearst (1992) makes the following assumption:

Assumption $\mathcal{H}_{PULLBACK}$: It is possible to find the relation conveyed by a sample by looking at the entities alone and ignoring the sentence; and conversely by looking at the sentence alone and ignoring the entities.

$$\mathcal{D} = \mathcal{S} \times_{\mathcal{R}} \mathcal{E}^2.$$

2755

2757

2758

2759

2760

2761

2762

2763

2764

2765 2766

2767

2768

2769

2770

2771

2772

2773

2774

2777

2778

2779

2780

2781 2782

2783

2784

2785

2786

2787

2788

2789

2790

2791

2792

2793 2794

2795

2796

2797

2799

2800

2801

2802

2803 2804

2806

This implies that given a pair of entities, whatever is the sentence in which they appear, the conveyed relation is the same. On the contrary, given a sentence, the conveyed relation is always the same, whatever the entities. As such the representation of a relation is split into two parts:

a set of entity pairs $r_{\mathcal{E}} \subseteq \mathcal{E}^2$, which can be represented exactly;

a set of sentences $r_{\mathcal{S}} \subseteq \mathcal{S}$, which in Hearst (1992) was represented by a set of patterns matching only sentences in $r_{\mathcal{S}}$, such as " e_1 ,? including $(e_2,)*$ (or | and)? e_3 ."

Given a dataset $\mathcal{D}\subseteq\mathcal{S}\times\mathcal{E}^2$, it is possible to map from $r_{\mathcal{E}}$ to $r_{\mathcal{S}}$ by taking all sentences where the two entities appear and vice-versa by taking all pairs of entities appearing in the given sentences. The second process $\mathcal{R_S}\times\mathcal{D}\to\mathcal{R_E}$ is straightforward to implement exhaustively. While the first process $\mathcal{R}_{\mathcal{E}}\times\mathcal{D}\to\mathcal{R}_{\mathcal{S}}$ was performed manually by Hearst (1992).

Distant Supervision 2805 **2.2.2**

Craven and Kumlien (1999) introduced the idea of weak supervision to 2808 relation extraction as a compromise between hand labeled dataset and

 37 The syntax used here is inspired by regular expression: "()" are used for grouping, "?" indicates the previous atom is optional, "|" is used for alternatives and "*" is the Kleene star meaning zero or more repetitions.

Hearst, "Automatic Acquisition of Hyponyms from Large Text Corpora" **COLING** 1992

The assumption of Hearst (1992) is that there are two morphisms $\mathcal{S} \to \mathcal{R}$ and $\mathcal{E}^2 \to \mathcal{R}$, therefore \mathcal{D} must have a form which makes this decomposition possible: $(s, e) \in \mathcal{D}$ if and only if s and e are mapped to the same relation. In other words, \mathcal{D} completes the two relation extraction morphisms to a commutative square:



In category theory, this object is called a pullback and noted $\times_{\mathcal{R}}$. This also means that given a sample from \mathcal{D} , it is possible to find its relation without looking at its sentence or its entities since either of them is sufficient.

Craven and Kumlien, "Constructing biological knowledge bases by extracting information from text sources"

2809 unsupervised training. It was then popularized by Mintz et al. (2009) 2810 under the name distant supervision. Their idea is to use a knowledge base 2811 $\mathcal{D}_{KB} \subseteq \mathcal{E}^2 \times \mathcal{R}$ to supervise an unsupervised dataset \mathcal{D} . The underlying 2812 assumption can be stated as:

Assumption $\mathcal{H}_{\text{DISTANT}}$: A sentence conveys all the possible relations between all the entities it contains.

2816
$$\mathcal{D}_{\mathcal{R}} = \mathcal{D} \bowtie \mathcal{D}_{\text{\tiny KB}}$$

 $2837 \\ 2838$

2849 2850

2862

where \bowtie denotes the natural join operator:

$$\mathcal{D}\bowtie\mathcal{D}_{\scriptscriptstyle\mathrm{KB}}=\left\{\,(s,e_1,e_2,r)\mid (s,e_1,e_2)\in\mathcal{D}\land (e_1,e_2,r)\in\mathcal{D}_{\scriptscriptstyle\mathrm{KB}}\,\right\}.$$

In other words, each sentence $(s,e_1,e_2)\in\mathcal{D}$ is labeled by all relations r present between e_1 and e_2 in the knowledge base \mathcal{D}_{KB} . This is sometimes referred to as an unaligned dataset, since sentences are not aligned with their corresponding facts. The assumption $\mathcal{H}_{\text{DISTANT}}$ is quite obviously false, and is only used to build a supervised dataset. A classifier is then trained on this dataset. In most works, including the one of Mintz et al. (2009), the model is designed to handle the vast amount of false positive in $\mathcal{D}\bowtie\mathcal{D}_{\text{KB}}$, usually through the aggregate extraction setting (see Section 2.1).

A caveat of distantly supervised datasets is that evaluation is often complex. Mintz et al. (2009) evaluate their approach on Freebase (Section C.3) by holding-out part of the knowledge base. However, the number of false negatives forces them to manually label the facts as true or false themselves.

2.3 Supervised Sentential Extraction Models

In the supervised setup, all variables listed in Table 2.1 are given at train time. During evaluation, the relation must be predicted from the other three variables: sentence, head entity and tail entity. The predictions for each sample can then be compared to the gold standard.³⁸ We introduce the commonly used metric for evaluation on a supervised dataset in Section 2.3.1. The following sections focus on important supervised methods, including weakly-supervised and semi-supervised methods. These sections focus on sentential relation extraction methods, which realize Equation 2.1. In contrast, Section 2.4 focuses on aggregate methods, which often build upon sentential approaches.

2.3.1 Evaluation

Since supervised relation extraction is a standard multiclass classification task, it uses the usual F_1 metric, with one small tweak to handle directionality. As for training, we use samples from $\mathcal{D}_{\mathcal{R}} \subseteq \mathcal{S} \times \mathcal{E}^2 \times \mathcal{R}$ for evaluation. Let's call $x \in \mathcal{D} \subseteq \mathcal{S} \times \mathcal{E}^2$ an unlabeled sample, and $g \colon \mathcal{D} \to \mathcal{R}$ the function which associates with each sample x its gold label in the dataset (as given by $\mathcal{D}_{\mathcal{R}}$). Similarly, let's call $c \colon \mathcal{D} \to \mathcal{R}$ the function which associates with each sample x the relation predicted by the model we are evaluating. The standard F_1 score for a relation $r \in \mathcal{R}$ can be defined as:

$$\operatorname{precision}(g,c,r) = \frac{|\{\, x \in \mathcal{D} \mid c(x) = g(x) = r \,\}|}{|\{\, x \in \mathcal{D} \mid c(x) = r \,\}|} = \frac{\operatorname{true\ positive}}{\operatorname{predicted\ positive}}$$

Mintz et al., "Distant supervision for relation extraction without labeled data" ACL 2009

The use of assumptions or modeling hypotheses noted $\mathcal{H}_{\text{NAME}}$ is central to several relation extraction models, especially unsupervised ones. We strongly encourage the reader to look at the list of assumptions in Appendix B. The appendix provides counter-examples when appropriate. Furthermore, it lists the sections in which each assumption was introduced for reference

³⁸ When a distant supervision dataset is used, "gold standard" is somewhat a misnomer. In this case, the relation labels are often referred to as a "silver standard" since they are not as good as possible.

$$\begin{split} \operatorname{recall}(g,c,r) &= \frac{|\{\, x \in \mathcal{D} \mid c(x) = g(x) = r\,\}|}{|\{\, x \in \mathcal{D} \mid g(x) = r\,\}|} = \frac{\operatorname{true\ positive}}{\operatorname{labeled\ positive}} \\ F_1(g,c,r) &= \frac{2}{\operatorname{precision}(g,c,r)^{-1} \times \operatorname{recall}(g,c,r)^{-1}}. \end{split}$$

To aggregate these scores into a single number, multiple approaches are possible. First of all, micro-averaging: the true positives, predicted positive and labeled positive are averaged over all relations. In the case where all samples have one and only one label and prediction, micro-precision, micro-recall and micro- F_1 collapse into the same value, namely the accuracy. However, when computing a micro-metric on a dataset containing the other relation (Section 2.1.1.1), the samples labeled other are ignored, making the difference between micro-precision and micro-recall relevant

The second set of approaches uses macro-averaging, which means that the scores are averaged a first time for each relation before taking the average of these averages over the set of relations. This compensates for the class imbalance in the dataset since when taking the average of the averages, the score for a rare class is weighted the same as the score for a frequent class. The "directed" macro-scores are defined as usual:

$$\overrightarrow{\operatorname{precision}}(g,c) = \frac{1}{|\mathcal{R}|} \sum_{r \in \mathcal{R}} \operatorname{precision}(g,c,r)$$

$$\overrightarrow{\operatorname{recall}}(g,c) = \frac{1}{|\mathcal{R}|} \sum_{r \in \mathcal{R}} \operatorname{recall}(g,c,r)$$

$$\overrightarrow{F}_1(g,c) = \frac{1}{|\mathcal{R}|} \sum_{r \in \mathcal{R}} F_1(g,c,r).$$

However, two other variants exist. These variants try to discard the orientation of the relationship by packing together a relation r with its reverse \check{r} . This allows us to evaluate separately the ability of the model to find the correct relation and to find which entity is the subject (e_1) and which is the object (e_2) . The simplest way to achieve this is to simply ignore the

$$\overrightarrow{\operatorname{precision}}(g,c) = \frac{1}{|\mathcal{R}^{\dagger}|} \sum_{\{r,\check{r}\} \in \mathcal{R}^{\dagger}} \frac{\left|\left\{\,x \in \mathcal{D} \mid c(x), g(x) \in \{r,\check{r}\}\,\right\}\right|}{\left|\left\{\,x \in \mathcal{D} \mid c(x) \in \{r,\check{r}\}\,\right\}\right|},$$

where \mathcal{R}^{\dagger} is the set of relations paired by ignoring directionality. The set \mathcal{R}^{\dagger} is well defined, since for the datasets using this metric, \mathcal{R} is closed under the reverse operation "with the notable exception of other. However, similarly to micro-metrics, other is often ignored altogether. It only influences the final metrics through the degradation of recall on samples mispredicted as other and of precision on samples mispredicted as not other. Following the definitions above, we can similarly define recall and $\overrightarrow{F_1}$.

Finally, as a compromise between the directed \overrightarrow{F}_1 and undirected \overrightarrow{F}_1 . 2910 the half-directed metric was designed:

$$\stackrel{\longleftarrow}{\operatorname{precision}}(g,c) = \frac{1}{|\mathcal{R}^{\dagger}|} \sum_{\{r,\check{r}\} \in \mathcal{R}^{\dagger}} \frac{\left|\left\{\left.x \in \mathcal{D} \mid g(x) \in \{r,\check{r}\} \land c(x) = g(x)\right.\right\}\right|}{\left|\left\{\left.x \in \mathcal{D} \mid c(x) \in \{r,\check{r}\}\right.\right\}\right|}.$$

The key difference with the undirected metric is that while the prediction and gold must still be equal to r or \check{r} , they furthermore need to be equal

2920

2922

2923

2924 2925

2926 2927

2928

2929

2930

2931

2932

2933

2934

2935

2936

2939

2940

2941

2943

2947

2948

2950

2951

2952

2953

2954

2955 2956

2957

2958 2959

2960

2962

2963

2964

2965

2966

2967

2917 to each other. Figure 2.2 gives a visual explanation using the confusion matrix. Note that the distinction between directed and undirected metrics can also apply to micro-metrics.

In conclusion, the evaluation of supervised approaches varies along 2921 three axes:

- Whether other is considered a normal relation or is only taken into account through degraded precision and recall on the other classes.
- Whether the directionality of relations is taken into account.
- Whether class imbalance is corrected through macro-aggregation.

We now describe supervised relation extraction models, starting in this section with sentential approaches.

Regular Expressions: DIPRE 2.3.2

Dual Iterative Pattern Relation Expansion (DIPRE, Brin 1999) follows the bootstrap approaches (Section 2.2.1) and thus assumes $\mathcal{H}_{\text{pullback}}$. Compared to Hearst (1992), DIPRE proposes a simple automation for the $\mathcal{R}_{\mathcal{E}} \times \mathcal{D} \to \mathcal{R}_{\mathcal{S}}$ step—the extraction of new patterns—and applies it to the extraction of the "author of book" relation. To facilitate this automation and in contrast to Hearst (1992), it limits itself to two entities per patterns. DIPRE introduces the split-in-three-affixes technique illustrated by Figure 2.3. The entities split the text into three parts: prefix before the first entity, infix between the two entities and suffix after the second entity. This could be considered five parts with the two entities' surface forms since they are not part of any of the three affixes. This split reap-2945 peared in other works since, with the simplest methods assuming that the 2946 infix alone conveys the relation. Even in the case of DIPRE, all three affixes are considered, but the infix needed to match exactly, while the prefix and suffix could be shortened in order to make a pattern more general. All patterns are specific to an URL prefix, which made the algorithm pick up quickly on lists of books, with the algorithm also handling patterns where the author appeared before the title with a simple boolean marker.

In order to generate new patterns, DIPRE takes all occurrences with the same infix and with the title and author in the same order. To avoid pattern which are too general they use the following approximation of the specificity of a pattern:

specificity(pattern) =
$$-\log(P(\text{pattern matches}))$$

 $\approx \text{total length of the affixes}.$

When this specificity is lower than a given threshold divided by the number of known books it matched, the pattern was rejected. In the experiment, the algorithm was run on a starting set of five (author, title) facts which generated three patterns, one of which is given in Figure 2.3; these patterns produced in turn 4047 facts. As per Hearst (1992), the algorithm was then iterated once again on these new facts. The second iteration introduced bogus facts, which were removed manually. Finally, the third iteration produced a total of 15257 author of book facts. Brin (1999) manually analyzes twenty books out of these 15 257 and found that only one of them was not a book but an article, while four of them were obscure enough not to appear in the list of a major bookseller.

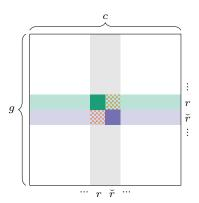


Figure 2.2: Supervised metrics defined on the confusion matrix. Directed metrics consider green and blue to be different classes, the recall for the relation r is computed by dividing the number of samples in the dark green cell by the total number of samples in the green row. Undirected metrics consider green and blue to be the same class, the recall for this class is computed by summing the four cells in the center including the two hatched ones and dividing by the sum of the two rows. Half-directed metrics also consider $\{r, \check{r}\}$ to form a single class but the recall is computed by summing the two dark cells in the center-ignoring the two hatched ones—and dividing by the sum of the

Brin, "Extracting Patterns and Relations from the World Wide Web" Webdb 1999

$$\underbrace{\text{Cli>db}}_{\text{prefix}} \underbrace{\text{TITLE}}_{\text{c/b> by}} \underbrace{\begin{array}{c} e_2 \\ \text{AUTHOR} \end{array}}_{\text{AUTHOR}} \underbrace{\left(\begin{array}{c} e_2 \\ \end{array} \right)}_{\text{Figure 1}}$$

Figure 2.3: DIPRE split-in-three-affixes method. The algorithm ran on HTML code, marks a list item, while surrounds bold text.

A limitation of the bootstrap approaches assuming $\mathcal{H}_{\text{PULLBACK}}$ is that this assumption naively entails the following:

Assumption $\mathcal{H}_{1\text{-ADJACENCY}}$: There is no more than one relation linking any two entities.

2976
$$\forall r_1, r_2 \in \mathcal{R} : r_1 \cap r_2 = \mathbf{0}$$

2987

Indeed, if a pair of entities is linked by two relations, this would implies a sentence containing these two entities also convey the two relations. By induction it follows that the two relations would actually be the same.

The approach of DIPRE was subsequently used by other systems such as Snowball (Agichtein and Gravano 2000), which uses more complex matching and pattern generation algorithms and formalizes the experimental setup. We now focus on another semi-supervised approach similar to bootstrap, which was important to the development of relation extraction methods.

As a reminder from Section 1.4.1: $\mathbf{0}$ denotes the empty relation linking no entities together. So $r_1 \cap r_2 = \mathbf{0}$ should be understood as "if we take the relation linking together all the entity pairs connected at the same time (\cap) by r_1 and r_2 , we should obtain the relation liking no entities together ($\mathbf{0}$)."

2988 2.3.3 Dependency Trees: DIRT

Discovery of Inference Rules from Text (DIRT, D. Lin and Pantel 2001) also uses the $\mathcal{H}_{\text{PULLBACK}}$ assumption but makes a single iteration of the bootstrap algorithm from a single example. Furthermore, DIRT makes the pattern building $\mathcal{R}_{\mathcal{E}} \times \mathcal{D} \to \mathcal{R}_{\mathcal{S}}$ more resilient to noise and applies the algorithm to multiple relations. Another difference is that it factorizes the definition of $\mathcal{R}_{\mathcal{S}}$ using dependency paths instead of regular expressions. Given a sentence, a dependency parser can create a tree where nodes are built from words, and the arcs between the nodes correspond to the grammatical relationship between the words. This is called a dependency tree and is exemplified by Figure 2.4. After building a dependency tree, we can take the path between two nodes in the tree, for example the path between "John" and "problem" in the tree of Figure 2.4 is:

$$\leftarrow$$
N:subj:V \leftarrow find \rightarrow V:obj:N \rightarrow solution \rightarrow N:to:N \rightarrow

Note that lemmatization is performed on the nodes. D. Lin and Pantel (2001) state their assumption as an extension of the distributional hypothesis (see section 1.1):

Distributional Hypothesis on Dependency Paths: If two dependency paths occur in similar contexts, they tend to convey similar meanings.

In the case of DIRT, context is defined as the two endpoints of the paths. For example, the context of the path given above in Figure 2.4 consists of the words "John" and "problem." As such, this can be seen as a probabilistic version of the $\mathcal{R}_{\mathcal{E}} \times \mathcal{D} \to \mathcal{R}_{\mathcal{S}}$ step. In order to ensure these paths correspond to meaningful relations, only paths between nouns are considered. For example, by counting all entities appearing at the endpoints of the path above, D. Lin and Pantel (2001) observe that the following path have similar endpoints:

$$\leftarrow$$
N:subj:V \leftarrow solve \rightarrow V:obj:N \rightarrow

Therefore, they can conclude that these two paths correspond to the same 3023 relation. The orientation of a path is not essential. If the subject of "solve" appears after its object in a sentence, we still want this path to be counted

D. Lin and Pantel, "DIRT – Discovery of Inference Rules from Text" KDD 2001

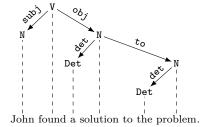


Figure 2.4: Example of dependency tree given by D. Lin and Pantel (2001) generated using the Minipar dependency parser. The nodes correspond to words in the sentence, as indicated by the dashed line. Each node is tagged by the part-of-speech (POS) of the associated word. The arrows between the

between the words. The following abbreviations are used: N is noun, V is verb, Det is determiner, subj is subject, obj is object, and det is the determiner relation.

66 While hunting in Africa, I shot an elephant in my pajamas. How he got into my pajamas, I don't know.

— Groucho Marx, Animal Crackers (1930)

The ambiguity of the prepositional phrase "in my pajamas" would be removed by a dependency tree. It can either be linked to the noun "elephant" or to the verb "shot."

3037

3038

3039

3040

3041

3042

3043

3044

3045

3046

3047 3048

3049 3050 3051

3052 3053

3054

3055

3056

3057

3058

3059

3060

3061

3062

3063

3064 3065 3066

3067

3068

3069

3070

3071

3072

3073

3074

3075

3025 the same as the one above. As introduced in Section 2.1.1.3, this is a common problem in relation extraction. To solve this in a relatively straightforward manner, we simply assume all paths come in the two possible 3027 orientations, so for each sentence, the extracted path and its reverse are 3028 added to the dataset. We use a mutual information-based measure to eval-3029 uate how similar two set of endpoints are. Since counting all possible pairs would be too memory intensive—the squared size of the vocabulary $|V|^2$ is usually in the order of the billion or more—we measure the similarity 3032 of the first and second endpoint separately. To measure the preference of 3033 the dependency path π to have the word $w \in V$ appears at the endpoint 3035 $\ell \in \{\leftarrow, \rightarrow\}$, the following conditional pointwise mutual information is 3036

$$\begin{split} \operatorname{pmi}(\pi, w \mid \ell) &= \log \frac{P(\pi, w \mid \ell)}{P(\pi \mid \ell) P(w \mid \ell)} \\ &= \log \frac{P(\pi, \ell, w) P(\ell)}{P(\pi, \ell) P(\ell, w)}. \end{split}$$

This quantity can be computed empirically using a hash table counting how many time the triplet (π, ℓ, w) appeared in the dataset. We can then compute the similarity between two paths given an endpoint ℓ then take the geometric average for the two possible value of ℓ to obtain an unconditioned similarity between paths:

$$\begin{split} \sin(\pi_1, \pi_2, \ell) &= \frac{\sum_{w \in C(\pi_1, \ell) \cap C(\pi_2, \ell)} \big(\operatorname{pmi}(\pi_1, w \mid \ell) + \operatorname{pmi}(\pi_2, w \mid \ell) \big)}{\sum_{w \in C(\pi_1, \ell)} \operatorname{pmi}(\pi_1, w \mid \ell) + \sum_{w \in C(\pi_2, \ell)} \operatorname{pmi}(\pi_2, w \mid \ell)} \\ & \sin(\pi_1, \pi_2) = \sqrt{\sin(\pi_1, \pi_2, \leftarrow) \times \sin(\pi_1, \pi_2, \rightarrow)}, \end{split}$$

where $C(\pi, \ell)$ designates the context, that is the set of words appearing at the endpoint ℓ of the path π .

Using this similarity function, D. Lin and Pantel (2001) can find sets of paths corresponding to particular relations by looking at frequent paths above a fixed similarity threshold. They evaluate their method manually on a question answering dataset. For each question, they extract the corresponding path and then look at the 40 most similar paths in their dataset and manually tag whether these paths would answer the original question. The accuracy of DIRT ranges from 92.5% for the relation "manufactures" to 0% for the relation "monetary value of" for which no similar paths were found.

Hand-designed Feature Extractors

The first supervised systems for relation extraction were designed for the template relations (TR) task of the seventh message understanding conference (MUC-7). The best result was obtained by the IE² system (Aone et al. 1998), which relied on manual pattern development, with an F_1 score of 76%. A close second was the 71% F_1 score of the SIFT system (S. Miller et al. 1998), which was devoid of hand-written patterns. SIFT builds an augmented parse tree of the sentence, where nodes are added to encode the semantic information conveyed by each constituent. New nodes are created using an algorithm akin to a probabilistic context-free grammar using maximum likelihood. The semantic annotations are chosen following co-occurrence counts in the training set, using dynamic programming

The similarity metric equations in D. Lin and Pantel (2001) are quite informal. In particular, they do not state that ℓ has a special role as a conditional variable in the pmi and erroneously designate the same value as $mi(\pi, m, \ell)$. The equations given here are our own.

To put these results into perspective with latter work, note that Aone et al. (1998) mention they ran their model a 167 MHz processor with 128 MB of RAM. S. Miller et al., "BBN: Description of the SIFT System as Used for MUC-7" **MUC 1998**

3079 to search the space of augmented parse trees efficiently. SIFT also uses 3080 a model to find cross-sentence relations, which represent 10-20\% of the test set. The predictions are made from a set of elemental features, one of which was whether the candidate fact was seen in a previous sample; this 3083 gives a slight aggregate orientation to SIFT, even though it is primarily a sentential approach (Section 2.1). This first systematic evaluation of models on the same dataset set the stage for the development of the relation extraction task.

Subsequently, several methods built upon carefully designed features. This is for example the case of Kambhatla (2004) who use the maximum entropy principle on the following set of features:

- entities and infix words with positional markers,
- entity types by applying NER to the corpus,

3082

3086

3087 3088

3089

3090

3091 3092

3093

3094

3095 3096

3097 3098

3099

3100

3101

3102

3103

3104

3105

3106

3107

3108

3109

3110

3111

3117 3118

3119 3120

3121 3122 3123

3124

3125 3126 3127

3128

- entity levels, that is whether the entity is a composite noun or a pronoun which was linked to an entity through coreference resolution,
- the number of other words and entities appearing between e_1 and
- whether e_1 and e_2 are in the same noun phrase, verb phrase or prepositional phrase,
- the dependency neighborhood, that is the neighboring nodes in the dependency tree (see Figure 2.4),
- the syntactic path, that is the path between the entities in the syntactic parse tree (see Figure 2.5).

Let's call $(f_i(x,r))_{i\in\{1,\dots,n\}}$ the indicator functions which equal 1 iff x has feature i and convey r. The maximum entropy principle states that a classifier should match empirical data on the observed space but should have maximal entropy outside it. Calling Q^* the optimal probability model in this sense, we have:

$$\begin{split} Q^* &= \operatorname*{argmax}_{Q \in \mathcal{Q}} \mathcal{H}(Q) \\ &= \operatorname*{argmax}_{Q \in \mathcal{Q}} \sum_{(x,r) \in \mathcal{D}} -Q(x,r) \log Q(r \mid x) \\ &= \operatorname*{argmax}_{Q \in \mathcal{Q}} \sum_{(x,r) \in \mathcal{D}} -\hat{P}(x) Q(r \mid x) \log Q(r \mid x), \end{split}$$

where \mathcal{Q} is the set of probability mass functions matching observations:

$$\mathcal{Q} = \left\{ \text{ p.m.f. } Q \, \middle| \, \mathop{\mathbb{E}}_{(x,r) \sim Q}[f_i(x,r)] = \mathop{\mathbb{E}}_{(x,r) \sim \hat{P}}[f_i(x,r)] \, \right\}.$$

Given this setup, the solution is part of a very restricted class of functions:

$$Q^*(r\mid x; \pmb{\lambda}) \propto \exp \sum_{i=1}^n \lambda_i f_i(x,r).$$

The parameters λ are estimated using an algorithm called generalized iterative scaling (GIS, Darroch and Ratcliff 1972). Using this approach, 3129 Kambhatla (2004) evaluate their model on a dataset succeeding Muc-7 called ACE (to be precise, ACE 2003, see Section C.1 for details). They 3132 achieve an F_1 of 52.8% on 24 ACE relation subtypes.

Kambhatla, "Combining Lexical, Syntactic, and Semantic Features with Maximum Entropy Models for Information Extraction" ACL 2004

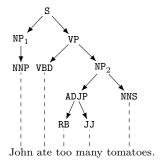


Figure 2.5: Example of syntactic parse tree generated by the PCFG parser (Klein and Manning 2003). The following abbreviations are used: S (simple declarative clause), NP (noun phrase), (verb phrase), ADJP (adjective phrase), NNS (plural noun), NNP (singular proper noun), RB (adverb), JJ (adjective). In contrast to a dependency tree (Figure 2.4), the words correspond to the tree's leaves, while internal nodes correspond to constituents clauses.

As a reminder, \hat{P} denotes the empirical distribution.

Kernel Approaches 2.3.5

3133

3134

3136

3137

3139 3140

31413142

3143 3144

3145

3149

3150

3151

3152

3153

3155

3156

3157 3158

3159

3160

3164

3165

3166

3168

3169

3170

3171

3172

3173

3174

3175

3176

3177

3178

3179

3180

3181

3182

3183

3184

3185

3186

Designing a set of low-dimensional features is a tedious task: a large set of 3135 features can be computationally prohibitive, while a small set of features is necessarily limiting since they can never completely capture the essence of all samples which live in higher dimension. The kernel approaches seek to avoid this limitation by comparing samples pairwise without passing through an explicit intermediary representation. To do so, a kernel function k is defined over pair of samples:

$$k \colon (\mathcal{S} \times \mathcal{E}^2) \times (\mathcal{S} \times \mathcal{E}^2) \to \mathbb{R}_{>0},$$

where k acts as a similarity measure and is required to be symmetric and positive-semidefinite. It can be shown that there is an equivalence between kernel functions and features space; for each kernel function k there is an implicit set of features f such that $k(x_1, x_2) = f(x_1) \cdot f(x_2)$. However, some kernel function k might be computed without having to enumerate all features f.

This property is used for relation extraction by Zelenko et al. (2003) who define a similarity function k between shallow parse trees.³⁹ The tree kernel is defined through a similarity on nodes with a recursive call on children nodes. The equivalent feature space would need to contain all possible sub-trees which are impractical to enumerate. Zelenko et al. (2003) train a support vector machine (SVM, Cortes and Vapnik 1995) and a voted perceptron (Freund and Schapire 1999) on a dataset they hand-labeled. Culotta and Sorensen (2004) used a similar approach with a tree kernel, except that they used dependency trees (Figure 2.4) instead of syntactic parse trees. They trained SVMs on the ACE 2004 dataset (Section C.1), with their best setup reaching an F_1 of 63.2%. Finally, Zhou et al. (2005) also trained an SVM but directly used the dot product inside the feature space as a kernel. 40 Extracting a wide variety of features, they were able to reach an F_1 score of 74.7% on the ACE 2004 dataset.

Piecewise Convolutional Neural Network 3167 2.3.6

In the 2010s, machine learning models moved away from hand-designed features towards automatic feature extractors (Section 1.1). In relation extraction, this move was initiated by Socher et al. (2012) using an RNN-like model (Section 1.3.2), but it really started to gain traction with piecewise convolutional neural networks (PCNN, Zeng et al. 2015). PCNNs perform supervised relation extraction using deep learning. In contrast to previous models, they learn a CNN feature extractor (Section 1.3.1) on top of word2vec embeddings (Section 1.2.1) instead of using hand-engineered features. Furthermore, PCNN uses the split-in-three-affixes method of DIPRE (Figure 2.3). They feed each affix to a CNN followed by a max-pooling to obtain a fixed-length representation of the sentence, which depends on the position of the embeddings. This representation is then used to predict the relation using a linear and softmax layer. While the global position invariance of CNN is interesting for language modeling, phrases closer to entities might be of more importance for relation extraction, thus PCNN also uses temporal encoding (Section 1.3.3.2). Figure 2.6 showcases a PCNN model.

The setup described above can be used for sentential relation extraction. However, Zeng et al. (2015) and subsequent works place themselves Zelenko et al., "Kernel Methods for Relation Extraction" JMLR 2003

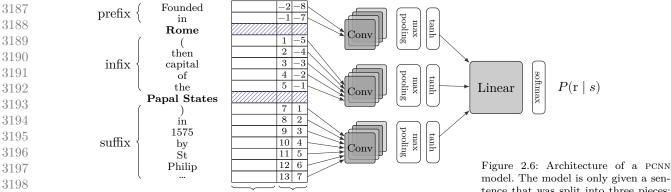
 39 A shallow parse tree is similar to a syntactic parse tree (Figure 2.5) on a partition of the words of a sentence (S. P. Abney 1991).

Culotta and Sorensen, "Dependency Tree Kernels for Relation Extraction ACL 2004

Zhou et al., "Exploring Various Knowledge in Relation Extraction" ACL 2005

⁴⁰ In the same way that a kernel always corresponds to the dot product in a feature space, the reverse can be shown to be true too, since a Gram matrix is always semidefinite positive.

Zeng et al., "Distant Supervision for Relation Extraction via Piecewise Convolutional Neural Networks" **EMNLP 2015**



positional

embeddings

in the aggregate setup. Therefore, we will wait until Section 2.4.4 to delve into the training algorithm and experimental results of PCNNs.

word

embeddings

3207 2.3.7 Transformer-based Models

 $3225 \\ 3226$

Following the progression of Section 1.3, CNN-based models were soon replaced by transformer-based models. Soares et al. (2019) introduce the unsupervised matching the blanks (MTB) model together with an in-depth study on the use of transformers for relation extraction. We will focus on the transformer extractor in this section and study the unsupervised model in Section 2.5.6. Soares et al. (2019) introduces several methods to extract an entity-aware representation of a sentence using BERT (Section 1.3.4). These different methods can be characterized along two axes:

Entity Span Identification, that is how are the entities marked in the sentence. This can be none, meaning that the entities are not differentiated from the other words in the sentence. It can be through $entity\ markers$, i.e. new tokens are introduced to mark the two entities' beginning and end, as showcased by Figures 2.12 and 2.7. Finally, it can be through a special feature of BERT: $token\ type\ embeddings$; in this case, the embeddings of the entity tokens are added to another embedding representing the slot—either e_1 or e_2 —of the entity.

Output Construction, that is how a fixed-size representation is obtained from the sequence of token embeddings. A first approach is to simply use the CLS token embedding, i.e. the sequence's first token, which should encompass the whole sentence semantic (Section 1.3.4). A second approach is to use entity max-pooling: each entity is represented by the component-wise maximum along its tokens embeddings, the sentence is represented by the concatenation of its entities representations. A variant of this, using mean pooling combined with the CLS method, is used by EPGNN (Figure 2.12). These representations should better capture the semantic surrounding the entities, in contrast to the CLS token, which captures the whole sentence's semantic. Finally, a last option is to use the embeddings of the entity start markers; this is the option illustrated by Figure 2.7 and has the advantage to lessen the dependence of the representation on

model. The model is only given a sentence that was split into three pieces; entities are ignored. The embeddings of the words in each piece are concatenated with two positional embeddings. Each piece is then fed to a convolutional layer, and a linear layer merges the three representations together. At the softmax output, we obtain a probability distribution over possible relations given the sentence.

Soares et al., "Matching the Blanks: Distributional Similarity for Relation Learning" ACL 2019

3242

3253

3254

3256

3257

3258

3259

3260

3261 3262

3263 3264 3265

3266

3267

3268

3269

3270

3271

3272

3273

3274

3275

3276

3277

3278

3279 3280 3281

3282

3283

3284

3286

3287

3288

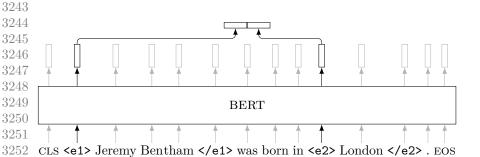
3289

3290

3291

3292

the entity surface form (Section 2.1.2 describes why this could be desirable).



The best results obtained by MTB were with the entity markers—entity 3255 start method. This is the method we focus on from now on. We refer to this sentence representation model by the function BERTcoder: $\mathcal{S} \to \mathbb{R}^d$ illustrated Figure 2.7. Training is performed using a softmax layer of size $|\mathcal{R}|$ with a cross-entropy loss. Using a standard BERT-large pre-trained on a MLM task, MTB obtains a macro- $\overline{F_1}$ of 89.2% on the SemEval 2010 Task 8 (Section C.6).

Figure 2.7: MTB entity markers-entity start sentence representation. "Bentham" was split into two subword tokens, "Ben-" and "-tham" by the BPE algorithm described in Section 1.2.3. The contextualized embeddings of most words are ignored. The final representation is only built using the representation of $\langle e1 \rangle$ and $\langle e2 \rangle$. However, note that these representations are built from all the words in the sentence using an attention mechanism (Section 1.3.3). In the original work of Soares et al. (2019), the representation extracted by BERT is either fed through layer normalization (Ba et al. 2016) or to a linear layer depending on the dataset.

Supervised Aggregate Extraction Models

All the approaches introduced thus far are sentential. They map each sample to a relation individually, without modeling the interactions between samples. In contrast, this section focuses on aggregate approaches (Equation 2.2). Aggregate approaches explicitly model the connections between samples. The most common aggregate method is to ensure the consistency of relations predicted for a given entity pair $e \in \mathcal{E}^2$ by processing together all sentences $s \in \mathcal{S}$ mentioning e. To this end, we define \mathcal{D}^e to be the dataset \mathcal{D} grouped by entity pairs. Thus, instead of containing a sample x = (s, e), the dataset \mathcal{D}^e contains bag of mentions $x = \{(s, e), (s', e), \dots\}$ of the same entity pair e. Most aggregate methods are built upon sentential approaches and provide a sentential assignment. Therefore, more often than not, each sample is still mapped to a relation. Therefore, the evaluations of aggregate methods follow the evaluations of sentential approaches introduced in Section 2.3.1.

Label Propagation 2.4.I

To deal with the shortage of manually labeled data, one approach is to use labels weakly correlated with the samples as in distant supervision (Section 2.2.2). Another approach is to label a small subset of the dataset but leave most samples unlabeled. This is the semi-supervised approach. The bootstrapped models (Section 2.2.1) can also be seen as semi-supervised approaches: a small number of labeled samples are given to the model, which then crawls the web to obtain new unsupervised samples. The evaluation of semi-supervised models follows the one of supervised models described in Section 2.3.1. The difference between the two lies in the fact that unsupervised samples can be used to gain a better estimate of the input distribution in the semi-supervised settings, while fully-supervised models cannot make use of unsupervised samples.

Apart from bootstrapped models, one of the first semi-supervised re-3296 lation extraction systems was proposed by Chen et al. (2006). They build their model on top of hand-engineered features (Section 2.3.4) compared using a similarity function. This is somewhat similar to kernel approaches (section 2.3.5), except that this function does not need to be positive semidefinite. Given all samples in feature space, the labels from the supervised samples are propagated to the neighboring unlabeled samples using the label propagation algorithm (X. Zhu and Ghahramani 2002) listed as Algorithm 2.2. This propagation takes the form of a convex combination of other samples' labels weighted by the similarity function. Let's call sim this unlabeled sample similarity function:

3295

3297

3298

3299

3300

3302

3303

3305

3306

3307

3311

3312

3313

3314

3318

3320

3321

3322

3324

3325

3326

3327

3328 3329

3330 3331

3332

3333

3334

3335

3336

3337

3338

3339

3340

3341

3342

3343

3344

3345

3347

$$sim: (\mathcal{S} \times \mathcal{E}^2) \times (\mathcal{S} \times \mathcal{E}^2) \to \mathbb{R}.$$

The label propagation algorithm builds a pairwise similarity matrix be-3309 tween labeled and unlabeled samples which have been column normalized then row normalized: 3310

$$t_{ij} \propto \frac{\exp\left(\operatorname{sim}(x_i, x_j)\right)}{\sum_{x_k \in \mathcal{D} \cup \mathcal{D}_x} \exp\left(\operatorname{sim}(x_k, x_j)\right)} \quad \text{for } i, j \in \{1, \dots, |\mathcal{D}| + |\mathcal{D}_{\mathcal{R}}|\}$$
 (2.4)

3315 The relation assigned to each unlabeled sample is then recomputed by 3316 aggregating the labels—whether these labels come from $\mathcal{D}_{\mathcal{R}}$ or were computed at a previous iteration—of all other samples weighted by T. Note that labels assigned to samples coming from $\mathcal{D}_{\mathcal{R}}$ are not altered. This operation is repeated until the label assignment stabilizes. This label propagation algorithm has been shown to converge to a unique solution (X. Zhu and Ghahramani 2002).

Chen et al. (2006) tried two similarity functions: the cosine and the 3323 Jensen-Shannon of the feature vectors. They evaluated their approach on the ACE 2003 dataset (Section C.1) using different fractions of the labels to show that while their model was roughly at the same performance level than others when using the whole dataset, it decisively outperformed other methods when using a small number of labels.

Multi-instance Multi-label 2.4.2

Following the popularization of distant supervision by Mintz et al. (2009), training datasets gained in volume but lost in quality (see Section 2.2.2). In order to create models more resilient to the large number of false-positive in distantly-supervised datasets, multi-instance approaches (Dietterich et al. 1997) started to get traction.

In the article of Mintz et al. (2009), all mentions of the same entity pair are viewed as a single sample to make a prediction. Their model is a simple logistic classifier on top of hand-engineered features, which could only predict a single relation label per entity pair. However, when aggregating the features of all mentions and supervising with a single relation, Mintz et al. (2009) backpropagate to all features, i.e. the parameters used by all mentions are modified. This assumes that all mentions should convey the relation. To avoid this assumption, the more sophisticated multi-instance assumption is used:

Assumption $\mathcal{H}_{\text{MULTI-INSTANCE}}$: All facts $(e,r) \in \mathcal{D}_{\text{KB}}$ are conveyed by at least one sentence of the unlabeled dataset \mathcal{D} . 3346

```
3348 \forall (e_1, e_2, r) \in \mathcal{D}_{\text{KB}} : \exists (s, e_1, e_2) \in \mathcal{D} : (s, e_1, e_2) \text{ conveys } e_1 \ r \ e_2
```

Chen et al., "Relation Extraction Using Label Propagation Based Semi-Supervised Learning" ACL 2006

```
algorithm Label Propagation
     Inputs: \mathcal{D}_{\mathcal{R}} labeled dataset
                   \mathcal Dunlabeled dataset
      Output: \hat{r} relation predictions
     > Initialization
     T \leftarrow \text{computed using Equation } 2.4
               from \mathcal{D}_{\mathcal{R}} and \mathcal{D}
     Y \leftarrow \text{random stochastic matrix}
     for all (s_i, e_i, r_i) \in \mathcal{D}_{\mathcal{R}} do
           y_{ij} \leftarrow \delta_{j,r_i}
     loop
           m{Y} \leftarrow m{T}m{Y}
           for all (s_i, e_i, r_i) \in \mathcal{D}_{\mathcal{R}} do
           y_{ij} \leftarrow \delta_{j,r_i}
     \hat{r}_i \leftarrow \operatorname{argmax}_j y_{ij}
     output \hat{r}
```

Algorithm 2.2: The label propagation algorithm. The notation $\delta_{a,b}$ is a Kronecker delta, equals to 1 if a = b and to 0 otherwise. The two loops assigning to y_{ij} are simply enforcing that the relation assigned to the labeled samples do not deviate from their gold value.

3365

 $3366 \\ 3367 \\ 3368$

 $3369 \\ 3370$

3372 3373

 $3374 \\ 3375$

MultiR (Hoffmann et al. 2011) follows such a multi-instance setup but also models multiple relations and thus does not assume $\mathcal{H}_{1\text{-}ADJACENCY}$, unlike all the models introduced thus far. Figure 2.8 illustrates this setup, which is dubbed MIML (multi-instance multi-label) following the subsequent work of Surdeanu et al. (2012).

MultiR uses a latent variable z to capture the sentential extraction. That is, for each sentence $x_i \in \mathcal{D}_{\mathcal{R}}$, the latent variable $z_i \in \mathcal{R}$ captures the relation conveyed by x_i . Furthermore, for a given entity pair $e \in \mathcal{E}^2$, for all $r \in \mathcal{R}$, a binary classifier y_r is used to predict whether this pair is linked by r. In this fashion, multiple relations can be predicted for the same entity pair. The model can be summarized by the plate diagram of Figure 2.9. Let's define $\mathcal{D}^e_{\mathcal{R}}$ the dataset $\mathcal{D}_{\mathcal{R}}$ where samples are grouped by entity pairs. Since multiple relations can link the same entity pair, we will use $\mathbf{y} \in \{0,1\}^{\mathcal{R}}$ to refer to the binary vector indexing the conveyed relations. Formally, MultiR defines the probability of the sentential (\mathbf{z}) and aggregate (\mathbf{y}) assignments for a mention bag (\mathbf{x}) as follow:

$$P(\boldsymbol{y}, \boldsymbol{z} \mid \boldsymbol{x}; \boldsymbol{\theta}) \propto \prod_{r \in \mathcal{R}} \boldsymbol{\phi}^{\mathrm{join}}(y_r, \boldsymbol{z}) \prod_{x_i \in \boldsymbol{x}} \boldsymbol{\phi}^{\mathrm{extract}}(z_i, x_i; \boldsymbol{\theta}) \tag{2.5}$$

where ϕ^{join} simply aggregate the predictions for all mentions:

$$\boldsymbol{\phi}^{\mathrm{join}}(y_r, \boldsymbol{z}) = \begin{cases} 1 & \text{if } y_r = 1 \land \exists i : z_i = r \\ 0 & \text{otherwise} \end{cases}$$

and ϕ^{extract} is a weighted sum of several hand-designed features:

$$\boldsymbol{\phi}^{\text{extract}}(z_i, x_i; \boldsymbol{\theta}) = \exp\left(\sum_{\text{feature } j} \theta_j \phi_j(z_i, x_i)\right)$$

We now describe the training algorithm used by MultiR, which is listed as Algorithm 2.3. Following the multi-instance setup, MultiR assumes that every fact $(e_1, r, e_2) \in \mathcal{D}_{\text{KB}}$ is conveyed by at least one mention $(s, e_1, e_2) \in \mathcal{D}$. This can be seen in the first product of Equation 2.5: if a single gold relation is not predicted for any sentence, the whole probability mass function drops to 0. This means that during inference, each relation r conveyed in the knowledge base must be covered by at least one sentential extraction z. Given all sentences $\boldsymbol{x}_i \subseteq \mathcal{D}$ containing an entity pair (e_1, e_2) , when the model does not predict the actual set of relations $\boldsymbol{y}_i = \{r \mid (e_1, r, e_2) \in \mathcal{D}_{\text{KB}}\}$, the parameters $\boldsymbol{\theta}$ must be tuned such that every relation $r \in \boldsymbol{y}_i$ is conveyed by at least one sentence, as expressed by the line:

$$\boldsymbol{z}^* \leftarrow \operatorname*{argmax}_{\boldsymbol{z}} P(\boldsymbol{z} \mid \boldsymbol{x}_i, \boldsymbol{y}_i; \boldsymbol{\theta}).$$

This can be reframed as a weighted edge-cover problem, where the edge weights are given by $\phi^{\text{extract}}(z_i, x_i; \theta)$. The MultiR training algorithm can be seen as maximizing the likelihood $P(\boldsymbol{y} \mid \boldsymbol{x}; \theta)$ where a Viterbi approximation was used—the expectations being replaced with maxima.

The multi-instance multi-label (MIML) phrase was introduced by Surdeanu et al. (2012). Their approach is similar to that of MultiR except that they train a classifier for $\phi^{\rm join}$ instead of using a deterministic process. Their training procedure also differs. They train in the Bayesian framework using an expectation—maximization algorithm. In general, MIML approaches are challenging to evaluate systematically since they suffer from

Hoffmann et al., "Knowledge-Based Weak Supervision for Information Extraction of Overlapping Relations" ACL

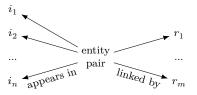


Figure 2.8: Multi-instance (n > 1) multi-label (m > 1) setup. Each entity pair appears in several instances and the two entities are linked by several relations.

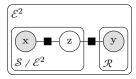


Figure 2.9: MultiR plate diagram. Where ■ denotes factor nodes.

In particular, note that if an entity pair is linked by more relations than it has mentions in the text, the algorithm collapses since each mention conveys a single relation.

Surdeanu et al., "Multi-instance Multi-label Learning for Relation Extraction" EMNLP 2012

```
algorithm Multir
3403
                                                                                                 Input: \mathcal{D}_{\mathcal{R}}^{e} a supervised multi-instance dataset
3404
                                                                                                 Output: \hat{\boldsymbol{\theta}} model parameters
3405
3406
                                                                                                 \theta \leftarrow 0
3407
                                                                                                 loop
                                                                                                             \begin{array}{l} \text{for all } (\boldsymbol{x}_i, \boldsymbol{y}_i) \in \mathcal{D}^{\boldsymbol{e}}_{\mathcal{R}} \text{ do} \\ & (\boldsymbol{y}', \boldsymbol{z}') \leftarrow \operatorname*{argmax} P(\boldsymbol{y}, \boldsymbol{z} \mid \boldsymbol{x}_i; \boldsymbol{\theta}) \\ & \text{if } \boldsymbol{y}' \neq \boldsymbol{y}_i \text{ then} \\ & \boldsymbol{z}^* \leftarrow \operatorname*{argmax} P(\boldsymbol{z} \mid \boldsymbol{x}_i, \boldsymbol{y}_i; \boldsymbol{\theta}) \\ & \boldsymbol{\theta} \leftarrow \boldsymbol{\theta} + \boldsymbol{\phi}(\boldsymbol{x}_i, \boldsymbol{z}^*) - \boldsymbol{\phi}(\boldsymbol{x}_i, \boldsymbol{z}') \end{array}
3408
3409
3410
3411
3412
3413
3414
3415
```

Algorithm 2.3: The MultiR training algorithm. For each bag of mentions \boldsymbol{x}_i , the more likely sentential and aggregate predictions $(\boldsymbol{y}', \boldsymbol{z}')$ are made. If the predicted relations are different from the true relations y_i linking the two entities, the parameters $\boldsymbol{\theta}$ are adjusted such that \boldsymbol{z} cover all relations in

3417 low precision due to incomplete knowledge bases. In particular, they were not compared with traditional supervised approaches. For reference, Surdeanu et al. (2012) compare the three methods mentioned in this section 3420 on the same datasets and observe that at the threshold at which recall goes over 30%, the precision falls under 30%.

Universal Schemas 2.4.3

3416

3418

3421

3422 3423

3424

3425

3428

3429

3438 3439

3445

3446 3447

3448

3449

3450

3451

3452

3453

3454

3455

3456

3426 Another important weakly-supervised model is the universal schema approach designed by Riedel et al. (2013). In their setting, existing relations and surface forms linking two entities are considered to be of the same nature. Slightly departing from their terminology, we refer to the union 3430 of relations (\mathcal{R}) and surface forms (\mathcal{S}) by the term "items" $(\mathcal{I} = \mathcal{R} \cup \mathcal{S})$ for their similarity with the collaborative filtering concept. Riedel et al. 3432 (2013) consider that entity pairs are linked by items such that the dataset 3433 available could be referred to as $\mathcal{D}_{\mathcal{I}} \subseteq \mathcal{E}^2 \times \mathcal{I}$. This can be obtained by 3434 taking the union of an unlabeled dataset \mathcal{D} and a knowledge base $\mathcal{D}_{\text{\tiny KR}}$. 3435 This dataset $\mathcal{D}_{\mathcal{I}}$ can be seen as a matrix with entity pairs corresponding 3436 to rows and items corresponding to columns. With this in mind, relation 3437 extraction resembles collaborative filtering. Figure 2.10 gives an example of this matrix that we will call $M \in \mathbb{R}^{\mathcal{E}^2 \times \mathcal{I}}$.

Riedel et al., "Relation Extraction with Matrix Factorization and Universal Schemas" NACL 2013

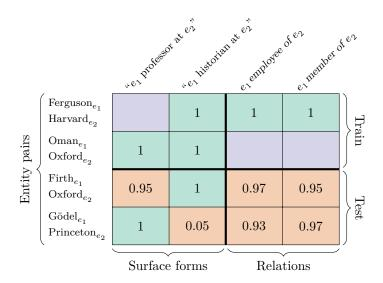


Figure 2.10: Universal schema matrix. Observed entity-item pairs are shown in green, blue cells are unobserved values, while orange cells are unobserved values for which a prediction was made. The observed values on the left (surface forms) come from an unsupervised dataset \mathcal{D} , while the observed values on the right (relations) come from a knowledge base \mathcal{D}_{KB} .

3458 3459

3464

3465

3466

3467

3468

3469

3470

3471

3472

3473

3474

3475 3476

3481

3482

3483

3484 3485 3486

3487

3488

3490

3492

3493

3494

3495 3496

3497 3498

3499

3500

3501

3502

3503

3504

3505

3506

3507

Riedel et al. (2013) purpose to model this matrix using a combination of three models. One of them being a low-rank matrix factorization:

$$m_{ei}^{\mathrm{F}} = \sum_{i=0}^{d} u_{ej} v_{ij}$$

where d is a hyperparameter, and $U \in \mathbb{R}^{\mathcal{E}^2 \times d}$ and $V \in \mathbb{R}^{\mathcal{I} \times d}$ are model parameters. The two other models are an inter-item neighborhood model and selectional preferences (described in Section 1.4.2.1), which we do not detail here. Training such a model is difficult since we do not have access to negative facts: not observing a sample $(e, i) \notin \mathcal{D}_{\mathcal{I}}$ does not necessarily imply that this sample is false. To cope with this issue, Riedel et al. (2013) propose to use the Bayesian personalized ranking model (BPR, Rendle et al. 2009). Instead of enforcing each element m_{ei} to be equal to 1 or 0, BPR relies upon a ranking objective pushing element observed to be true to be ranked higher than unobserved elements. This is done through a contrastive objective between observed positive samples and unobserved negative samples from a uniform distribution:

Rendle et al., "BPR: Bayesian Personalized Ranking from Implicit Feedback" **UAI** 2009

$$J_{\text{US}}(\boldsymbol{\theta}) = \sum_{\substack{(\boldsymbol{e}^+, i) \in \mathcal{D}_{\mathcal{I}} \ (\boldsymbol{e}^-, i) \in \mathcal{E}^2 \times \mathcal{I} \\ (\boldsymbol{e}^-, i) \notin \mathcal{D}_{\mathcal{I}}}} \log \sigma(m_{e^+i} - m_{e^-i})$$

This objective can be directly maximized using stochastic gradient ascent. Riedel et al. (2013) experiment on a NYT+FB dataset, this means the unsupervised dataset \mathcal{D} comes from the New York Times (NYT, Section C.5) and the knowledge base $\mathcal{D}_{\text{\tiny KB}}$ is Freebase (fb, Section C.3).

Aggregate PCNN Extraction

PCNN is a sentence-level feature extractor introduced in Section 2.3.6. Zeng et al. (2015) introduce the PCNN feature extractor together with a multiinstance learning algorithm. Given a bag of mentions $x \in \mathcal{D}^e$, for each mention $x_i \in \mathbf{x}$, they model $P(\mathbf{r} \mid x_i; \boldsymbol{\theta})$. However, the optimization is done over each bag of mentions separately:

$$\mathcal{L}_{\text{PCNN}}(\boldsymbol{\theta}) = -\sum_{(\boldsymbol{x},r) \in \mathcal{D}_{\mathcal{R}}^{\boldsymbol{e}}} \log P(r \mid x^*; \boldsymbol{\theta})$$

$$x^* = \operatorname*{argmax}_{x_i \in \boldsymbol{x}} P(r \mid x_i; \boldsymbol{\theta})$$

$$(2.6)$$

$$x^* = \operatorname*{argmax}_{x_i \in \boldsymbol{x}} P(r \mid x_i; \boldsymbol{\theta}) \tag{2.7}$$

In other words, for a set of mention x of an entity pair, the network backpropagates only on the sample that predicts a relation with the highest certainty. Thus PCNN is a multi-instance single-relation model, it assumes $\mathcal{H}_{\text{MULTI-INSTANCE}}$ but also $\mathcal{H}_{\text{1-ADJACENCY}}$.

Zeng et al. (2015) continue to use the experimental setup of Surdeanu et al. (2012), i.e. using a distantly supervised dataset, but complement it with a manual evaluation to have a better estimate of the precision.

Y. Lin et al. (2016) improve the PCNN model with an attention mechanism over mentions to replace the argmax of Equation 2.7. The attention mechanism's memory is built from the output of the PCNN on each mention without applying a softmax; the PCNN is simply used to produce a representation for each mention. Equations 2.6 and 2.7 are then replaced Y. Lin et al., "Neural Relation Extraction with Selective Attention over Instances" ACL 2016

Zeng et al., "Distant Supervision for Relation Extraction via Piece-

wise Convolutional Neural Networks"

$$\begin{array}{ll} 3511 & \text{by:} \\ 3512 & \\ 3513 & \\ 3514 & \\ 3515 & \\ 3516 & \\ 3517 & \\ 3518 & \\ \end{array} \qquad \begin{array}{ll} \mathcal{L}_{\text{Lin}}(\boldsymbol{\theta}) = -\sum_{(\boldsymbol{x},r) \in \mathcal{D}_{\mathcal{R}}^{\boldsymbol{\theta}}} \log P(r \mid \boldsymbol{x}; \boldsymbol{\theta}) \\ P(r \mid \boldsymbol{x}; \boldsymbol{\theta}) \propto \exp(\boldsymbol{W} \boldsymbol{s}(\boldsymbol{x}, r) + \boldsymbol{b}) \\ \boldsymbol{s}(\boldsymbol{x}, r) = \sum_{x_i \in \boldsymbol{x}} \alpha_i \operatorname{PCNN}(x_i) \end{array}$$

where the α_i are attention weights computed from a bilinear product between the query r and the memory PCNN(x), similarly to the setup of Section 1.3.3. Y. Lin et al. (2016) show that this modification improves the results of PCNN, this can be seen as a relaxation of $\mathcal{H}_{\textsc{multi-instance}}$: the standard PCNN approach assumes that each fact in \mathcal{D}_{KB} is conveyed by 3524 a single sentence through its argmax; in contrast, the attention approach 3525 simply assumes that all facts are conveyed in \mathcal{D} , at least by one sentence but possibly by several ones.

Entity Pair Graph 2.4.5

3519 3520

3521

3522

3523

3526 3527 3528

3529 3530

3533

3534

3535

3536

3537

3538

3552

3553

3554

3556

3557

3558

3559

3560

3561

3562

The multi-instance approach shares information at the entity pair level. However, information could also be shared between different entity pairs. This is the idea put forth by entity pair graph neural network (EPGNN, Zhao et al. 2019). The basic sharing unit becomes the entity: when two mentions $(s, e_1, e_2), (s', e'_1, e'_2) \in \mathcal{D}$ share at least one entity $(\{e_1, e_2\} \cap e_1)$ $\{e_1', e_2'\} \neq \emptyset$), their features interact with each other in order to make a prediction. The sharing of information is made following an entity pair graph that links together bags of mentions with a common entity as illustrated in Figure 2.11.

Zhao et al., "Improving Relation Classification by Entity Pair Graph" PMLR

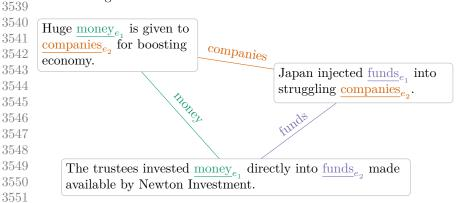


Figure 2.11: Entity pair graph. Each node corresponds to a bag of mentions, each edge of the graph corresponds to an entity in common between the two bags, the edges are labeled with the shared entity. For illustration purpose, we show a single sample per bag. This example is from the SemEval 2010 Task 8 dataset (described in Section C.6). All sentences convey the entity-destination relation.

To obtain a distributed representation for a sentence, EPGNN uses BERT (Section 1.3.4). More precisely, it combines the embedding of the CLS token⁴¹ with the embeddings corresponding to the two entities through a mean pooling. The sentence feature extraction architecture is illustrated by Figure 2.12. This is one of several methods to obtain an entity-aware fixed-size representation of a tagged sentence; other approaches are developed in Section 2.3.7.

⁴¹ As a reminder, the CLS token is the marker for the beginning of the sentence, its embedding purposes to represent the whole sentence.

Given a vector representation for each sentence in the dataset, we can label the vertices of the entity pair graph. A spectral graph convolutional network (GCN, Section 4.3.2) is then used to aggregate the information of its neighboring samples into each vertex. Thus, EPGNN produces two representations for a sample: one sentential and one topological. From

3580

3581

3582

3583

3584

3585

3586 3587 3588

3589 3590

3591

3592

3596

3602

3603

3604

3605

3606

3609 3610 3611

3612

3614

3615

3616

3617

3618

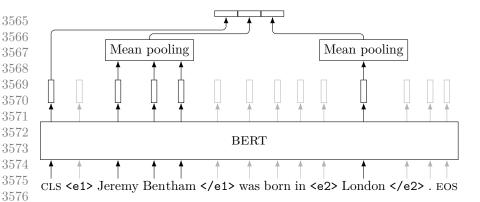


Figure 2.12: EPGNN sentence representation. "Bentham" was split into two subword tokens, "Ben-" and "-tham" by the BPE algorithm described in Section 1.2.3. The contextualized embeddings of most words are ignored. The final representation is only built using the entities span and the CLS token. Not appearing on the figure are linear layers used to post-process the output of the mean poolings and the final representation as well as a ReLU nonlinearity. Compare to Figure 2.7.

these two representations, a prediction is made using a linear and softmax layer. Since a single relation is produced for each sample, EPGNN is trained using the usual classification cross-entropy loss. More details on graphbased approaches are given in Chapter 4.

Zhao et al. (2019) evaluate EPGNN on two datasets, SemEval 2010 Task 8 (Section C.6) and ACE 2005 (Section C.1). Reaching a half-directed macro- $\overline{F_1}$ of 90.2% on the first one, and a micro- F_1 of 77.1% on the second.

Unsupervised Extraction Models

In the unsupervised setting, no samples are labeled with a relation, i.e. all samples are triplets (sentence, head entity, tail entity) from $\mathcal{D} \subseteq \mathcal{S} \times$ \mathcal{E}^2 . Furthermore, no information about the relation set \mathcal{R} is available. This is problematic since whether a specific semantic link is worthy of appearing in \mathcal{R} or not is not well defined. Having so little information about what constitutes a relation makes the problem intractable if we do not impose some restrictions upon \mathcal{R} . All unsupervised models presented in this section are not universal and make some kind of assumption on the structure of the data or on its underlying knowledge base. However, developing unsupervised relation extraction models is still interesting for three reasons: they (1) do not necessitate labeled data except for validating the models; (2) can uncover new relation types; and (3) can be trained from large unlabeled datasets and then fine-tuned for specific relations.

For all models, we list the important modeling hypothesis such as $\mathcal{H}_{\text{1-ADJACENCY}}$ and $\mathcal{H}_{\text{PULLBACK}}$ introduced previously. Appendix B contains a list of assumptions with some counterexamples and references to the sections where they were introduced. We strongly encourage the reader to refer to it, especially when the implications of a modeling hypothesis is not immediately clear.

Evaluation

3613 The output of unsupervised models vary widely. The main modus operandi can be categorized into two categories:

Clustering A first approach is to cluster the samples such that all samples in the same cluster convey the same relation and samples in different clusters convey different relations.

66 If intelligence was a cake, unsupervised learning would be the cake, supervised learning would be the icing on the cake, and reinforcement learning would be the cherry on the cake.

Yann LeCun, Inaugural Lecture at Collège de France (2016)

Similarity Space A second approach is to associate each sample with an element of a vector space equipped with a similarity function. If two samples are similar in this vector space, they convey similar relations. This can be seen as a soft version of the clustering approach.

This distinction has an impact on how we evaluate the models. In the first case, standard clustering metrics are used. We introduce B^3 (Bagga and Baldwin 1998), V-measure (Rosenberg and Hirschberg 2007) and ARI (Hubert and Arabie 1985) in Section 2.5.1.1. They are the most prevalent metrics in cluster evaluation, B^3 in particular is widely used in unsupervised relation extraction. In the second case, a few-shot evaluation can be used (Han et al. 2018). We introduce this approach in Section 2.5.1.2.

A difficulty of evaluating unlabeled clusters is that we do not know which cluster should be compared to which relation. A possible solution to this problem is to use a small number of labeled samples, which can be used to constrain the output of a model to fall into a specific relation set \mathcal{R} . This setup is actually similar to semi-supervised approaches such as label propagation (Section 2.4.1), except that the model must be trained in an unsupervised fashion before being fine-tuned on the supervised dataset. Similar to the label propagation model evaluation, unsupervised models evaluated by fine-tuning on a supervised dataset usually report performance varying the number of train labels. These performances are measured using the standard supervised metrics introduced in Section 2.3.1. Evaluating performances as a pre-training method can be used for all unsupervised models, in particular similarity-space-based approaches.

2.5.1.1 Clustering Metrics

 $3620 \\ 3621$

 $3622 \\ 3623$

 $3643 \\ 3644$

 $3671 \\ 3672$

In this section, we describe three metrics used to evaluate clustering approaches. The first metric, B³ was first introduced to unsupervised relation extraction by rel-LDA (Yao et al. 2011, Section 2.5.4), while the other two were proposed as complements by Simon et al. (2019) presented in Chapter 3.

To clearly describe these different clustering metrics, we propose a common probabilistic formulation—in practice, these probabilities are estimated on the validation and test sets—and use the following notations. Let X and Y be random variables corresponding to samples in the dataset. Following Section 2.3.1, we denote by c(X) the predicted cluster of X and g(X) its conveyed gold relation.⁴²

 ${f B}^3$ The metric most commonly computed for unsupervised model evaluation is a generalization of F_1 for clustering tasks called ${f B}^3$ (Bagga and Baldwin 1998). The ${f B}^3$ precision and recall are defined as follows:

$$\begin{split} \mathbf{B}^3 \operatorname{precision}(g,c) &= \underset{\mathbf{X}, \mathbf{Y} \sim \mathcal{U}(\mathcal{D}_{\mathcal{R}})}{\mathbb{E}} P(g(\mathbf{X}) = g(\mathbf{Y}) \mid c(\mathbf{X}) = c(\mathbf{Y})) \\ \mathbf{B}^3 \operatorname{recall}(g,c) &= \underset{\mathbf{X}, \mathbf{Y} \sim \mathcal{U}(\mathcal{D}_{\mathcal{R}})}{\mathbb{E}} P(c(\mathbf{X}) = c(\mathbf{Y}) \mid g(\mathbf{X}) = g(\mathbf{Y})) \end{split}$$

As precision and recall can be trivially maximized by putting each sample in its own cluster or by clustering all samples into a single class, the main metric B^3 F_1 is defined as the harmonic mean of precision and recall:

$$\mathbf{B}^3F_1(g,c) = \frac{2}{\mathbf{B}^3\operatorname{precision}(g,c)^{-1} + \mathbf{B}^3\operatorname{recall}(g,c)^{-1}}$$

The cake is a lie.Valve, "Portal" (2007)

⁴² This implies that a labeled dataset is sadly necessary to evaluate an unsupervised clustering model.

Bagga and Baldwin, "Entity-Based Cross-Document Coreferencing Using the Vector Space Model" ACL 1998

 $3695 \\ 3696$

 $3698 \\ 3699$

 $3711 \\ 3712$

While the usual precision (Section 2.3.1) can be seen as the probability that a sample with a given prediction is correct, the B³ precision cannot use the correct relation as a reference to determine the correctness of a prediction. Instead, whether an assignment is correct is computed as the expectation that a sample is accurately classified relatively to all other samples grouped in the same cluster.

V-measure Another metric is the entropy-based V-measure (Rosenberg and Hirschberg 2007). This metric is defined by homogeneity and completeness, which are akin to B³ precision and recall but rely on conditional entropy. For a cluster to be homogeneous, we want most of its elements to convey the same gold relation. In other words, the distribution of gold relations inside a cluster must have low entropy. This entropy is normalized by the unconditioned entropy of the gold relations to ensure that it does not depend on the size of the dataset:

$$\operatorname{homogeneity}(g, c) = 1 - \frac{\operatorname{H}\left(c(\mathbf{X}) \mid g(\mathbf{X})\right)}{\operatorname{H}\left(c(\mathbf{X})\right)}.$$

Similarly, for a cluster to be complete, we want all the elements conveying the same gold relation to be captured by this cluster. In other words, the distribution of clusters inside a gold relation must have low entropy:

$$\operatorname{completeness}(g, c) = 1 - \frac{\operatorname{H}\left(g(\mathbf{X}) \mid c(\mathbf{X})\right)}{\operatorname{H}\left(g(\mathbf{X})\right)}.$$

As B^3 , the V-measure is summarized by the F_1 value:

$$\text{V-measure}(g,c) = \frac{2}{\text{homogeneity}(g,c)^{-1} + \text{completeness}(g,c)^{-1}}.$$

Compared to B³, the V-measure penalizes small impurities in a relatively "pure" cluster more harshly than in less pure ones. Symmetrically, it penalizes a degradation of a well-clustered relation more than of a less-well-clustered one. This difference is illustrated in Figure 2.13.

Adjusted Rand Index The Rand index (RI, Rand 1971) is the last clustering metric we consider, it is defined as the probability that cluster and gold assignments are compatible:

$$\mathrm{RI}(g,c) = \underset{\mathbf{X},\mathbf{Y}}{\mathbb{E}} \left[P(c(\mathbf{X}) = c(\mathbf{Y}) \Leftrightarrow g(\mathbf{X}) = g(\mathbf{Y})) \right]$$

In other words, given two samples, the RI is improved when both samples are in the same cluster and convey the same gold relation or when both samples are in different clusters and convey different relations; otherwise, the RI deteriorates. The adjusted Rand index (ARI, Hubert and Arabie 1985) is a normalization of the Rand index such that a random assignment has an ARI of 0, and the maximum is 1:

$$\text{Ari}(g,c) = \frac{\text{Ri}(g,c) - \underset{c \sim \mathcal{U}(\mathcal{R}^{\mathcal{D}})}{\mathbb{E}}[\text{Ri}(g,c)]}{\underset{c \in \mathcal{R}^{\mathcal{D}}}{\text{max}} \text{Ri}(g,c) - \underset{c \sim \mathcal{U}(\mathcal{R}^{\mathcal{D}})}{\mathbb{E}}[\text{Ri}(g,c)]}$$

In practice, the ARI can be computed from the elements of the confusion matrix. Compared to the previous metrics, ARI will be less sensitive to a discrepancy between precision—homogeneity and recall—completeness since it is not a harmonic mean of both.

Rosenberg and Hirschberg, "V-Measure: A Conditional Entropy-Based External Cluster Evaluation Measure" EMNLP 2007

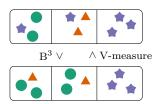


Figure 2.13: Comparison of B³ and V-measure. Samples conveying three different relations indicated by shape and color are clustered into three boxes. The two rows represent two different clusterings, B³ favors the first one while V-measure favors the second. V-measure prefers the second clustering since the blue star cluster is kept pure; on the other hand, the green circle cluster is impure no matter what, so its purity is not taken as much into account by the V-measure compared to B³.

Hubert and Arabie, "Comparing partitions" JOC 1985

3727 2.5.1.2 Few-shot

 $\begin{array}{c} 3737 \\ 3738 \end{array}$

 $3756 \\ 3757$

3760

Clustering metrics are problematic since producing a clustering with no a priori knowledge on the relation schema \mathcal{R} leads to unsolvable problems:

• Should the relation sibling be cut into brother and sister?

- Is the relation between a country and its capital the same as the one between a county and its seat?
- Is the ear part of the head in the same fashion that the star Altair is part of the Aquila constellation?

All of these questions can be answered differently depending on the design of the underlying knowledge base. However, unsupervised clustering algorithms do not depend on \mathcal{R} . They must decide whether "Phaedra is the sister of Ariadne" and "Castor is the brother of Pollux" go inside the same cluster independently of these design choices.

Fine-tuning on a supervised dataset solves this problem but adds another. The evaluation no longer assesses the proficiency of a model to learn from unlabeled data alone; it also evaluates its ability to adapt to labeled samples. Furthermore, the smaller the labeled dataset is, the more results have high variance. On the other hand, the larger the labeled dataset is, the less the experiment evaluates the unsupervised phase.

A few-shot evaluation can be used to answer these caveats. Instead of evaluating a clustering of the samples, few-shot experiments evaluate a similarity function between samples: $\operatorname{sim}\colon \mathcal{D}\times\mathcal{D}\to\mathbb{R}.$ Given a query sample $x^{(q)}$ and a set of candidates $\boldsymbol{x}^{(c)}=\{x_i^{(c)}\mid i=1,\ldots,C\},$ the model is evaluated on whether it is able to find the candidate conveying the same relation as the query. This is simply reported as an accuracy by comparing $\operatorname{argmax}_{x\in\boldsymbol{x}^{(c)}}\sin(x^{(q)},x)$ with the correct candidate.

This section only presents Few-shot evaluation. It is possible—and quite common—to train a model using a few-shot objective, usually as a fine-tuning phase before a few-shot evaluation. Since we are mostly interested in unsupervised approaches, we do not delve into few-shot training. See Han et al. (2018) for details.

C is the number of candidates, in Table 2.2 we have C=5.

Query:

It flows into the $H\ddot{o}rsel_{e_2}$ in $Eisenach_{e_1}$.

Candidates:

$$\begin{split} &\text{It is remake of } \underline{\text{Hindi}}_{e_2} \text{ film "} \underline{\text{Tezaab}}_{e_1}\text{"}.\\ &\underline{\text{Cynidr}}_{e_1} \text{ was the son of St } \underline{\text{Gwladys}}_{e_2}.\\ &\to \underline{\text{Herron Island}}_{e_1} \text{ lies in } \underline{\text{Case Inlet}}_{e_2}.\\ &\text{He gained the support of } \underline{\text{Admiral}}_{e_2} \underline{\text{Edward Russell}}_{e_1}.\\ &\underline{\text{NGC 271}}_{e_1} \text{ is a spiral galaxy in the constellation } \underline{\text{Cetus}}_{e_2}. \end{split}$$

Table 2.2: Few-shot problem. For ease of reading, the entity identifiers—such as Q450036 for "Hörsel"—are not given. Both the query and the third candidate convey the relation P206 located in or next to body of water.

Table 2.2 gives an example of a few-shot problem. It illustrates the five-way one-shot problem, meaning that we must choose a relation among five and that each of the five relations is represented by a single sample. Another popular variant is the ten-way five-shot problem: the candidates are split into ten bags of five samples each, all samples in a bag convey the same relation, and the goal is to predict the bag in which the query belongs. Candidates are sometimes referred to as "train set" and the query as "test set" since this can be seen as an extremely small dataset with five training samples and one test sample.

FewRel, described in Section C.2, is the standard few-shot dataset. In FewRel, Altair is not P361 part of Aquila, it is P59 part of constellation Aquila. However, this design decision does not influence the evaluation. Given the query "Altair is located in the Aquila constellation," a model

Quite confusingly, they can also be referred to as "meta-train" and "meta-test." Indeed, to follow the usual semantic of the "meta-" prefix, the "meta-sets" should refer to sets of (query, candidates) tuples, not the candidates themselves.

3786 3787 3788

3789 3790

3791

3792

3793

3794

3795

3796

3797

3798

3799

3800

3801

3802

3803

3804

3805 3806

3807

3808

3809

3810

3811

3812

3813

3814

3815

3816

3817 3818

3819

3820

3821

3822

3823

3824

3825

3826

3827

3828

3829

3830

3831

3832

3833

3834

ought to rank this sample as more similar to samples conveying part of constellation than to those conveying other kinds of part of relationships. If FewRel made the opposite design choice, the model would still be able to achieve high accuracy by ensuring part of samples are similar. The decision to split or not the part of relation should be of no concern to the 3785 unsupervised model.

Open Information Extraction 2.5.2

In Open information extraction (OIE, Banko et al. 2007), the closeddomain assumption (Section 2.1.1.2) is neither made for relations nor entities, which are extracted jointly. Instead \mathcal{E} and \mathcal{R} are implicitly defined from the language itself, typically a fact (e_1, r, e_2) is expressed as a triplet such as (noun phrase, verb phrase, noun phrase). This makes OIE particularly interesting when processing large amounts of data from the web, where there can be many unanticipated relations of interest.

This section focuses on TextRunner, the first model implementing OIE. It uses an aggregate extraction setup where \mathcal{D} is directly mapped to \mathcal{D}_{KB} , with the peculiarity that $\mathcal{D}_{\text{\tiny KB}}$ is defined using surface forms only. The hypothesis on which TextRunner relies is that the surface form of the relation conveyed by a sentence appears in the path between the two entities in its dependency tree. In the OIE setup, these surface forms can then be used as labels for the conveyed relations, thereby using the language itself as the relation domain \mathcal{R} . TextRunner can be split into three parts:

The Learner is a naive Bayes classifier, trained on a small dataset to predict whether a fact (e_1, r, e_2) is trustworthy. To extract a set of samples for this task, a dependency parser (Figure 2.4) is run on the dataset and tuples (e_1, r, e_2) are extracted where e_1 and e_2 are base noun phrases and r is the dependency path between the two entities. The tuples are then automatically labeled as trustworthy or not according to a set of heuristics such as the length of the dependency path and whether it crosses a sentence boundary. The naive Bayes classifier is then trained to predict the trustworthiness of a tuple given a set of hand-engineered features (Section 2.3.4).

The Extractor extracts trustworthy facts on the whole dataset. The features on which the Learner is built only depend on part-of-speech (POS) tags (noun, verb, adjective...) such that the Extractor does not need to run a dependency parser on all the sentences in the entire dataset. While the Learner uses the dependency path for r, the Extractor uses the infix from which non-essential phrases (such as adverbs) are eliminated heuristically. Thus the Extractor simply runs a POS tagger on all sentences, finds all possible entities e, estimates a probable relation r and filters them using the Learner to output a set of trustworthy facts.

The Assessor assigns a probability that a fact is true from redundancy in the dataset using the urns model of Downey et al. (2005). This model uses a binomial distribution to model the probability that a correct fact appears k times among n extractions with a fixed repetition rate. Furthermore, it assumes both correct and incorrect facts follow different Zipf's laws. The shape parameter s_I of the distribution of incorrect facts is assumed to be 1. While the shape parameter s_C of Banko et al., "Open Information Extraction from the Web" IJCAI 2007

Dependency parsers tend to be a lot slower than POS taggers.

74 2 Relation Extraction

the distribution of correct facts as well as the number of correct facts N_C are estimated using an expectation–maximization algorithm. In the expectation step, the binomial and Zipf distribution assumptions can be combined using Bayes' theorem to estimate whether a fact is correct or not. In the maximization step, the parameters s_C and N_C are estimated.

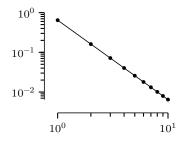
Banko et al. (2007) compare their approach to KnowItAll, an earlier work similar to OIE but needing a list of relations (surface forms) as input to define the target relation schema \mathcal{R} . On a set of ten relations, they manually labeled the extracted facts as correct or not, obtaining an error rate of 12% for TextRunner and 18% for KnowItAll. They further run their model on 9 million web pages, extracting 7.8 million facts.

A limitation of the OIE approach is that it heavily depends on the raw surface form and suffers from bad generalization. The two facts "Bletchley Park known as Station X" and "Bletchley Park codenamed Station X" are considered different by TextRunner since the surface forms conveying the relations in the underlying sentences are different. Subsequent OIE approaches try to address this problem, such as Yates et al. (2007), which extend TextRunner with a resolver (Yates and Etzioni 2007) to merge synonyms. However, this problem is not overcome yet and is still an active area of research. Furthermore, since the input of OIE systems is often taken to be the largest possible chunk of the web, and since the extracted facts do not follow a strict nomenclature, a fair evaluation of OIE systems among themselves or to other unsupervised relation extraction models is still not feasible.

Zipf's law comes from the externalist linguistic school. It follows from the observation that the frequency of the second most common word is half the one of the most frequent word, that the one of the third most common word is a third of the one of the most frequent. etc. The same distribution can often be observed in information extraction. Zipf's law is parametrized by a shape s and the number of elements N:

$$P(x \mid s) \propto \begin{cases} x^{-s} & \text{ for } x \in \{1, \dots, N\} \\ 0 & \text{ otherwise} \end{cases}$$

A Zipf's law is easily recognizable on a log-log scale, its probability mass function being a straight line. Take for example the Zipf's law with parameters s=2 and N=10:



Clustering Surface Forms 2.5.3

3835

3836

3837

3838

3839

3840

3841

3842

3843

3844

3845

3846

3847

3848

3849

3850

3851

3852

3853

3854

3855

3856

3857

3858

3859

3860 3861 3862

3863

3865

3866

3867

3868

3869

3872

3873

3874

3875

3876

3877

3878

3881

3882

3883

3884

3885

3886

3864 The first unsupervised relation extraction model was the clustering approach of Hasegawa et al. (2004). It is somewhat similar to DIRT (Section 2.3.3) in that it uses a similarity between samples. However, their work goes one step further by using this similarity to build relation classes. Furthermore, Hasegawa et al. (2004) does not assume $\mathcal{H}_{\mbox{\tiny PULLBACK}},$ i.e. it does not assume that the sentence and entities convey the relation separately, on their own. Instead, its basic assumption is that the infix between two entities is the expression of the conveyed relation. As such, if two infixes are similar, the sentences convey similar relations. Furthermore, NER (see the introduction of Chapter 2) is performed on the text instead of simple entity chunking. This means that all entities are tagged with a type such as "organization" and "person." These types strongly constrain the relations through the following assumption:

Assumption $\mathcal{H}_{\text{TYPE}}$: All entities have a unique type, and all relations are left and right restricted to one of these types.

3880
$$\exists \mathcal{T}$$
 partition of $\mathcal{E}: \forall r \in \mathcal{R}: \exists X, Y \in \mathcal{T}: r \bullet \check{r} \cup \mathbf{1}_X = \mathbf{1}_X \, \wedge \, \check{r} \bullet r \cup \mathbf{1}_Y = \mathbf{1}_Y$

This is a natural assumption for many relations; for example, the relation born in is always between a person and a geopolitical entity (GPE).

Given a pair of entities $(e_1, e_2) \in \mathcal{E}^2$, Hasegawa et al. (2004) collect all samples in which they appear and extract a single vector representation from all these samples. This representation is built from the bag of words of the infixes weighted by TF-IDF (term frequency-inverse document frequency). Since a bag of words discards the ordering of the words or entities, Hasegawa et al., "Discovering Relations among Named Entities from Large Corpora" ACL 2004

As a reminder, the infix is the span of text between the two entities in the sentence.

Following Section 1.4.1, \check{r} is the converse relation of r, i.e. the relation with e_1 and e_2 in the reverse order. • is the composition operator and $\mathbf{1}_X$ the complete relation over X. $r \bullet \check{r}$ is the relation linking all the entities which appear as subject $(e_1, on the left hand$ side) of r to themselves. This relation is constrained to be between entities in X. Less relevant to this formula, $r \bullet \tilde{r}$ also links together entities linked by rto the same object.

Here, we assume that the partition $\mathcal T$ is not degenerate and somewhat looks like a standard NER classification output. Otherwise, $\mathcal{T} = \{\mathcal{E}\}$ is a valid partition of \mathcal{E} , and this assumption is tautological.

 $3897 \\ 3898$

3889 the variant of TF-IDF used takes into account the directionality:

From this definition we obtain a representation $\boldsymbol{z}_{e_1,e_2} \in \mathbb{R}^V$ of the pair $(e_1,e_2) \in \mathcal{E}^2$ by taking the value of TF-IDF (w,e_1,e_2) for all $w \in V$. Given two entity pairs, their similarity is defined as follow:

$$\mathrm{sim}(\boldsymbol{e}, \boldsymbol{e}') = \mathrm{cos}(\boldsymbol{z}_{\boldsymbol{e}}, \boldsymbol{z}_{\boldsymbol{e}'}) = \frac{\boldsymbol{z}_{\boldsymbol{e}} \cdot \boldsymbol{z}_{\boldsymbol{e}'}}{\|\boldsymbol{z}_{\boldsymbol{e}}\|\|\boldsymbol{z}_{\boldsymbol{e}'}\|}.$$

Using this similarity function, the complete-linkage clustering algorithm⁴³ (Defays 1977) is used to extract relations classes. Since each pair end up in a single cluster, this assumes $\mathcal{H}_{\text{1-ADJACENCY}}$. Hasegawa et al. (2004) evaluate their method on articles from the New York Times (NYT). They extract relations classes by first clustering all \mathbf{z}_{e_1,e_2} where e_1 has the type person and e_2 has the type GPE, and then by clustering all \mathbf{z}_{e_1,e_2} where both e_1 and e_2 are organizations. By clustering separately different type combinations, they ensure that $\mathcal{H}_{\text{TYPE}}$ is enforced.

They furthermore experiment with automatic labeling of the clusters with the most frequent word appearing in the samples. Apart from the relation prime minister, which is simply labeled "minister" since only unigrams are considered, the labels are rather on point. To measure the performance of their model, they use a classical supervised F_1 where each cluster is labeled by the majority gold relation. Using this somewhat unadapted metric, they reach an F_1 of 82% on person–GPE pairs and an F_1 of 77% on organization–organization pairs. This relatively high score compared to subsequent models can be explained by the small size of their dataset, which is further split by entity type. Furthermore, note that some generic relations such as part of do not follow $\mathcal{H}_{\text{TYPE}}$ and, as such, cannot be captured.

⁴³ The complete-linkage algorithm is an agglomerative hierarchical clustering method also called farthest neighbor clustering. The algorithm starts with each sample in its own cluster then merges the clusters two by two until reaching the desired number of clusters. At each step, the two closest clusters are merged together, with the distance between clusters being defined as the distance between their farthest

2.5.4 Rel-LDA

Rel-LDA (Yao et al. 2011) is a probabilistic generative model inspired by LDA. It works by clustering sentences: each relation defines a distribution over a handcrafted set of sentence features (Section 2.3.4) describing the relationship between the two entities in the text. Furthermore, rel-LDA models the propensity of a relation at the level of the document; thus, it is not strictly speaking a sentence-level relation extractor. The idea behind modeling this additional information is that when a relation such as P413 position played on team appears in a document, other relations pertaining to sports are more likely to appear. Figure 2.14 gives the plate diagram for the rel-LDA model. It uses the following variables:

 \mathbf{f}_i the features of the *i*-th sample, where \mathbf{f}_{ij} is its *j*-th feature \mathbf{r}_i the relation of the *i*-th sample $\mathbf{\theta}_d$ the distribution of relations in the document d ϕ_{rj} the probability of the *j*-th feature to occurs for the relation r α the Dirichlet prior for $\mathbf{\theta}_d$ β the Dirichlet prior for ϕ_{rj}

Yao et al., "Structured Relation Discovery using Generative Models" EMNLP 2011 76 2 Relation Extraction

3943 The generative process is listed as Algorithm 2.4. The learning process uses the expectation-maximization algorithm. In the variational E-step, the relation for each sample r_i is sampled from the categorical distribution: 3945

$$P(r_i \mid \boldsymbol{f}_i, d) \propto P(r_i \mid d) \prod_{j=1}^m P(f_{ij} \mid r_i)$$

where $P(r \mid d)$ is defined by θ_d and $P(f_{ij} \mid r)$ is defined by ϕ_{rj} . In the M-step, the values for θ_d are computed by counting the number of times each relation appears in d and the hyperprior α ; and the value for ϕ_{ri} is computed from the number of co-occurrences of the j-th feature with the relation r and from β .

Yao et al. (2011) evaluate their model on the New York Times by 3956 comparing their clusters to relations in Freebase. However, because of the incompleteness of knowledge bases, they only evaluate the recall on Freebase and use manual annotation to estimate the precision. Even though the original article lacks a significant comparison, subsequent approaches often compare to rel-LDA.

A first limitation of their approach is that given the relation r, the features f are independents. Since the entities are among those features, this means that $P(e_2 \mid e_1, r) = P(e_2 \mid r)$ which is clearly false.

Assumption $\mathcal{H}_{\text{BICLIQUE}}$: Given a relation, the entities are independent of one another: $e_1 \perp \!\!\! \perp e_2 \mid r$. In other words, given a relation, all possible head entities are connected to all possible tail entities.

$$\forall r \in \mathcal{R} : \exists A, B \subseteq \mathcal{E} : r \bullet \breve{r} = \mathbf{1}_A \land \breve{r} \bullet r = \mathbf{1}_B$$

3946

3947 3948

3949

3950

3951

3953

3954

3955

3957

3958

3959

3960

3961

3962

3963

3964

3965

3966

3967

3968

3969

3970

3971

3972

3973

3974

3975

3976

3977

3978

3979

3980

3981

3982

3983

3984

3985

3986 3987

3988 3989

3990

3991

3992

3993

This is a widespread problem with generative models which are inclined to make extensive independence assumptions. Furthermore, generative models have an implicit bias that all observed features are related to relation extraction, even though they might measures other aspect of the sample (style, idiolectal word choice, etc). This might results in the model focusing on features not related to the relation extraction task.

Several extensions of rel-LDA were proposed. Type-LDA (Yao et al. 2011) purpose to model entity types which are latent variables of entity features, themselves generated from the relation variable r, thus softly enforcing $\mathcal{H}_{\text{TYPE}}$. Sense-LDA (Yao et al. 2012) use a LDA-like model for each different dependency path. Clusters for different paths are then merged into relation clusters.

Rel-LDA is an important work in that it proposes a simple evaluation framework; in particular, it introduces the B³ metric to unsupervised relation extraction. However, it predates the advent of neural networks and distributed representations in relation extraction, by which it was bound to be replaced.

Variational Autoencoder for Relation Extraction

Marcheggiani and Titov (2016) were first to propose a discriminative unsupervised relation extraction model. Discriminative models directly solve the inference problem of finding the posterior $P(r \mid x)$. This is in contrast to generative models such as rel-LDA which determine $P(x \mid r)$ and then use Bayes' theorem to compute $P(r \mid x)$ and make a prediction. The model of Marcheggiani and Titov (2016) is closely related to the approach presented in Chapter 3. It is a clustering model, meaning that it produces

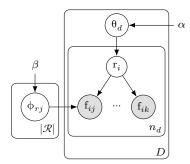


Figure 2.14: Rel-LDA plate diagram. D is the number of documents in the dataset and n_d is the number of samples in the document d. For each sample i, there are several features $\mathbf{f}_{i1}, \mathbf{f}_{i2}, \dots, \mathbf{f}_{im},$ accordingly for each relation r, there are also several feature priors $\phi_{r1}, \dots, \phi_{rm}$, however for simplicity, a single prior is shown here.

algorithm Rel-LDA GENERATION Inputs: α relations hyperprior β features hyperprior Output: F observed features for all relations r do for all features j do Choose $\phi_{rj} \sim \text{Dir}(\beta)$ for all documents d doChoose $\theta_d \sim \text{Dir}(\alpha)$ for all samples i in d do Choose $r \sim \text{Cat}(\theta_d)$ for all features j do Choose $f_{ij} \sim \operatorname{Cat}(\phi_{rj})$ output F

Algorithm 2.4: The rel-LDA generative process. Dir are Dirichlet distributions. Cat are categorical distributions.

Yao et al., "Unsupervised Relation Discovery with Sense Disambiguation' ACL 2012

Marcheggiani and Titov, "Discrete-State Variational Autoencoders for Joint Discovery and Factorization of Relations" TACL 2016

3999

 $4000 \\ 4001$

4002

4003

4004

4005

4006

4007

4008

4010

4011

4012

4013

4014

4015

4016

4017

4018

 $4019 \\ 4020 \\ 4021$

4022

4023

4024

4025

4026

4027

4028

4029

4030

4031

4032

4033

4034

 $4035 \\ 4036$

4037

4038

4039

4040

4041

4042

4043

 $4044 \\ 4045$

4046

4047

4048

4049

4050

clusters of samples where the samples in each cluster all convey the same relation. To do so, it uses a variational autoencoder model (VAE, Kingma and Welling 2014) that we now describe.

Variational Autoencoder The goal of a variational autoencoder is to learn a latent variable z which explains the distribution of an observed variable x. For our problem, the latent variable corresponds to the relation conveyed by the sample x. We assume we know the generative process $P(\boldsymbol{x} \mid \boldsymbol{z}; \boldsymbol{\theta})$, i.e. this process is the "decoder" (parametrized by $\boldsymbol{\theta}$): given the latent variable it produces a sample. However, the process of interest to us is to estimate the latent variable—the relation—from a sample, that is $P(z \mid x; \theta)$. Using Bayes' theorem we can reformulate this posterior as $P(\boldsymbol{x} \mid \boldsymbol{z}; \boldsymbol{\theta}) P(\boldsymbol{z} \mid \boldsymbol{\theta}) / P(\boldsymbol{x} \mid \boldsymbol{\theta})$. However, computing $P(\boldsymbol{x} \mid \boldsymbol{\theta})$ is often intractable, especially when the likelihood $P(x \mid z; \theta)$ is modeled using a complicated function like a neural network. To solve this problem, a variational approach is used: another model Q parametrized by ϕ is used to approximate $P(z \mid x; \theta)$ as well as possible. This approximation $Q(z \mid \theta)$ $x;\phi$) is the "encoder" since it finds the latent variable associated with a sample. The model can then be trained by maximizing the log-likelihood given the latent variable estimated by Q and by minimizing the difference between the latent variable predicted by Q and the desired prior $P(z \mid \theta)$:

$$J_{\text{\tiny ELBO}}(\boldsymbol{\theta}, \boldsymbol{\phi}) = \underset{Q(\boldsymbol{z} \mid \boldsymbol{x}; \boldsymbol{\phi})}{\mathbb{E}} [\log P(\boldsymbol{x} \mid \boldsymbol{z}; \boldsymbol{\theta})] - D_{\text{\tiny KL}}(Q(\boldsymbol{z} \mid \boldsymbol{x}; \boldsymbol{\phi}) \parallel P(\boldsymbol{z} \mid \boldsymbol{\theta})) \quad (2.8)$$

A justification for this objective can also be found in the fact that it's a lower bound of the log marginal likelihood $\log P(\boldsymbol{x}\mid\boldsymbol{\theta})$, hence its name: evidence lower bound (ELBO). The first part of the objective is often referred to as the negative reconstruction loss since it seeks to reconstruct the sample \boldsymbol{x} after it went through the encoder Q and the decoder P. One last problem with the VAE approximation relates to the reconstruction loss, the estimation of the expectation over $Q(\boldsymbol{z}\mid\boldsymbol{x};\boldsymbol{\phi})$ not being differentiable which makes the model—in particular $\boldsymbol{\phi}$ —untrainable by gradient descent. This is usually solved using the reparameterization trick: sampling from $Q(\boldsymbol{z}\mid\boldsymbol{x};\boldsymbol{\phi})$ can often be done in a two steps process: sampling from a simple distribution like $\boldsymbol{\epsilon}\sim\mathcal{N}(0,1)$ then transforming this sample using a deterministic process parametrized by $\boldsymbol{\phi}$. The plate diagram of the VAE is given Figure 2.15 where the model P is marked with solid lines and the variational approximation Q is marked with dashed lines.

Coming back to the model of Marcheggiani and Titov (2016), it is a conditional β -VAE, ⁴⁴ i.e. the whole process is conditioned on an additional variable. Indeed, in their approach, only the entities $e \in \mathcal{E}^2$ are reconstructed, while the sentence $s \in \mathcal{S}$ simply conditions the whole process. The latent variable explaining the observed entities is expected to be the relation conveyed by the sample. The resulting model's plate diagram is given in Figure 2.16. This approach is defined by two models:

The Encoder $Q(\mathbf{r} \mid \boldsymbol{e}, s; \boldsymbol{\phi})$ is the relation extraction model properly speaking. It is defined as a linear model on top of handcrafted features (Section 2.3.4). For each sample, the model outputs a distribution over a predefined number of relations.

The Decoder $P(e \mid r; \theta)$ is a model estimating how likely it is for two entities to be linked by a relation. It is a reconstruction model since

Kingma and Welling, "Auto-Encoding Variational Bayes" ICLR 2014

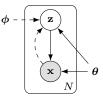


Figure 2.15: VAE plate diagram. N is the number of samples in the dataset.

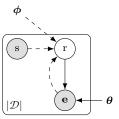


Figure 2.16: Marcheggiani and Titov (2016) plate diagram.

 44 The β in " $\beta\textsc{-VAE}$ " simply indicates that the Kullback–Leibler term in Equation 2.8 is weighted by a hyperparameter β . More details are given in Chapter 3.

78 2 Relation Extraction

the entities e are known and need to be retrieved from the latent relation r sampled from the encoder. It is defined using selectional preferences (Section 1.4.2.1) and RESCAL (Section 1.4.2.2).

Note that to label a sample $(e, s) \in \mathcal{D}$, Marcheggiani and Titov (2016) simply select $\operatorname{argmax}_{r \in \mathcal{P}} Q(r \mid \boldsymbol{e}, s; \boldsymbol{\phi})$, meaning that the decoder is not used during evaluation. Its sole purpose is to provide a supervision signal to the encoder through the maximization of $J_{\mbox{\tiny ELBO}}.$ The whole autoencoder can also be interpreted as being trained by a surrogate task of filling-in entity blanks. This is the interpretation we use in Chapter 3.

For Equation 2.8 to be well defined, a prior on the relations must also be selected; Marcheggiani and Titov (2016) make the following assumption:

Assumption $\mathcal{H}_{\text{UNIFORM}}$: All relations occur with equal frequency.

$$\forall r \in \mathcal{R} \colon P(r) = \frac{1}{|\mathcal{R}|}$$

4051

4052

4053 4054

4055

4056

4057

4058

4059

4060

4061

4062 4063

4064

4065 4066 4067

4068

4069

4070

4071

4072

4073

4074

4075

4076

4077 4078

4079

4080

4081

4082

4084

4092 4093

4094 4095

4096

4097

4098

4099

4100

4101

4102

4104

They evaluate their approach on the New York Times distantly supervised by Freebase. By inducing 100 clusters, they show an improvement of the B^3 F_1 compared to DIRT (Section 2.3.3) and rel-LDA (Section 2.5.4). They also experiment using semi-supervised evaluation (Section 2.5.1) by pre-training their decoder on a subset of Freebase before training their encoder as described above; this additional supervision improves the F_1 by more than 27%. These results were further improved by Yuan and Eldardiry (2021), which proposed to split the latent variable into a relation r and sentence information z, with z conditioned on r and using a loss including the reconstruction of the sentence s from z.

Matching the Blanks 2.5.6

Matching the blanks (MTB, Soares et al. 2019) is an unsupervised method that does not attempt to cluster samples but rather learns a representation of the relational semantics they convey. More precisely, this representation is used to measure the similarity between samples such that 4085 similar samples convey similar relations. As such, it is either evaluated 4086 as a supervised pre-training method (Section 2.5.1) or using a few-shot dataset (Section 2.5.1.2). The MTB article introduces several methods to extract an entity-aware representation of a sentence using BERT; this was discussed in Section 2.3.7. This section focuses on the unsupervised training. As a reminder, we refer to sentence encoder of MTB by the function BERTcoder: $\mathcal{S} \to \mathbb{R}^d$ illustrated Figure 2.7. Given this encoder, MTB defines the similarity between samples as:

$$sim(s, s') = \sigma(BERTcoder(s)^{\mathsf{T}} BERTcoder(s'))$$
 (2.9)

This similarity function can be used to evaluate the model on a fewshot task. Note that this function completely ignores entities identifiers (e.g. Q211539), but can still exploit the entities surface forms (e.g. "Peter Singer") through the sentence $s \in \mathcal{S}$. This model can be used as is, without any training other than the masked language model pre-training of BERT (Section 1.3.4.2) and reach an accuracy of 72.9% on the FewRel 5 way 1 shot dataset.

Soares et al. (2019) propose a training objective to fine-tune BERT for the unsupervised relation extraction task. This objective is called matching Soares et al., "Matching the Blanks: Distributional Similarity for Relation Learning" ACL 2019

4112

4113 4114 4115

4116

4117

4118

4119

4120

4121

4122

4123

4124

4125

 $4126 \\ 4127$

4128

4129 4130

 $4131 \\ 4132$

4133

4134

4135

4136

4137

4138

4139

 $4140 \\ 4141$

4142 4143

4144

4145

 $4146 \\ 4147$

4148

4149 4150

4151

4152

4153

4154

4155

4156

4105 the blanks. It assumes that two sentences containing the same entities con-4106 vey the same relation. This is exactly $\mathcal{H}_{1\text{-ADJACENCY}}$ as given Section 2.3.2. 4107 The probability that two sentences convey the same relation (D = 1) is 4108 taken from the similarity function: $P(D = 1 \mid s, s') = \sin(s, s')$. Given 4109 this, the $\mathcal{H}_{1\text{-ADJACENCY}}$ assumption is translated into the following negative 4110 sampling (Section 1.2.1.3) loss:

$$\mathcal{L}_{\text{MTB}} = \frac{-1}{|\mathcal{D}|^2} \sum_{\substack{(\boldsymbol{e}, s) \in \mathcal{D} \\ (\boldsymbol{e}', s') \in \mathcal{D}}} \delta_{\boldsymbol{e}, \boldsymbol{e}'} \log P(\mathbf{D} = 1 \mid s, s') + (1 - \delta_{\boldsymbol{e}, \boldsymbol{e}'}) \log P(\mathbf{D} = 0 \mid s, s')$$

$$(2.10)$$

This loss is minimized through gradient descent by sampling random positive and negative sentence pairs. These pairs can be obtained by comparing the entity identifier without the need for any supervision.

A problem with this approach is that the BERT coder model can simply learn to perform entity linking on the entities surface forms in the sentences s, thus minimizing Equation 2.10 by predicting whether $\mathbf{e} = \mathbf{e}'$. We want to avoid this since this would only work on samples seen during training and would not generalize to unseen entities. To ensure the model predicts whether the samples convey the same relation from the sentences s and s'alone, blanks are introduced. A special token <BLANK/> is substituted to the entities as follow:

 $\begin{array}{l} \underline{<} \text{BLANK/>}_{e_1}, \text{ inspired by Cale's earlier cover, recorded one of the most acclaimed versions of "} \underline{<} \text{BLANK/>}_{e_2}." \\ \underline{<} \text{BLANK/>}_{e_1}\text{'s rendition of "} \underline{<} \text{BLANK/>}_{e_2}" \text{ has been called "one of the great songs" by Time...} \\ \end{array}$

This is similar to the sample corruption of BERT (Section 1.3.4.2), indeed like BERT, the entity surface forms are blanked only a fraction⁴⁵ of the time so as to not confuse the model when real entities appear during evaluation.

Another problem with Equation 2.10 is that the negative sample space $e \neq e'$ is extremely large. Instead of taking negative samples randomly in this space, Soares et al. (2019) propose to take only samples which are likely to be close to positive ones. To this end, the $e \neq e'$ condition is actually replaced with the following one:

$$|\{e_1, e_2\} \cap \{e_1', e_2'\}| = 1$$

These are called "strong negatives": negative samples that have precisely one entity in common. Negative sampling, especially with strong negatives, leads to another unfortunate assumption:

Assumption $\mathcal{H}_{1 \to 1}$: All relations are one-to-one.

$$\forall r \in \mathcal{R} \colon r \bullet \check{r} \cup \mathbf{I} = \check{r} \bullet r \cup \mathbf{I} = \mathbf{I}$$

Indeed, if a relation is not one-to-one, then there exists two facts e_1 r e_2 and e_1 r e_3 (or respectively with \check{r}); however these two facts form a strong negative pair, therefore as per \mathcal{L}_{MTB} their representations must be pulled away from one another.

Despite these assumptions, MTB showcase impressive results, both as a few-shot and supervised pre-training method. It obtained state-of-theart results both on the SemEval 2010 Task 8 dataset with a macro- $\overrightarrow{F_1}$ of 82.7% and on FewRel with an accuracy of 90.1% on the 5 way 1 shot task.

 45 Soares et al. (2019) blanks each entity with a probability of 70%, meaning that only 9% of training samples have both of their entity surface forms intact.

As a reminder, $\overleftarrow{F_1}$ is the half-directed metric described Section 2.3.1. It is referred to as "taking directionality into account" in the SemEval dataset.

80 2 Relation Extraction

Selfore 4159 2.5.7

4160

4167

4172

4173 4174

4177

4183

4184 4185 4186

4188

4189

4190 4191

4192

4193

4194

4195 4196

4197

4198

4199

4200

4201

4202

4204

4205

4206

4207

4208

4209

4210

4211

4212

Selfore (X. Hu et al. 2020) is a clustering approach similar to the one of 4161 4162 Hasegawa et al. (2004) presented in Section 2.5.3 but using deep neural network models for extracting sentence representations and for grouping 4163 these representations into relation clusters. Since they follow the experi-

mental setup of Simon et al. (2019), which we present in Chapter 3, their results are listed in that chapter. 4166

Selfore uses MTB's entity markers—entity start bertcoder sentence representation. A clustering algorithm could be run to produce relation classes from these representations a la Hasegawa et al. (2004). However, X. Hu et al. (2020) introduce an iterative scheme to purify the clusters. This scheme is illustrated in Figure 2.17 and works by alternatively optimizing two losses \mathcal{L}_{AC} and \mathcal{L}_{RC} .

The first loss \mathcal{L}_{AC} is the clustering loss which comes from DEC (Xie et al. 2016). DEC is a deep clustering algorithm that uses a denoising autoencoder (Vincent et al. 2010) to compress the input. In their case, the input h is the sentence encoded by BERTcoder. The denoising autoencoder is trained layer by layer with a small bottleneck which produces a compressed representation of the sentence z = Encoder(h). This is the space 4179 in which the clustering occurs. For each cluster $j=1,\ldots,K$, a centroid 46 μ_i is learned such that a sentence is part of the cluster whose centroid is the closest to its compressed representation. This is modeled with a Student's t-distribution with one degree of freedom centered around the centroid:

$$q_{ij} = \frac{(1 + \|\boldsymbol{z}_i - \boldsymbol{\mu}_j\|^2)^{-1}}{\sum_k (1 + \|\boldsymbol{z}_i - \boldsymbol{\mu}_k\|^2)^{-1}}$$

To force the initial clusters to be more distinct, a target distribution p is defined as:

$$p_{ij} = \frac{q_{ij}^2 / f_j}{\sum_k q_{ik}^2 / f_k} \tag{2.11}$$

where $f_j = \sum_i q_{ij}$ are soft cluster frequencies. To push Q towards P, a Kullback-Leibler divergence is used:

$$\mathcal{L}_{\text{\tiny AC}} = \text{D}_{\text{\tiny KL}}(\boldsymbol{P} \parallel \boldsymbol{Q}) = \sum_{i=1}^{|\mathcal{D}|} \sum_{j=1}^{K} p_{ij} \log \frac{p_{ij}}{q_{ij}}$$

This loss is minimized by backpropagating to the cluster centroids μ_i and to the encoder's parameters in the DAE. Note that the decoder of the DAE is only used for initializing the encoder such that the input can be reconstructed.

Optimizing \mathcal{L}_{AC} is the first step of Selfore; it assigns a pseudo-label to each sample in the dataset. The second step is to train a classifier to predict these pseudo-labels. The classifier is a simple multi-layer perceptron trained with the usual cross-entropy classification loss, which is called \mathcal{L}_{RC} in Selfore. This loss also backpropagate to the Bertcoder thus changing the sentence representations h. Selfore is an iterative algorithm: changing the h modifies the clustering found by DEC. Thus, the two steps, clustering and classification, are repeated several times until a stable label assignment is found.

The central assumption of Selfore is that Bertcoder already produces a good representation for relation extraction, which, as we saw with the

X. Hu et al., "Selfore: Self-supervised Relational Feature Learning for Open Relation Extraction" EMNLP 2020

Xie et al., "Unsupervised Deep Embedding for Clustering Analysis" ICML

 46 The k-means clustering algorithm is used to initialize the centroids. In practice, the k-means clusters could directly be used as soft labels. However, X. Hu et al. (2020) show that this underperforms compared to refining the clusters with $\mathcal{L}_{\scriptscriptstyle AC}$.

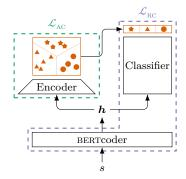


Figure 2.17: Selfore iterative algo-

2.6 Conclusion 81

4213 non-fine-tuned BERTcoder score on FewRel in Section 2.5.6, is rather accu-4214 rate. However, Selfore also assumes $\mathcal{H}_{\text{UNIFORM}}$, i.e. that all relations appear 4215 with the same frequency. This assumption is enforced by \mathcal{L}_{AC} , through the 4216 normalization of the target distribution \boldsymbol{P} by soft cluster frequencies f_j . 47 4217 Indeed, the distribution \boldsymbol{P} is the original distribution \boldsymbol{Q} more concentrated 4218 (because of the square) and more uniform (because of the normalization 4219 by f_j).

The interpretation of the concentration effect in terms of modeling hypotheses is more complex. The variable h is the concatenation of the two entity embeddings. Let's break down the BERTcoder function into two components: $\operatorname{ctx}_1(s)$ and $\operatorname{ctx}_2(s)$. These are simply the two contextualized embeddings of $\operatorname{e1>}$ and $\operatorname{e2>}$ (Section 2.5.6), in other words the function ctx contextualize an entity surface form inside its sentence. When two sentence representations h and h' are close, their pseudo-labels tend to be the same, and thus their relation also tend to be the same. In other words:

Assumption $\mathcal{H}_{\text{CTX}(1-\text{ADJACENCY})}$: Two samples with the same contextualized representation of their entities' surface forms convey the same relation.

$$\forall (s, \boldsymbol{e}, r), (s', \boldsymbol{e}', r') \in \mathcal{D}_{\mathcal{R}} \colon$$

4220

4221

 $4222 \\ 4223$

4224

4225

 $4227 \\ 4228 \\ 4229$

 $4230 \\ 4231$

4232

 $4233 \\ 4234$

4235

4236

4237

4238

4239

4240

4241

 $4242 \\ 4243 \\ 4244$

4245 4246

4247

4248

4249

4250

4251

4252

4253

4254

4255

4256

4258

4259

4260

4261

4262

4263

$$\operatorname{ctx}_1(s) = \operatorname{ctx}_1(s') \wedge \operatorname{ctx}_2(s) = \operatorname{ctx}_2(s') \implies r = r'$$

If we assume BERTcoder only performs entity linking of the entities surface form, then $\operatorname{ctx}_i(s) = e_i$ for i = 1, 2, in this case $\mathcal{H}_{\operatorname{CTX}(1\text{-}\operatorname{ADJACENCY})}$ collapses to $\mathcal{H}_{1\text{-}\operatorname{ADJACENCY}}$, the contextualization inside the sentence s is ignored. On the other hand, if we assume BERTcoder provides no information about the entities and only encode the sentence, then $\operatorname{ctx}_i(s) = s$ for i = 1, 2 and $\mathcal{H}_{\operatorname{CTX}(1\text{-}\operatorname{ADJACENCY})}$ only states that the entity identifiers $e \in \mathcal{E}^2$ should have no influence on the relation. The effective repercusion of $\mathcal{H}_{\operatorname{CTX}(1\text{-}\operatorname{ADJACENCY})}$ lies somewhere half-way between these two extremes.

2.6 Conclusion

In this chapter, we introduced the relation extraction tasks (Section 2.1) and the different supervision schema with which we can tackle them (Section 2.2). As we showed, the development of supervised relation extraction models closely followed the evolution of NLP models introduced in Section 1.3. This is particularly visible in Section 2.3, which follows the progress of sentential relation extraction approaches. Furthermore, the expansion of the scale at which problems are tackled is visible both on the NLP side with the word-level to sentence-level evolution and on the information extraction side with the sentential to aggregate extraction evolution. The aggregate models, which are more aligned with the information extraction field, are presented in Section 2.4. Within these models, we also see the evolution from the simple max-pooling of MIML (Section 2.4.2) toward more sophisticated approaches which model the topology of the dataset more finely (Section 2.4.5).

We limited our presentation of supervised models to those critical to the development of unsupervised models. Several recent approaches propose to reframe supervised relation extraction—and other tasks—as language modeling (Raffel et al. 2020) or question answering (Cohen et al. 2021) tasks. Since these approaches were not explored in the unsupervised setup yet, we omit them from our related work.

⁴⁷ For further details, Xie et al. (2016) contains an analysis of the DEC clustering algorithm on imbalanced MNIST data.

Raffel et al., "Exploring the Limits of Transfer Learning with a Unified Text-to-Text Transformer" JMLR 2020

Cohen et al., "Relation Classification as Two-way Span-Prediction" under review 2021

2 Relation Extraction

Finally, Section 2.5 focused on the specific setup of interest to this thesis: unsupervised relation extraction. This setup is particularly complex due to the discrepancy between the expressiveness of our supervised mod-4270 els and the weakness of the semantic signal we are seeking to extract. As we saw, modeling hypotheses are central to tackling this problem. Early models, including supervised ones, relied on strong hypotheses to facilitate training. However, while supervised models can now use deep neural networks without any hypothesis other than the unbiasedness of their data, unsupervised models still need to rely on strong assumptions.

In the next section, we focus on unsupervised discriminative models, 4277 in particular the VAE model presented in Section 2.5.5. In particular, we 4278 propose better losses for enforcing $\mathcal{H}_{\text{UNIFORM}}$, which avoid problematic de-4279 generate solutions of the clustering relation extraction task.

Chapter 3

 $4332 \\ 4333$

4340

4341

4342

4343

4344

4345

4346

4347

4348

4349

4350

4351

4352

4353

4354

4355

4356

4357

4358

4359

4360

4361

4362

4363

4366

4367

4368

4369

 $4370 \\ 4371$

4372

Regularizing Discriminative Unsupervised Relation Extraction Models

All the works presented thus far follow the same underlying dynamic. There is a movement away from symbolic representations toward distributed ones, as well as a movement away from shallow models toward deeper ones. This can be seen in word, sentence and knowledge base representations (Chapter 1), as well as in relation extraction (Chapter 2). As we exposed in Chapter 2, a considerable amount of work has been conducted on supervised or weakly-supervised relation extraction (Sections 2.3 and 2.4), with recent state-of-the-art models using deep neural networks (Section 2.3.6). However, human annotation of text with knowledge base triplets is expensive and virtually impractical when the number of relations is large. Weakly-supervised methods such as distant supervision (Section 2.2.2) are also restricted to a handcrafted relation domain. Going further, purely unsupervised relation extraction methods working on raw texts, without any access to a knowledge base, have been developed (Section 2.5).

The first unsupervised models used a clustering (Section 2.5.3) or generative (Section 2.5.4) approach. The latter, which obtained state-ofthe-art performance, still makes a lot of simplifying hypotheses, such as $\mathcal{H}_{\text{\tiny BICLIQUE}},$ assuming that the entities are conditionally independent between themselves given the relation. We posit that discriminative approaches can help further expressiveness, especially considering recent results with neural network models. The open question then becomes how to provide a sufficient learning signal to the classifier. The VAE model of Marcheggiani and Titov (2016) introduced in Section 2.5.5 followed this path by leveraging representation learning for modeling knowledge bases and proposed to use an auto-encoder model: their encoder extracts the relation from a sentence that the decoder uses to predict a missing entity. However, their encoder is still limited compared to its supervised counterpart (e.g. PCNN) and relies on handcrafted features extracted by natural language processing tools (Section 2.3.4). These features tend to contain errors and prevent the discovery of new patterns, which might hinder per-

While the transition to deep learning approaches can bring more expressive models to the task, it also raises new problems. This chapter tackles a problem specific to unsupervised discriminative relation extraction

66 And once again I am I will not say alone, no, that's not like me, but, how shall I say, I don't know, restored to myself, no, I never left myself, free, yes, I don't know what that means but it's the word I mean to use, free to do what, to do nothing, to know, but what, the laws of the mind perhaps, of my mind, that for example water rises in proportion as it drowns you and that you would do better, at least no worse, to obliterate texts than to blacken margins, to fill in the holes of words till all is blank and flat and the whole ghastly business looks like what is, senseless, speechless, issueless misery.

— Samuel Beckett, Molloy (1955)

66 Careful! We don't want to learn anything from this.

— Bill Watterson, Calvin and Hobbes (1992)

This chapter is an adaptation of an article published at ACL with some supplementary results:

Étienne Simon et al. (July 2019). "Unsupervised Information Extraction: Regularizing Discriminative Approaches with Relation Distribution Losses". In: Proceedings of the 57th Annual Meeting of the Association for Computational Linguistics. Florence, Italy: Association for Computational Linguistics, pp. 1378–1387. DOI: 10.1 8653/v1/P19-1133. URL: https://www.aclweb.org/anthology/P19-1133

4385

4391

4392 4393

4394

4395

4396

4397 4398

4399

4400 4401

4402

4403

4404

4405

4406

4407 4408 4409

4410 4411 4412

4417

4421 4422

4426

4427

4428

4375 models. In particular, we focus on the VAE model of Section 2.5.5. These models tend to be hard to train because of the way $\mathcal{H}_{\text{UNIFORM}}$ is enforced, expressly, how we ensure that all relations are conveyed the same amount of time. 48 To tackle this issue, we propose two new regularizing losses on the distribution of relations. With these, we hope to leverage the expres-4380 sivity of discriminative approaches—in particular, of deep neural network classifiers—while staying in an unsupervised setting. Indeed, these models are hard to train without supervision, and the solutions proposed at the time were unstable. Discriminative approaches have less inductive bias, but this makes them more sensitive to noise.

⁴⁸ However, this problem can be generalized to how we enforce all relations are conveyed reasonably often.

Indeed, our initial experiments showed that the VAE relation extraction 4386 model was unstable, especially when using a deep neural network relation 4387 classifier. It converges to either of the two following regimes, depending on 4388 hyperparameter settings: always predicting the same relation or predicting a uniform distribution. To overcome these limitations, we propose to use two new losses alongside an entity prediction loss based on a fill-in-theblank task and show experimentally that this is key to learning deep neural network models. Our contributions are the following:

- We propose two RelDist losses: a skewness loss, which encourages the classifier to predict a class with confidence for a single sentence, and a distribution distance loss, which encourages the classifier to scatter a set of sentences into different classes;
- We perform extensive experiments on the usual NYT + FB dataset, as well as two new datasets;
- We show that our RelDist losses allow us to train a deep PCNN classifier and improve the performances of feature-based models.

In this chapter, we first describe our model in Section 3.1 before revisiting the related works pertinent to the experimental setup in Section 3.2. We present our main experimental results in Section 3.3 before studying some possible improvements we considered in Section 3.4.

Model description **3.**I

Our model focuses on extracting the relation between two entities in textual data and assumes that an entity chunker has identified named entities in the text. Furthermore, following Section 2.1, we limit ourselves to binary relations and therefore consider sentences with two tagged entities, 4416 as shown in Figure 3.1. These sentences constitute the set S. We further assume that entity linking was performed and that we have access to entity 4418 identifiers from the set \mathcal{E} . We therefore consider samples from a dataset 4419 $\mathcal{D} \subseteq \mathcal{S} \times \mathcal{E}^2$. From these samples we learn a relation classifier that maps 4420 each sample $x \in \mathcal{D}$ to a relation $r \in \mathcal{R}$. As such, our approach is sentential

To provide a supervision signal to our relation classifier, we follow the 4423 VAE model of Section 2.5.5 (Marcheggiani and Titov 2016). However, the interpretation of their model as a VAE is part of the limitation we observed 4425 and is in conflict with the modifications we introduce. We, therefore, reformulate their approach as a fill-in-the-blank task:

"The $\underline{\operatorname{sol}}_{e_1}$ was the currency of $\underline{?}_{e_2}$ between 1863 and 1985."

Marcheggiani and Titov, "Discrete-State Variational Autoencoders for Joint Discovery and Factorization of Relations" TACL 2016

3.1 Model description 85

To correctly fill in the blank, we could directly learn to predict the missing entity; but in this case, we would not be able to learn a relation classifier. Instead, we first want to learn that this sentence expresses the semantic relation "currency used by" before using this information for a (self-)supervised entity prediction task. To this end, we make the following as-

Assumption $\mathcal{H}_{\text{BLANKABLE}}$: The relation can be predicted by the text surrounding the two entities alone. Formally, using blanked(s) to designate the tagged sentence $s \in \mathcal{S}$ from which the entities surface forms were removed, we can write:

 $r \perp \mathbf{e} \mid blanked(s)$. 4445

4429

4430

4431

4432

4433

4434

4435

4436

4437

4438

4439 4440

4441

4442

4443

4444

4446

4447

4448

4449

4450

4451

4452

4453

4454

4455

4456

4457

4458

4459

4460

4461

4462

4463

4464

4465

4466

4467

4468

4469

4470

4471

4472

4473

4474

4475

4476

4477 4478

4479 4480

Furthermore, since the information between s and blanked(s) is determined by \mathbf{e} , as a corollary of $\mathcal{H}_{\text{BLANKABLE}}$, we have the equivalence $P(\mathbf{r} \mid \mathbf{s}) = P(\mathbf{r} \mid \text{blanked}(\mathbf{s}))$. Using this assumption and the above observation about filling blanked entities, we design a surrogate fill-in-theblank task to train a relation extraction model. This task uses the point of view that a relation is something that allows us to predict e_2 from e_1 and vice versa. Our goal is to predict a missing entity e_{-i} given the predicted relation r and the other entity e_i :

$$P(e_{-i} \mid s, e_i) = \sum_{r \in \mathcal{R}} \underbrace{P(r \mid s)}_{\text{(i) classifier (ii) entity predictor}} \underbrace{P(e_{-i} \mid r, e_i)}_{\text{entity predictor}} \quad \text{for } i = 1, 2, \quad (3.1)$$

where $e_1, e_2 \in \mathcal{E}$ are the two entities identifiers, $s \in \mathcal{S}$ is the sentence mentioning them, and $r \in \mathcal{R}$ is the relation linking them. As the entity predictor can consider either entity, we use e_i to designate the given entity, and $e_{-i} = \{e_1, e_2\} \setminus \{e_i\}$ the one to predict.

The relation classifier $P(r \mid s)$ and entity predictor $P(e_{-i} \mid r, e_i)$ are trained jointly to discover a missing entity, with the constraint that the entity predictor cannot access the input sentence directly. Thus, all the required information must be condensed into r, which acts as a bottleneck. We advocate that this information is the semantic relation between the two entities.

Note that Marcheggiani and Titov (2016) did not make the $\mathcal{H}_{\text{BLANKABLE}}$ hypothesis. Instead, their classifier is conditioned on both e_i and e_{-i} , strongly relying on the fact that r is an information bottleneck and will not "leak" the identity of e_{-i} . This is possible since they use pre-defined sentence representations; this is impossible to enforce with the learned representations of a deep neural network.

In the following, we first describe the relation classifier $P(r \mid s)$ in Section 3.1.1 before introducing the entity predictor $P(e_{-i} \mid r, e_i)$ in Section 3.1.2. Arguing that the resulting model is unstable, we describe the two new RelDist losses in Section 3.1.3.

Unsupervised Relation Classifier

Our model for $P(r \mid s)$ follows the then state-of-the-art practices for supervised relation extraction by using a piecewise convolutional neural network

Figure 3.1: A sentence from Wikipedia where the conveyed relation is "currency used by." In contrast to Figure 2.3, which presented DIPRE's splitin-three-affixes, we do not label the entities surface forms with e_1 and e_2 to avoid confusion with entity identifiers.

Derivation of Equation 3.1:

 $P(e_{-i} \mid s, e_i)$

First introduce and marginalize the latent relation variable r ("sum rule"):

$$= \sum_{r \in \mathcal{R}} P(r, e_{-i} \mid s, e_i)$$

Apply the definition of conditional

$$\begin{aligned} & \text{probability ("product rule"):} \\ & = \sum_{r \in \mathcal{R}} P(r \mid s, e_i) P(e_{-i} \mid r, s, e_i) \end{aligned}$$

Apply the independence $\mathcal{H}_{\text{BLANKABLE}}$ assumption on the first term and our definition of a relation on the second: $= \sum_{r \in \mathcal{R}} P(r \mid s) P(e_{-i} \mid r, e_i)$ Furthermore, by applying the corollary

$$= \sum_{s,\sigma} P(r \mid s) P(e_{-i} \mid r, e_i)$$

$$\begin{aligned} & \text{of } \mathscr{H}_{\text{BLANKABLE}}, \text{ we can write:} \\ & = \sum_{r \in \mathcal{R}} P(r \mid \text{blanked}(s)) P(e_{-i} \mid r, e_i) \end{aligned}$$

4488

4489

4490

4493

4499 4500

4501 4502

4503

4504

4505

4506

4507 4508

4509 4510

4511

4512

4513

4514

4515 4516

4517 4518 4519

4520

4521

4522 4523 4524

4525

4526

4527

4528

4529

4530

4531

4532

45334534

4483 (PCNN, Section 2.3.6, Zeng et al. 2015). Similar to DIPRE's split-in-three-4484 affixes, the input sentence can be split into three parts separated by the two 4485 entities (see Figure 3.1). In a PCNN, the model outputs a representation for 4486 each part of the sentence. These are then combined to make a prediction. Figure 2.6 shows the network architecture that we now describe.

First, each word of s is mapped to a real-valued vector. In this work, we use standard word embeddings, initialized with GloVe^{49} (Section 1.2.1, Pennington et al. 2014), and fine-tune them during training. Based on those embeddings, a convolutional layer detects patterns in subsequences of words. Then, a max-pooling along the text length combines all features into a fixed-size representation. Note that in our architecture, we obtained better results by using three distinct convolutions, one for each sentence 4495 part (i.e. the weights are not shared). We then apply a non-linear function (tanh) and sum the three vectors into a single representation for s. Finally, this representation is fed to a softmax layer to predict the distribution over 4498 the relations. This distribution can be plugged into Equation 3.1. Denoting PCNN our classifier, we have:

$$P(r \mid s) = PCNN(r; s, \phi),$$

where ϕ are the parameters of the classifier. Note that we can use the PCNN to predict the relationship for any pair of entities appearing in any sentence since the input will be different for each selected pair (see Figure 2.6). Furthermore, since the PCNN ignore the entities surface forms, we can have $P(r \mid s) = P(r \mid \text{blanked}(s))$ which is necessary to enforce $\mathcal{H}_{\text{blankable}}$.

Entity Predictor 3.I.2

The purpose of the entity predictor is to provide supervision for the relation classifier. As such, it needs to be differentiable. We follow Marcheggiani and Titov (2016) to model $P(e_i \mid r, e_{-i})$, and use an energy-based formalism, where $\psi(e_1,r,e_2)$ is the energy associated with (e_1,r,e_2) . The probability is obtained as follows:

$$P(e_1 \mid r, e_2) = \frac{\exp(\psi(e_1, r, e_2))}{\sum_{e' \in \mathcal{E}} \exp(\psi(e', r, e_2))},$$
(3.2)

where ψ is expressed as the sum of two standard relational learning models selectional preferences (Section 1.4.2.1) and RESCAL (Section 1.4.2.2):

$$\psi(e_1, r, e_2; \boldsymbol{\theta}) = \underbrace{\boldsymbol{u}_{e_1}^\mathsf{T} \boldsymbol{a}_r + \boldsymbol{u}_{e_2}^\mathsf{T} \boldsymbol{b}_r}_{\text{Selectional Preferences}} + \underbrace{\boldsymbol{u}_{e_1}^\mathsf{T} \boldsymbol{C}_r \boldsymbol{u}_{e_2}}_{\text{RESCAL}}$$

where $U \in \mathbb{R}^{\mathcal{E} \times m}$ is an entity embedding matrix, $A, B \in \mathbb{R}^{\mathcal{R} \times m}$ are two matrices encoding the preferences of each relation of certain entities, \boldsymbol{C} $\mathbb{R}^{\mathcal{R}\times m\times m}$ is a three-way tensor encoding the entities interactions, and the hyperparameter m is the dimension of the embedded entities. The function ψ also depends on the energy functions parameters $\theta = \{A, B, C, U\}$ that we might omit for legibility. RESCAL (Nickel et al. 2011) uses a bilinear tensor product to gauge the compatibility of the two entities; whereas, in the Selectional Preferences model, only the predisposition of an entity to appear as the subject or object of a relation is captured.

Negative Sampling The number of entities being very large, the partition function of Equation 3.2 cannot be efficiently computed. To avoid Zeng et al., "Distant Supervision for Relation Extraction via Piecewise Convolutional Neural Networks" EMNLP 2015

We use the 6B.50d pre-trained word embeddings from https://nlp. stanford.edu/projects/glove/

3.1 Model description 87

4537 the summation over the set of entities, we follow Section 1.2.1.3 and use 4538 negative sampling (Mikolov et al. 2013b); instead of training a softmax 4539 classifier, we train a discriminator which tries to recognize real triplets 4540 (D=1) from fake ones (D=0):

$$P(D = 1 \mid e_1, e_2, r) = \sigma(\psi(e_1, r, e_2)),$$

4543

 $4547 \\ 4548$

4550

 $\begin{array}{c} 4551 \\ 4552 \end{array}$

 $4569 \\ 4570$

 $4575 \\ 4576 \\ 4577$

 $4581 \\ 4582$

 $4583 \\ 4584 \\ 4585$

4544 where $\sigma(x) = 1/(1 + \exp(-x))$ is the sigmoid function. This model is then 4545 trained by generating negative entities for each position and optimizing 4546 the negative log-likelihood:

$$\begin{split} \mathcal{L}_{\text{EP}}(\boldsymbol{\theta}, \boldsymbol{\phi}) &= \underset{\mathbf{r} \sim \text{PCNN}(\mathbf{s}; \boldsymbol{\phi})}{\mathbb{E}} \left[-\log \sigma \left(\psi(\mathbf{e}_1, \mathbf{r}, \mathbf{e}_2; \boldsymbol{\theta}) + b_{\mathbf{e}_1} \right) \right. \\ &\left. -\log \sigma \left(\psi(\mathbf{e}_1, \mathbf{r}, \mathbf{e}_2; \boldsymbol{\theta}) + b_{\mathbf{e}_2} \right) \right. \\ &\left. -\sum_{j=1}^k \underset{\mathbf{e}' \sim \mathcal{U}_{\mathcal{D}}(\mathcal{E})}{\mathbb{E}} \left[\log \sigma \left(-\psi(\mathbf{e}_1, \mathbf{r}, \mathbf{e}'; \boldsymbol{\theta}) - b_{\mathbf{e}'} \right) \right] \right. \\ &\left. -\sum_{j=1}^k \underset{\mathbf{e}' \sim \mathcal{U}_{\mathcal{D}}(\mathcal{E})}{\mathbb{E}} \left[\log \sigma \left(-\psi(\mathbf{e}', \mathbf{r}, \mathbf{e}_2; \boldsymbol{\theta}) - b_{\mathbf{e}'} \right) \right] \right] \end{split}$$

This loss is defined over the empirical data distribution $\mathcal{U}(\mathcal{D})$, i.e. the samples (s, e_1, e_2) follow a uniform distribution over sentences tagged with two entities; and the empirical entity distribution $\mathcal{U}_{\mathcal{D}}(\mathcal{E})$, that is the categorical distribution over \mathcal{E} where each entity is weighted by its frequency in \mathcal{D} . The distribution of the relation r for the sentence s is then given by the classifier PCNN(s; ϕ), which corresponds to the $\sum_{r \in \mathcal{R}} P(r \mid s)$ in Equation 3.1. Following standard practice, during training, the expectation on negative entities is approximated by sampling k random entities following the empirical entity distribution \mathcal{E} for each position.

Biases Following Marcheggiani and Titov (2016), we add a bias for entities to ψ . These biases are parametrized by a single vector $\boldsymbol{b} \in \mathbb{R}^{\mathcal{E}}$. They encode how some entities are more likely to appear than others; as such, the $+\boldsymbol{b}_{e_i}$ appear in \mathcal{L}_{EP} where the $P(e_i \mid r, e_{-i})$ would appear in the negative sampling estimation.

Approximation When $|\mathcal{R}|$ is large, the expectation over $r \sim \text{PCNN}(s; \phi)$ can be slow to evaluate. To avoid computing ψ for all possible relation $r \in \mathcal{R}$, we employ an optimization also used by Marcheggiani and Titov (2016). This optimization is built upon the following approximation:

$$\underset{r \sim \text{PCNN}(s; \pmb{\phi})}{\mathbb{E}}[\log \sigma(\psi(e_1, r, e_2; \pmb{\theta}))] \approx \log \sigma\left(\underset{r \sim \text{PCNN}(s; \pmb{\phi})}{\mathbb{E}}[\psi(e_1, r, e_2; \pmb{\theta})]\right). \eqno(3.4)$$

Since the function ψ is linear in r, we can efficiently compute its expected value over r using the convex combinations of the relation embeddings. For example we can replace the selectional preference of a relation r for a head entity e_1 : $\boldsymbol{u}_{e_1}^\mathsf{T} \boldsymbol{a}_r$ by the selectional preference of a distribution PCNN $(s; \phi)$ for a head entity: $\boldsymbol{u}_{e_1}^\mathsf{T}(\text{PCNN}(s; \phi)^\mathsf{T} \boldsymbol{A})$.

 $4615 \\ 4616$

4639

3.1.3 RelDist losses

Training the classifier through Equation 3.3 alone is very unstable and dependent on precise hyperparameter tuning. More precisely, according to our early experiments, the training process usually collapses into one of two regimes:

- ($\mathcal{P}1$) The classifier is very uncertain about which relation is expressed and outputs a uniform distribution over relations (Figure 3.2);
- $(\mathcal{P}2)$ All sentences are classified as conveying the same relation (Figure 3.3).

In both cases, the entity predictor can do a good job minimizing \mathcal{L}_{EP} by ignoring the output of the classifier, simply exploiting entities' cooccurrences. More precisely, many entities only appear in one relationship with a single other entity. In this case, the entity predictor can easily ignore the relationship r and predict the missing entity—and this pressure is even worse at the beginning of the optimization process as the classifier's output is not yet reliable.

This instability problem is particularly prevalent since the two components (classifier and entity predictor) are strongly interdependent: the classifier cannot be trained without a good entity predictor, which itself cannot take r into account without a good classifier resulting in a bootstrapping problem. To overcome these pitfalls, we developed two additional losses, which we now describe.

Skewness. Firstly, to encourage the classifier to be confident in its output, we minimize the entropy of the predicted relation distribution. This addresses $\mathcal{P}1$ by forcing the classifier toward outputting one-hot vectors for a given sentence using the following loss:

$$\mathcal{L}_{s}(\boldsymbol{\phi}) = \mathbb{E}_{(s,\mathbf{e}) \sim \mathcal{U}(\mathcal{D})} [H(R \mid s, \mathbf{e}; \boldsymbol{\phi})], \qquad (3.5)$$

where R is the random variable corresponding to the predicted relation. Following our first independence hypothesis, the entropy of equation 3.5 is equivalent to $H(R \mid s)$.

Distribution Distance. Secondly, to ensure that the classifier predicts several relations, we enforce $\mathcal{H}_{\text{UNIFORM}}$ by minimizing the Kullback–Leibler divergence between the model prior distribution over relations $P(\mathbf{R} \mid \boldsymbol{\phi})$ and the uniform distribution⁵⁰ over the set of relations $\mathcal{U}(\mathcal{R})$, that is:

$$\mathcal{L}_{D}(\phi) = D_{KL}(P(R \mid \phi) \parallel \mathcal{U}(\mathcal{R})). \tag{3.6}$$

Note that contrary to \mathcal{L}_s , to have a good approximation of $P(R \mid \phi)$, the loss \mathcal{L}_D measures the unconditional distribution over R, i.e. the distribution of predicted relations over all sentences. This addresses $\mathscr{P}2$ by forcing the classifier toward predicting each class equally often over a set of sentences.

To satisfactorily and jointly train the entity predictor and the classifier, we use the two losses at the same time, resulting in the final loss:

$$\mathcal{L}(\boldsymbol{\theta}, \boldsymbol{\phi}) = \mathcal{L}_{EP}(\boldsymbol{\theta}, \boldsymbol{\phi}) + \alpha \mathcal{L}_{S}(\boldsymbol{\phi}) + \beta \mathcal{L}_{D}(\boldsymbol{\phi}), \tag{3.7}$$

where α and β are both positive hyperparameters.

Degenerate distributions:

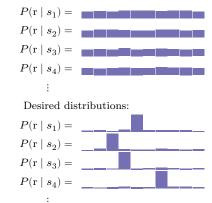


Figure 3.2: Illustration of \mathcal{P} 1. The classifier assigns roughly the same probability to all relations. Instead, we would like the classifier to predict a single relation confidently.

Degenerate distributions:

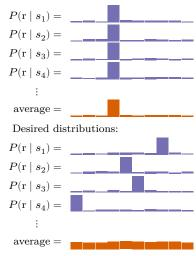


Figure 3.3: Illustration of \mathcal{P} 2. The classifier consistently predicts the same relation. This is clearly visible when taking the average distribution (by marginalizing over the sentences s). Instead, we would like the classifier to predict a diverse set of relations.

50 Other distributions could be used, but in the absence of further information, this might be the best thing to do. See Section 3.5 for a discussion of alternatives. 3.2 Related Work

All three losses are defined over the real data distribution, but in practice, they are approximated at the level of a mini-batch. First, both \mathcal{L}_{EP} and \mathcal{L}_{S} can be computed for each sample independently. To optimize \mathcal{L}_{D} however, we need to estimate $P(\mathbf{R})$ at the mini-batch level and maximize the entropy of the mean predicted relation. Formally, let s_i for $i=1,\ldots,B$ be the i-th sentence in a batch of size B, we approximate \mathcal{L}_{D} as:

$$\sum_{r \in \mathcal{R}} \left(\sum_{i=1}^B \frac{\text{PCNN}(r; s_i)}{B} \right) \log \left(\sum_{i=1}^B \frac{\text{PCNN}(r; s_i)}{B} \right).$$

Learning We optimize the empirical estimation of Equation 3.7, learning the PCNN parameters and word embeddings ϕ as well as the entity predictor parameters and entity embeddings θ jointly.

3.2 Related Work

4645

4646

4647

4651

 $4652 \\ 4653 \\ 4654 \\ 4655$

4656

4657

 $4658 \\ 4659 \\ 4660$

4661 4662

4663

4664

 $4665 \\ 4666$

4667

4668

4669

 $4670 \\ 4671 \\ 4672$

4673

 $4674 \\ 4675$

4676

4677

4678

4679

4680

 $4681 \\ 4682$

4683

4684

4685

4686

4687

4688

4689

4690

4691

4692

4693

4694

4695

The NLP and knowledge base related work is presented in Chapter 1, and the relation extraction related work is presented in Chapter 2. The main approaches we built upon are:

- Distant supervision (Section 2.2.2, Mintz et al. 2009): the method we use to obtain a supervised dataset for evaluation;⁵¹
- PCNN (Section 2.3.6, Zeng et al. 2015): our relation classifier, which
 was the state-of-the-art supervised relation extraction method at the
 time;
- Rel-LDA (Section 2.5.4, Yao et al. 2011): the state-of-the-art generative model we compare to;
- VAE for relation extraction (Section 2.5.5, Marcheggiani and Titov 2016): the overall inspiration for the architecture of our model, with which we share the entity predictor;
- Selfore (Section 2.5.7, X. Hu et al. 2020): an extension of our work, which, alongside their own approach, proposed an improvement of our relation classifier by replacing the PCNN by a BERTcoder.

In this section, we give further details about the relationship between our losses and the ones derived by Marcheggiani and Titov (2016). As a reminder, their model is a VAE defined from an encoder $Q(r \mid \boldsymbol{e}, s; \boldsymbol{\phi})$ and a decoder $P(\boldsymbol{e} \mid r, s; \boldsymbol{\theta})$ as:

$$\mathcal{L}_{\text{VAE}}(\boldsymbol{\theta}, \boldsymbol{\phi}) = \underset{Q(r \mid \boldsymbol{e}, s; \boldsymbol{\phi})}{\mathbb{E}} [-\log P(\boldsymbol{e} \mid r, s; \boldsymbol{\theta})] + \beta \operatorname{D}_{\text{KL}}(Q(r \mid \boldsymbol{e}, s; \boldsymbol{\phi}) \parallel P(r \mid \boldsymbol{\theta}))$$
(3.8)

This is simply a rewriting of the ELBO of Equation 2.8 substituting relation extraction variables to the generic ones. There is however two differences compared to a standard VAE. First, the variable s is not reconstructed, it simply conditions the whole process. Second, the regularization term is weighted by a hyperparameter β . This makes the model of Marcheggiani and Titov (2016) a conditional β -VAE (Higgins et al. 2017; Sohn et al. 2015). The first summand of Equation 3.8 is called the reconstruction loss since it reconstructs the input variable e from the latent variable r and the conditional variable s. Since we followed the same structure for our

The prior of a conditional VAE $P(r \mid \boldsymbol{\theta})$ is usually conditioned on s too. However, this additional variable is not used by Marcheggiani and Titov (2016).

Higgins et al., " β -VAE: Learning Basic Visual Concepts with a Constrained Variational Framework" ICLR 2017 Sohn et al., "Learning Structured Output Representation using Deep Conditional Generative Models" NeurIPS 2015

⁵¹ As explained in Section 2.5.1.1, this is sadly standard in the evaluation of clustering approaches.

4703

4704 4705

4708

4709 4710

4717

4721

4722 4723

4724

47254726

4728

4729

4730

4731

4732

4733

4734

4735

4736

4737

4738

4739

4740 47414742

4743

4744

4745

4746

4747

4748

4749

4752

4699 model, this reconstruction loss is actually \mathcal{L}_{EP} , the difference being in the 4700 relation classifier. We can then rewrite the loss of Marcheggiani and Titov (2016) as: 4701

As explained Section 2.5.5, Q is the VAE's encoder.

$$egin{aligned} \mathcal{L}_{ ext{VAE}}(oldsymbol{ heta},oldsymbol{\phi}) &= \mathcal{L}_{ ext{EP}}(oldsymbol{ heta},oldsymbol{\phi}) + eta \mathcal{L}_{ ext{VAE REG}}(oldsymbol{ heta},oldsymbol{\phi}) \ \mathcal{L}_{ ext{VAE REG}}(oldsymbol{ heta},oldsymbol{\phi}) &= ext{D}_{ ext{KL}}(Q(ext{r} \mid oldsymbol{e};oldsymbol{\phi}) \parallel P(ext{r} \mid oldsymbol{ heta})) \end{aligned}$$

In their work, they select the prior as a uniform distribution over all rela-4706 tions $P(\mathbf{r}\mid \pmb{\theta})=\mathcal{U}(\mathcal{R})$ and approximate $\mathcal{L}_{\text{VAE REG}}$ as follow:

$$\mathcal{L}_{\text{VAE REG}}(\boldsymbol{\phi}) = \underset{(\mathbf{s}, \mathbf{e}) \sim \mathcal{U}(\mathcal{D})}{\mathbb{E}} [-\operatorname{H}(\mathbf{R} \mid \mathbf{s}, \mathbf{e}; \boldsymbol{\phi})]$$

Its purpose is to prevent the classifier from always predicting the same relation, i.e. it has the same purpose as our distance loss \mathcal{L}_{D} . However, its expression is equivalent to $-\mathcal{L}_{s}$, and indeed, minimizing the opposite of our skewness loss increases the entropy of the classifier output, addressing $\mathcal{P}2$ (classifier always outputting the same relation). Yet, using $\mathcal{L}_{\textsc{vae}} = -\mathcal{L}_{\textsc{s}}$ 4716 alone, draws the classifier into the other pitfall $\mathcal{P}1$ (not predicting any relation confidently). In a traditional VAE, $\mathcal{P}1$ is addressed by the recon-4718 struction loss \mathcal{L}_{EP} . However, at the beginning of training, the supervision 4719 signal is so weak that we cannot rely on \mathcal{L}_{EP} for our task. The β weighting 4720 can be decreased to avoid $\mathcal{P}1$, but this would also lessen the solution to $\mathcal{P}2$. This causes a drop in performance, as we show experimentally.

Experiments 3.3

To compare with previous works, we repeat the experimental setup of Marcheggiani and Titov (2016) with the B³ evaluation metric (Bagga and Baldwin 1998). We complemented this setup with two additional datasets extracted from T-REX (Elsahar et al. 2018) and two more metrics commonly seen in clustering task evaluation: V-measure (Rosenberg and Hirschberg 2007) and ARI (Hubert and Arabie 1985). This allows us to capture the characteristics of each approach in more detail.

In this section, we begin by describing the processing of the datasets in Section 3.3.1. We then describe the experimental details of the models we evaluated in Section 3.3.2. Finally, we give quantitative results in Section 3.3.3 and qualitative results in Section 3.3.4 The description of the metrics can be found in Section 2.5.1.1. Appendix C gives further details on the source datasets, their specificities, their sizes and some example of their content when appropriate.

Datasets 3.3.I

As explained in Section 2.5.1, to evaluate the models, we use labeled datasets, the labels being used for validation and testing. The first dataset we consider is the one of Marcheggiani and Titov (2016), which is similar to the one used in Yao et al. (2011). This dataset was built through distant supervision (Section 2.2.2) by aligning sentences from the New York Times corpus (NYT, Section C.5, Sandhaus 2008) with Freebase (FB, Section C.3, Bollacker et al. 2008) facts. Several sentences were filtered out based on features like the length of the dependency path between the two entities, resulting in 2 million sentences with only 41 000 (2%) of them labeled with 3.3 Experiments 91

one of 262 possible relations. 20% of the labeled sentences were set aside for validation; the remaining 80% are used to compute the final results. 4754

We also extracted two datasets from T-REX (Section C.7, Elsahar et 4756 al. 2018), which was built as an alignment of Wikipedia with Wikidata (Section C.8, Vrandečić and Krötzsch 2014). We only consider (s, e_1, e_2) triplets where both entities appear in the same sentence. 52 If a single sentence contains multiple triplets, it appears multiple times in the dataset, each time with a different pair of tagged entities. We built the first dataset DS by extracting all triplets of T-REx where the two entities are linked by a relation in Wikidata. This is the usual distant supervision method. It results in 1189 relations and nearly 12 million sentences, all of them labeled with a relation.

In Wikidata, each relation is annotated with a list of associated surface forms; for example, "shares border with" can be conveyed by "borders," "adjacent to," "next to," etc. The second dataset we built, SPO, only contains the sentences where a surface form of the relation also appears in the sentence, resulting in 763 000 samples (6\% of the unfiltered dataset) and 615 relations. This dataset still contains some misalignment, but it should nevertheless be easier for models to extract the correct semantic relation since the set of surface forms is much more restricted and much more regular.

Baselines and Models 3.3.2

4755

4757

4759

4760

4761

4762

4763

4764

4765

4766

4767

4768

4769

4770

4771

4773

4774 4775

4776 4777

4778

4779

4780

4781

4782

4783 4784

4785

4786 4787

4788 4789

4790

47914792

4793 4794

47954796

4797

4798

4799

4800

4801

4802

4803

We compare our model with three state-of-the-art approaches, two generative rel-LDA models of Yao et al. (2011), the VAE model of Marcheggiani and Titov (2016) and the deep clustering of BERT representations by X. Hu et al. (2020).

The two rel-LDA models only differ by the number of features considered. We use the eight features listed in Marcheggiani and Titov (2016):

- 1. the bag of words of the infix;
- 2. the surface form of the entities;
- 3. the lemma words on the dependency path;
- 4. the POS of the infix words;
- 5. the type of the entity pair (e.g. person-location);
- 6. the type of the head entity (e.g. person);
- 7. the type of the tail entity (e.g. location);
- 8. the words on the dependency path between the two entities.

Rel-LDA uses the first three features, while rel-LDA1 is trained by iteratively adding more features until all eight are used.

To assess our two main contributions individually, we evaluate the PCNN classifier and our additional losses separately. More precisely, we first study the effect of the RelDist losses by looking at the differences between models optimizing $\mathcal{L}_{\text{EP}} + \mathcal{L}_{\text{VAE REG}}$ and the ones optimizing $\mathcal{L}_{\text{EP}} + \mathcal{L}_{\text{S}} + \mathcal{L}_{\text{D}}$ with \mathcal{L}_{EP} being either computed using the relation classifier of Marcheggiani and Titov (2016) or our PCNN. Second, we study the effect of the relation classifier by comparing the feature-based classifier and the PCNN

T-REX provides annotations for whole articles; it should therefore be possible to process broader contexts by defining S as a set of articles. However, in this work, we stay in the traditional sentence-level relation extraction setup.

4812

4813 4814

4815

48164817

4818

4819 4820

4821 4822

4823

4824

4825

4826

4827

4828

4829

4830

4831

4832

4833 4834 4835

4836 4837

4838

4841

4847

4848

4849

4851

4852

4853

4854 4855

4856

4857

4858

4859

4860

4807 trained with the same losses. We also give results for our RelDist losses together with a BERTcoder classifier. This latter combination is evaluated 4809 by X. Hu et al. (2020) following our experimental setup. We thus focus 4810 mainly on four models:

- Linear + $\mathcal{L}_{\text{VAE REG}}$, which corresponds to the model of Marcheggiani and Titov (2016);
- Linear + \mathcal{L}_{S} + \mathcal{L}_{D} , which uses the feature-based linear encoder of Marcheggiani and Titov (2016) together with our RelDist losses;
- PCNN + $\mathcal{L}_{\text{VAE REG}}$, which uses our PCNN encoder together with the regularization of Marcheggiani and Titov (2016);
- PCNN + \mathcal{L}_{S} + \mathcal{L}_{D} , which is our complete model.

All models are trained with ten relation classes, which, while lower than the number of actual relations, allows us to compare the models faithfully since the distribution of gold relations is very unbalanced. For featurebased models, the size of the features domain range from 1 to 10 million values depending on the dataset. We train our models with Adam using L_2 regularization on all parameters. To have a good estimation of P(R) in the computation of \mathcal{L}_{D} , we use a batch size of 100. Our word embeddings are of size 50, entities embeddings of size m = 10. We sample k = 5 negative samples to estimate \mathcal{L}_{EP} . Lastly, we set $\alpha = 0.01$ and $\beta = 0.02$. All three datasets come with a validation set, and following Marcheggiani and Titov (2016), we used it for cross-validation to optimize the B^3 F_1 .

Results 3.3.3

The results reported in Table 3.1 are the average test scores of three runs on the NYT + FB and T-REX SPO datasets, using different random initialization of the parameters—in practice, the variance was low enough so 4840 that reported results can be analyzed. We observe that regardless of the model and metrics, the highest measures are obtained on T-REX SPO, then 4842 NYT + FB and finally T-REX DS. This was to be expected since T-REX SPO was built to be easy, while hard-to-process sentences were filtered out of NYT+FB (Marcheggiani and Titov 2016; Yao et al. 2011). We also observe 4845 that the main metrics agree in general (B³, V-measure and ARI) in most 4846 cases. Performing a PCA on the measures, we observed that V-measure forms a nearly-orthogonal axis to B³, and to a lesser extent ARI. Hence we can focus on B³ and V-measure in our analysis.

We first measure the benefit of our RelDist losses: on all datasets and 4850 metrics, the two models using $\mathcal{L}_{\rm S} + \mathcal{L}_{\rm D}$ are systematically better than the ones using $\mathcal{L}_{\text{VAE REG}}$:

- The PCNN models consistently gain between 7 and 11 points in B³ F_1 from these additional losses;
- The feature-based linear classifier benefits from the RelDist losses to a lesser extent, except on the T-REX DS dataset on which the Linear+ $\mathcal{L}_{ ext{VAE REG}}$ model without the Rel Dist losses completely collapses—we hypothesize that this dataset is too hard for the model given the number of parameters to estimate.

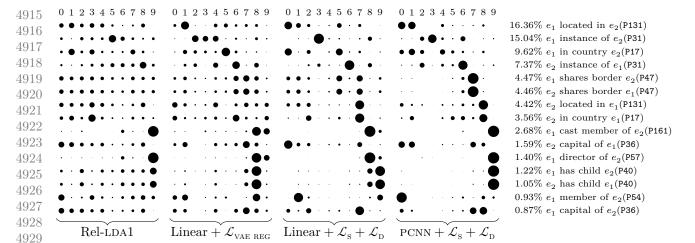
3.3 Experiments 93

Dataset	Model		B^3			V-measure			ARI
Dataset	Classifier	Reg.	$\overline{F_1}$	Prec.	Rec.	$\overline{F_1}$	Hom.	Comp.	Aiti
	rel-LDA		29.1	24.8	35.2	30.0	26.1	35.1	13.3
	rel-LDA1		36.9	30.4	47.0	37.4	31.9	45.1	24.2
	Linear	$\mathcal{L}_{\text{VAE REG}}$	35.2	23.8	67.1	27.0	18.6	49.6	18.7
NYT + FB	PCNN	$\mathcal{L}_{\text{VAE REG}}$	27.6	24.3	31.9	24.7	21.2	29.6	15.7
интьр	Linear	$\mathcal{L}_{_{\mathrm{S}}}+\mathcal{L}_{_{\mathrm{D}}}$	37.5	31.1	47.4	38.7	32.6	47.8	27.6
	PCNN	$\mathcal{L}_{_{\mathrm{S}}}+\mathcal{L}_{_{\mathrm{D}}}$	39.4	32.2	50.7	38.3	32.2	47.2	33.8
	${ m BERTcoder}^{\dagger}$	$\mathcal{L}_{_{\mathrm{S}}}+\mathcal{L}_{_{\mathrm{D}}}$	41.5	34.6	51.8	39.9	33.9	48.5	35.1
	BERTcoder [†]	Selfore [†]	49.1	47.3	51.1	46.6	45.7	47.6	40.3
	rel-LDA		11.9	10.2	14.1	5.9	4.9	7.4	3.9
	rel-LDA1		18.5	14.3	26.1	19.4	16.1	24.5	8.6
	Linear	$\mathcal{L}_{\text{VAE REG}}$	24.8	20.6	31.3	23.6	19.1	30.6	12.6
T-REX SPO	PCNN	$\mathcal{L}_{\text{VAE REG}}$	25.3	19.2	37.0	23.1	18.1	31.9	10.8
1-KEX SPO	Linear	$\mathcal{L}_{\scriptscriptstyle \mathrm{S}} + \mathcal{L}_{\scriptscriptstyle \mathrm{D}}$	29.5	22.7	42.0	34.8	28.4	45.1	20.3
	PCNN	$\mathcal{L}_{_{\mathrm{S}}}+\mathcal{L}_{_{\mathrm{D}}}$	36.3	28.4	50.3	41.4	33.7	53.6	21.3
	${ m BERTcoder}^{\dagger}$	$\mathcal{L}_{\scriptscriptstyle \mathrm{S}} + \mathcal{L}_{\scriptscriptstyle \mathrm{D}}$	38.1	30.7	50.3	39.1	37.6	40.8	23.5
	BERTcoder [†]	Selfore [†]	41.0	39.4	42.8	41.4	40.3	42.5	33.7
	rel-LDA		9.7	6.8	17.0	8.3	6.6	11.4	2.2
	rel-LDA1		12.7	8.3	26.6	17.0	13.3	23.5	3.4
	Linear	$\mathcal{L}_{ ext{VAE REG}}$	9.0	6.4	15.5	5.7	4.5	7.9	1.9
T-REX DS	PCNN	$\mathcal{L}_{_{ ext{VAE REG}}}$	12.2	8.6	21.1	12.9	10.1	18.0	2.9
1-10EX D3	Linear	$\mathcal{L}_{_{\mathrm{S}}} + \mathcal{L}_{_{\mathrm{D}}}$	19.5	13.3	36.7	30.6	24.1	42.1	11.5
	PCNN	$\mathcal{L}_{_{\mathrm{S}}}+\mathcal{L}_{_{\mathrm{D}}}$	19.7	14.0	33.4	26.6	20.8	36.8	9.4
	BERTcoder [†]	$\mathcal{L}_{_{\mathrm{S}}}+\mathcal{L}_{_{\mathrm{D}}}$	22.4	17.6	30.8	31.2	26.3	38.3	12.3
	${ m BERTcoder}^{\dagger}$	$\mathrm{Selfore}^{\dagger}$	32.9	29.7	36.8	32.4	30.1	35.1	20.1

We now restrict to discriminative models based on $\mathcal{L}_{\mathrm{S}}+\mathcal{L}_{\mathrm{D}}$. We note that both relation classifier (Linear and PCNN) exhibit better performances than generative ones (rel-LDA, rel-LDA1) with a difference ranging from 2.5/0.6 (NYT+FB, for Linear/PCNN) to 11/17.8 (on T-REX SPO). However, the advantage of PCNNs over feature-based classifiers is not completely clear. While the PCNN version has a systematically better B³ F_1 on all datasets (differences of 1.9/6.8/0.2 respectively for NYT+FB/T-REX SPO/T-REX DS), the V-measure decreases by 0.4/4.0 on respectively NYT+FB/T-REX DS, and ARI by 2.1 on T-REX DS. As B³ F_1 was used for validation, this shows that the PCNN models overfit this metric by polluting relatively clean clusters with unrelated sentences or degrades well clustered gold relations by splitting them into two clusters.

The Bertcoder classifier improves all metrics consistently, with the sole exception of the V-measure on the T-rex SPO dataset. This can be explained both by the larger expressive power of Bert and by its pretraining as a language model. The Selfore model, which is built on top of a Bertcoder further improves the results on all datasets. Since these results are from a subsequent work (X. Hu et al. 2020), we won't delve too much into details. As mentioned in Section 2.5.7, Selfore is an iterative algorithm; the $\mathcal{H}_{\text{Uniform}}$ assumption is enforced on the whole dataset at once, thus solving $\mathcal{P}2$. While to solve $\mathcal{P}1$, Selfore uses a concentration objective (through the square in the target distribution P in Equation 2.11). While the Bertcoder can replace our PCNN classifier and can be evaluated

Table 3.1: Results (percentage) on our three datasets. The results for rel-LDA, rel-LDA1, Linear and PCNN are our own, while results for BERTcoder and Selfore, marked with † , are from X. Hu et al. (2020). The best results at the time of publication of our article are in **bold**, while the best results at the time of writing are in *italic*.



with our regularization losses, the Selfore algorithm is a replacement for the $\mathcal{L}_{\text{EP}}+\mathcal{L}_{\text{S}}+\mathcal{L}_{\text{D}}$ and can't be use jointly with $\mathcal{L}_{\text{S}}+\mathcal{L}_{\text{D}}.$ In theory, the Selfore algorithm could be used with a linear or PCNN encoder. However, Selfore strongly relies on a good initial representation; such a model would need to be pre-trained as a language model beforehand.

3.3.4 Qualitative Analysis

Since, for our model of interest, all the metrics agree on the T-REX SPO dataset, we plot the confusion matrix of our models in Figure 3.4. Each row is labeled with the gold Wikidata relation extracted through distant supervision. For example, the top left cell of each matrix correspond to the value $P(c(\mathbf{X}) = 0 \mid g(\mathbf{X}) = "e_1 \ located \ in \ e_2")$ using the notation of Section 2.5.1. Since relations are generally not symmetric, each Wikidata relation appears twice in the table, once for each disposition of the entities in the sentence. This is particularly problematic with symmetric relations such as "shares border," which are two different gold relations that actually convey the same semantic relation.

To interpret Figure 3.4, we have to see whether a predicted cluster (column) contains different gold relations—paying attention to the fact that the most important gold relations are listed in the top rows (the top 5 relations account for 50% of sentences). The first thing to notice is that the confusion matrix of both models using our RelDist losses ($\mathcal{L}_{\rm S}+\mathcal{L}_{\rm D}$) are sparser (for each column), which means that our models better separate relations from each other. We observe that Linear + $\mathcal{L}_{\rm VAE\ REG}$ (the model of the model of Marcheggiani and Titov 2016) is affected by the pitfall $\mathcal{P}1$ (uniform distribution) for many gold clusters. The $\mathcal{L}_{\rm VAE\ REG}$ loss forces the classifier to be uncertain about which relation is expressed, translating into a dense confusion matrix and resulting in poor performances. The rel-LDA1 model is even worse and fails to identify clear clusters, showing the limitations of a purely generative approach that might focus on features not linked with any relation.

Focusing on our proposed model, PCNN+ $\mathcal{L}_{\text{S}}+\mathcal{L}_{\text{D}}$ (rightmost figure), we looked at two different mistakes. The first is a gold cluster divided in two (low recall). When looking at clusters 0 and 1, we did not find any recognizable pattern. Moreover, the corresponding entity predictor parameters are very similar. This seems to be a limitation of the distance loss: splitting a large cluster in two may improve \mathcal{L}_{D} but worsen all the evaluation metrics.

Figure 3.4: Normalized confusion matrices for the T-REX SPO dataset. For each model, each of the 10 columns corresponds to a predicted relation cluster, which were sorted to ease comparison. The rows identify Wikidata relations sorted by their frequency in the T-REX SPO corpus (reported as percentage in front of each relation name). The area of each circle is proportional to the number of sentences in the cell. For clarity, the matrix was normalized so that each row sum to 1, thus it is more akin to a ${\bf B}^3$ per-item recall than a true confusion matrix.

3.4 Alternative Models 95

4969 The model is then penalized by the fact that it lost one slot to transmit 4970 information between the classifier and the entity predictor. The second 4971 type of mistake is when a predicted cluster corresponds to two gold ones 4972 (low precision). Here, most of the mistakes seem understandable: "shares 4973 border" is symmetric (cluster 7), "located in" and "in country" (cluster 8) 4974 or "cast member" and "director of" (cluster 9) are clearly related. Note 4975 that other variants are also affected similarly, showing that the problem 4976 of granularity is complex.

3.4 Alternative Models

4977 4978

4979 4980 4981

4982

4983

4984

4985

4986

4987 4988

4989

4990

4991

4992

4993

4994

4995

4996

4997

4998

4999

5000

5001

5002

5003

5004

5005

5006

5007

5008 5009

5010

5011

5014

5015

5018

5019

5020

 $5021 \\ 5022$

In this section, we present some variations we considered during the development of our model. However, we did not manage to obtain satisfactory results with these variants. When possible, we provide an analysis of why we think these variants did not work; keeping in mind that negative results are difficult to certify, poor results might be improved with a better hyperparameter search.

LSTM Relation Classifier Instead of a PCNN, we tried using a deep LSTM (Section 1.3.2.1) for our relation classifier. We never managed to obtain any results with them; the training always collapsed into one of $\mathcal{P}1$ or $\mathcal{P}2$. An LSTM is quite a lot harder to train than a CNN. The representation provided by an LSTM is the result of several non-linear operator compositions, through which it is hard to backpropagate information. On the other hand, with good initialization, the representation extracted by a CNN can be close to its input embeddings (which are pre-trained). Since the training of the entity predictor heavily depends on the relation classifier, it is not surprising that the training fails with an LSTM. The failure of the LSTM to provide a good representation at the beginning of the training procedure pushes the entity predictor to ignore the relation variable r, which therefore does not receive any gradient and thus does not provide any supervision back to the LSTM. Retrospectively, pre-training the sentence representation extractor with a language modeling loss could have overcome this problem. The initial representation would have been good enough for the entity predictor to provide some gradient back to the relation classifier. This is confirmed by the work of X. Hu et al. (2020), who trained a BERT relation classifier with our losses. In the end, what made a PCNN work is its shallowness and the pre-trained GloVe word embeddings.

Gumbel–Softmax Another approach to tackling \mathcal{P} 1 (uniform output) would be to use a discrete distribution for the relation r; instead of marginalizing over all possible relations in Equation 3.3, we would only take the most likely relation. However, taking the maximum would not be differentiable. The Gumbel–softmax technique provides a solution to this problem. Let's call $y_r \in \mathbb{R}$ for $r \in \mathcal{R}$ the unnormalized score assigned to each relation by the PCNN. It can be shown (Gumbel 1954) that sampling from softmax(\boldsymbol{y}) is equivalent to taking $\arg\max_{r \in \mathcal{R}} y_r + G_r$ where G_r are randomly sampled from the Gumbel distribution. Knowing this, Jang et al. (2016) propose to use the following Gumbel–Softmax distribution:

$$\pi_r = \frac{(\exp(y_r) + \mathbf{G}_r) \, / \, \tau}{\sum_{r' \in \mathcal{R}} (\exp(y_{r'}) + \mathbf{G}_{r'}) \, / \, \tau}$$

Jang et al., "Categorical reparameterization with gumbel-softmax" ICLR

5024

5025

5026

5027

5028

5029

5030

5031

5033

5034

5035

5038

5043 5044

5045

5048

5049

5050

5054

5055

5056

5057 5058

5060

5061

5062

5063 5064

5065

5066

5069

5070

5071

5072

5073

\$\mathcal{P}\$1 solution	B^3				ARI			
o i solution	$\overline{F_1}$	Prec.	Rec.	$\overline{F_1}$	Hom.	Comp.	11101	
\mathcal{L}_{S} regularization Gumbel–Softmax		32.2 29.9			32.2 28.3	47.2 40.2		

Table 3.2: Quantitative results of the Gumbel-Softmax model on the NYT + FB dataset. The $\mathcal{L}_{\scriptscriptstyle S}$ solution is used together with $\mathcal{L}_{\scriptscriptstyle \mathrm{D}}$ and a softmax activation, while the Gumbel-Softmax activation is used with $\mathcal{L}_{\scriptscriptstyle \mathrm{D}}$ only. Therefore, the first row reports the same results present in Table 3.1.

This distribution has the advantage of being differentiable, barring the Gumbel variables G_r . Furthermore, when the temperature $\tau > 0$ is close to 1, this distribution looks like a standard softmax output. On the other hand, when the temperature is close to 0, this distribution is closer to a one-hot vector with low entropy. Decreasing the temperature gradually throughout the training process, this should help us solve $\mathcal{P}1$.

Following a grid search, we initially set $\tau = 1$ with an annealing rate 5037 of 0.9 per epoch. Table 3.2 compares the best Gumbel–Softmax results of $\mathcal{L}_{\text{EP}} + \mathcal{L}_{\text{D}}$ with the standard softmax result of $\mathcal{L}_{\text{EP}} + \mathcal{L}_{\text{S}} + \mathcal{L}_{\text{D}}$ discussed above. We do not use \mathcal{L}_{S} with Gumbel–Softmax since both mechanisms seek to 5040 address $\mathcal{P}1$. While the Gumbel–Softmax prevents the model from falling 5041 entirely into $\mathcal{P}1$, it still underperforms compared to the \mathcal{L}_{s} regularization 5042 of our standard model.

Aligning Sentences and Entity Pairs Another model we attempted to train purposes to align sentences and entities. It recombines our PCNN relation classifier with the energy function ψ into a new layout following a relaxation of the $\mathscr{H}_{\text{PULLBACK}}$ assumption.⁵³ In this model, we obtain a distribution over the relations $P(\mathbf{r}_s \mid \text{blanked}(s))$ using a PCNN as described Section 3.1.1, but we also extract a distribution $P(\mathbf{r}_e \mid e)$ using the energy function ψ normalized over the relations $P(r_e \mid e_1, e_2) \propto \exp(\psi(e_1, r_e, e_2)).$ This model clearly assumes $\mathcal{H}_{\text{\tiny PULLBACK}}$ since it extracts a relation from the 5052 entities and from the sentence separately. However, in contrast to other 5053 models assuming $\mathcal{H}_{\text{PULLBACK}}$ (such as DIPRE, Section 2.3.2), we combine the separate relations into a single one to express the fact that a relation is both conveyed by the sentence and the entities:

$$P(\mathbf{r} = r \mid s, \mathbf{e}; \boldsymbol{\theta}, \boldsymbol{\phi}) = P(\mathbf{r}_s = r \mid s; \boldsymbol{\phi}) P(\mathbf{r}_e = r \mid \mathbf{e}; \boldsymbol{\theta})$$
(3.9)

For the final prediction r, the assumption $\mathcal{H}_{\text{PULLBACK}}$ is not made, since it depends both on the sentence and entities. However, Equation 3.9 clearly assumes that r_s and r_e are independent and r does not capture any interaction between s and e. To train this model, we force the two distributions to align by maximizing:

$$\mathcal{L}_{\text{ALIGN}}(\boldsymbol{\theta}, \boldsymbol{\phi}) = -\log \sum_{r \in \mathcal{R}} P(r \mid s, \boldsymbol{e}; \boldsymbol{\theta}, \boldsymbol{\phi}) + \mathcal{L}_{\text{D}}(\boldsymbol{\theta}) + \mathcal{L}_{\text{D}}(\boldsymbol{\phi}). \tag{3.10}$$

Here \mathcal{L}_{s} is not needed since, in order to maximize the pointwise product of two probability mass functions, each distribution must be deterministic on a matching relation, which solves $\mathcal{P}1$.

Table 3.3 gives the results on the NYT + FB datasets and compares them to the fill-in-the-blank model of Section 3.1. The main problem we have with this model is its lack of stability. The average, maximum and minimum given in Table 3.3 are computed over eight runs. Similar results were observed with slightly different setups such as enforcing \mathcal{L}_{D} on the product (r) instead of each distribution separately (r_s and r_e). As we can see, the alignment model sometimes reaches excellent performances

This hypothesis introduced Section 2.2.1 assumes that the relation can be found from the entities alone, and from the relations alone.

For numerical stability, the first term of Equation 3.10 needs to be computed

$$\begin{split} -\log \sum_{r \in \mathcal{R}} P(r \mid s, \boldsymbol{e}; \boldsymbol{\theta}, \boldsymbol{\phi}) = \\ -\log \sum_{r \in \mathcal{R}} \exp(y_r^{(s)} + y_e^{(s)}) \\ +\log \sum_{r \in \mathcal{R}} \exp(y_r^{(s)}) \\ +\log \sum_{r \in \mathcal{P}} \exp(y_r^{(e)}) \end{split}$$

where $\boldsymbol{y}^{(s)}$ and $\boldsymbol{y}^{(e)}$ are the logits used for predicting \mathbf{r}_s and \mathbf{r}_e respectively.

We also attempted (without success) to align the two distribution by minimizing $\mathbf{D}_{\mbox{\tiny JSD}}(\mathbf{r}_s \parallel \mathbf{r}_e).$ Where $\mathbf{D}_{\mbox{\tiny JSD}}$ is the Jensen-Shannon divergence defined as:

$$\begin{split} \mathbf{D}_{\text{JSD}}(\mathbf{r}_s \parallel \mathbf{r}_e) &= \frac{1}{2} \big(\, \mathbf{D}_{\text{KL}}(\mathbf{r}_s \parallel \mathbf{m}) \\ &+ \mathbf{D}_{\text{KL}}(\mathbf{r}_e \parallel \mathbf{m}) \big) \end{split}$$

with
$$P(\mathbf{m}) = \frac{1}{2} \big(P(\mathbf{r}_s) + P(\mathbf{r}_e) \big).$$

3.5 Conclusion 97

Model	B^3			V-measure			ARI
	$\overline{F_1}$	Prec.	Rec.	$\overline{F_1}$	Hom.	Comp.	71101
$\mathcal{L}_{ ext{EP}} + \mathcal{L}_{ ext{S}} + \mathcal{L}_{ ext{D}}$	39.4	32.2	50.7	38.3	32.2	47.2	33.8
$\mathcal{L}_{\scriptscriptstyle ext{ALIGN}}$ average	37.6	30.3	49.7	39.4	33.1	48.8	20.3
ALIGN	41.2	33.6	53.4		36.9	53.1	29.5
$\mathcal{L}_{\scriptscriptstyle ext{ALIGN}}$ minimum	34.5	26.5	49.3	35.9	29.6	45.7	15.3

Table 3.3: Quantitative results of the alignment model on the NYT + FB dataset. The first row reports the same results present in Table 3.1. Eight alignment models were trained, the average scores are given in the second row, while the third and fourth rows report the best and worst model among the eight.

relative to the fill-in-the-blank model. However, this happens rarely, and on average, it performs more poorly according to the B³ and ARI metrics. Its good V-measures scores are nevertheless encouraging.

3.5 Conclusion

5091 5092

5094

In this chapter, we show that discriminative relation extraction models can be trained efficiently on unlabeled datasets. Unsupervised relation extraction models tend to produce impure clusters by enforcing a uniformity constrain at the level of a single sample. We proposed two losses (named RelDist) to effectively train expressive relation extraction models by enforcing the distribution over relations to be uniform—note that other target distributions could be used. In particular, we were able to successfully train a deep neural network classifier that only performed well in a supervised setting so far. We demonstrated the effectiveness of our RelDist losses on three datasets and showcased its effect on cluster purity.

While forcing a uniform distribution with the distance loss \mathcal{L}_{D} might be meaningful with a low number of predicted clusters, it might not generalize to larger numbers of relations. Preliminary experiments seem to indicate that this can be addressed by replacing the uniform distribution in Equation 3.6 with the empirical distribution of the relations in the validation set or any other appropriate law if no validation set is available. This would allow us to avoid the $\mathcal{H}_{\mathrm{UNIFORM}}$ assumption.

All models presented in this chapter make extensive independence assumptions. As inferred in Section 3.4 and shown in subsequent work (X. Hu et al. 2020; Soares et al. 2019), this could be solved with sentence representations pre-trained with a language modeling task. Furthermore, the fill-in-the-blank model is inherently sentence-level. In the next chapter, we study how to build an unsupervised aggregate relation extraction model using a pre-trained BERTcoder.

⁵⁴ In practice, Zipf's law (described in the margin of Section 2.5.2) seems to fit the observed empirical distribution quite well.

Chapter 4

5201

5202

5203

5204

5205

5206

5207

5208

5209

5210

5211

5212

5215

5216

5217

5218

5219

5220

5221

5223

5224

5226

5227

5228

5230

5231

5232

5233

5234

5235

Graph-Based Aggregate Modeling

As we showcase in the last chapter, the relational semantics we are trying to model is challenging to capture in an unsupervised fashion. The information available in each sentence is scarce. To alleviate this problem, we can take a holistic approach by explicitly modeling the relational information at the dataset level, similarly to the aggregate approaches discussed in Section 2.4. The information encoded in the structure of the dataset can be modeled using a graph (Qian et al. 2019). In this chapter, we propose a graph-based unsupervised aggregate relation extraction method to exploit the signal in the dataset structure explicitly.

Since we model dataset-level information, we need to place ourselves in the aggregate setup (Section 2.1) as defined by Equation 2.2. As a reminder, the aggregate setup is in opposition to the sentential setup used in the previous chapter. In the sentential setup, we process sentences independently. In contrast, in the aggregate setup, we consider all the samples $\mathcal{D} \subseteq \mathcal{S} \times \mathcal{E}$ jointly to extract knowledge base facts $\mathcal{D}_{\text{KB}} \subseteq \mathcal{E} \times \mathcal{R}$, without necessarily mapping each individual sample to a fact. We already introduced two aggregate supervised relation extraction approaches relying on graph modeling, label propagation (Section 2.4.1) and EPGNN (Section 2.4.5). The latter uses a spectral graph convolutional network (GCN). GCNs are the main contribution coming from a recent resurgence of interest in graph-based approaches through the use of deep learning methods. It has been shown that these methods share some similarities with the Weisfeiler-Leman isomorphism test (Kipf and Welling 2017). A graph isomorphism test attempts to decide whether two graphs are identical. To this end, it assigns a color to each element, classifying it according to its neighborhood. Coupled with the assumption that sentences conveying similar relations have similar neighborhoods, this closely relates the isomorphism problem to unsupervised relation extraction. However, unsupervised GCNs are usually trained by assuming that neighboring samples have similar representations, completely discarding the characteristic of the Weisfeiler-Leman algorithm that makes it interesting from a relation extraction point of view. In this chapter, we propose alternative training objectives of unsupervised graph neural networks for relation extraction.

In Section 4.1, we see how to extend the definition of a simple graph to model a relation extraction problem. We then provide some statistics on the T-REX dataset in Section 4.2. The results support that large amount of information can be leveraged from topological features for the relation extraction problem. In Section 4.3, we take a quick tour of graph neural

66 C'est même des hypothèses simples qu'il faut le plus se défier, parce que ce sont celles qui ont le plus de chances de passer inaperçues.

66 It is the simple hypotheses of which one must be most wary; because these are the ones that have the most chances of passing unnoticed.

— Henri Poincaré, Thermodynamique (1908)

be seen as only connections, nothing else. We think of a dictionary as the repository of meaning, but it defines words only in terms of other words. I liked the idea that a piece of information is really defined only by what it's related to, and how it's related. There really is little else to meaning. The structure is everything.

— Tim Berners-Lee, Weaving the Web: The original design and ultimate destiny of the World Wide Web by its inventor (1999)

Qian et al., "Graphie: A Graph-Based Framework for Information Extraction" 2019

Kipf and Welling, "Semi-Supervised Classification with Graph Convolutional Networks" ICLR 2017

 $5247 \\ 5248$

 $5260 \\ 5261$

5263

5239 networks (GNN) and the Weisfeiler–Leman isomorphism test. Most GNNs 5240 apply to simple undirected graphs, whereas we need a more complex structure to encode the relation extraction task. While most models, such as 5242 EPGNN, try to adapt the encoding of relation extraction to simple undirected graphs, in Section 4.4, we propose to adapt existing GNN methods to the richer structure needed to fully capture the relation extraction problem. Finally, Section 4.5 presents the experimental results of the proposed approaches.

Notations used in this chapter. A simple undirected graph is defined as a tuple G=(V,E) where V is a set of n vertices and E is a set of m edges. An edge $\{u,v\} \in E$ connects two vertices $u,v \in V$, which are then said to be neighbors. We use $N:V \to 2^V$ to denote the function which associates to each vertex the set of its neighbors $N(u) = \{v \in V \mid \exists \{u,v\} \in E\}$. Alternatively, a graph G can be represented by its adjacency matrix $M \in \{0,1\}^{n \times n}$, with $m_{uv} = 1$ if $\{u,v\} \in E$ and $m_{uv} = 0$ otherwise. A graph is said to encode an adjacency relation on its vertices, which foreshadows the remainder of this chapter.

⁵⁵ In a simple graph, we always have $m \le n(n-1)$ which tightens to $m \le n(n-1)/2$ for undirected ones.

4.1 Encoding Relation Extraction as a Graph Problem

In this section, we describe how to frame the relation extraction problem as a problem on graphs. In particular, we describe the structure of an attributed multigraph which is a generalization of the simple undirected graph defined in the previous paragraph. This structure is needed to model entities linked by multiple relations or sentences since this can't readily be done with a simple graph.

Since a knowledge base relation can be formally defined as a set of entity pairs (Section 1.4.1), we can represent it using a single graph G = (V, E) where V is the set of entities ($V = \mathcal{E}$) and E is the set of pairs linked by the relation ($E \in \mathcal{R}$). However, to encode the relation extraction task on a graph, we need different kinds of edges. We, therefore, use the structure of an attributed⁵⁶ multigraph $G = (\mathcal{E}, \mathcal{A}, \varepsilon, \rho, \varsigma)$ where:⁵⁷

- \mathcal{E} is the set of entities, which corresponds to the vertices of G (indeed $\mathcal{E} = V$),
- \mathcal{A} is the set of arcs, which represent a directed⁵⁸ link (usually a sentence) between two entities (this approximately corresponds to the set of edges E in a simple graph, but can also be seen as equivalent to a supervised set of samples $\mathcal{D}_{\mathcal{R}}$),
- $\varepsilon_1: \mathcal{A} \to \mathcal{E}$ assigns to each arc its source vertex (the entity e_1),
- $\varepsilon_2: \mathcal{A} \to \mathcal{E}$ assigns to each arc its target vertex (the entity e_2),
- $\varsigma: \mathcal{A} \to \mathcal{S}$ assigns to each arc $a \in \mathcal{A}$ the corresponding sentence containing $\varepsilon_1(a)$ and $\varepsilon_2(a)$,
- $\rho: \mathcal{A} \to \mathcal{R}$ assigns to each arc $a \in \mathcal{A}$ the relation linking the two entities conveyed by $\varsigma(a)$.

In this graph, the vertices are entities with an arc linking them for each sentence in which they both appear. Figure 4.1 shows the graph corresponding to the sentences in Table 2.1. Let's call $a \in \mathcal{A}$ the highlighted bottom left arc in Figure 4.1 linking SMERSH to counterintelligence. Applying the above definitions to this arc we have:

The distinction between E and $\mathcal E$ is important. We decided to keep the usual G=(V,E) notation for undirected graphs. However, the multigraph we describe in this section has the set of entities $\mathcal E$ as vertices. This set $\mathcal E$ takes the place of V; despite the similar notation, it has nothing to do with E.

- 56 The term "labeled" is usually reserved for graphs where the domain of attributes is discrete and finite. However the set of possible sentences $\mathcal S$ is not (theoretically) finite.
- ⁵⁷ To be perfectly formal, G should also depend on \mathcal{S} and \mathcal{R} , the codomains of ς and ρ . We omit them for conciseness.
- 58 We use the word edge to refer to a symmetric connection $\{u,v\}$, while arc refers to an asymmetric connection (u,v). Using this nomenclature, an undirected graph has edges while a directed graph has arcs.

• $\varepsilon_1(a) = \text{SMERSH } (\text{Q158363})$

5316

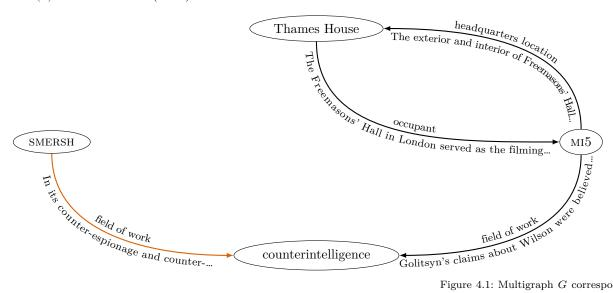
 $5342 \\ 5343$

5346

- $\varepsilon_2(a) = \text{counterintelligence (Q501700)}$
- $\varsigma(a)= {\rm In} \ {\rm its} \ {\rm \underline{counter-espionage}}_{e_1} \ {\rm and} \ {\rm counter-intelligence} \ {\rm roles}, \ {\rm \underline{SMERSH}}_{e_1} \ {\rm appears} \ {\rm to} \ {\rm have} \ {\rm been} \ {\rm extremely} \ {\rm successful} \ {\rm throughout} \ {\rm World} \ {\rm War} \ {\rm II}.$

• $\rho(a) = \text{field of work (P101)}$

Remember that \mathcal{S} is not simply a set of regular sentences but a set of sentences with two tagged and ordered entities.



In the supervised relation extraction task, the set of relations \mathcal{R} is fully known, and ρ is partially known; the goal is to complete ρ . In the unsupervised relation extraction task, \mathcal{R} is unknown, and ρ must be built from the ground up. We can also encode a knowledge base using this structure by removing the associated sentences (i.e. the ς attributes). ⁵⁹

Note that the graph G is directed because most relations and sentences are asymmetric (inverting the two entities changes the meaning). This is the only semantic associated with orientation. In the unsupervised setting, when the graph is not labeled with relations, each arc $u \stackrel{s}{\longrightarrow} v$ has a symmetric arc $u \stackrel{\tilde{s}}{\longleftarrow} v$ where $\tilde{s} \in \mathcal{S}$ is the same sentence as $s \in \mathcal{S}$ with the tags $\underline{}_{e_1}$ and $\underline{}_{e_2}$ inverted.

For ease of notation, let us define the incident function \mathcal{I} associating to each vertex its set of incident arcs $\mathcal{I}(e) = \{a \in \mathcal{A} \mid \varepsilon_1(a) = e \vee \varepsilon_2(a) = e\}$. In other words, \mathcal{I} associates to each entity the set of samples in which it appears. Furthermore, for each relation $r \in \mathcal{R}$, we define the relation graphs $G_{\langle r \rangle} = (\mathcal{E}, \mathcal{A}_{\langle r \rangle}, \varepsilon_1, \varepsilon_2, \rho, \varsigma)$ where $\mathcal{A}_{\langle r \rangle} = \{a \in \mathcal{A} \mid \rho(a) = r\}$ is the set of arcs labeled with relation r. We can then define the out-neighbors $N_{\langle r \rangle}$ and in-neighbors $N_{\langle r \rangle}$ functions on the relation graph $G_{\langle r \rangle}$ as follows:⁶¹

$$\begin{split} N_{\langle \overrightarrow{r} \rangle}(e_1) &= \left\{\,e_2 \in \mathcal{E} \mid \; \exists a \in \mathcal{A} : \varepsilon_1(a) = e_1 \wedge \varepsilon_2(a) = e_2 \wedge \rho(a) = r \,\right\}, \\ N_{\langle \overrightarrow{r} \rangle}(e_1) &= \left\{\,e_2 \in \mathcal{E} \mid \; \exists a \in \mathcal{A} : \varepsilon_2(a) = e_1 \wedge \varepsilon_1(a) = e_2 \wedge \rho(a) = r \,\right\}. \end{split}$$

Using these definitions we can write expressions for the generic neighbors function:

$$\begin{split} N_{\langle r \rangle}(e) &= N_{\overrightarrow{\langle r \rangle}}(e) \cup N_{\overrightarrow{\langle r \rangle}}(e), \\ N(e) &= \bigcup_{r \in \mathcal{R}} N_{\langle r \rangle}(e). \end{split}$$

Figure 4.1: Multigraph G corresponding to the four samples of Table 2.1. For each arc a, its relation $\rho(a)$ is written over the arc, and the beginning of the conveying sentence $\varsigma(a)$ is written under the arc. For ease of reading, surface forms are given instead of numerical identifiers. The highlighted arc corresponds to the example given above.

- 59 Indeed, in this case, the graph is simply a set of entities linked by recapital of lation arcs such as Sanaa → Yemen.
- ⁶⁰ For example, while the notion of sink—a vertex with no outgoing arcs might be of interest to graph theorists, it bears no special meaning in our encoding.
- ⁶¹ Note that the functions we define here are for the open neighborhood. This means that we don't consider a vertex to be its own neighbor.

5350

5351

5352

5353

5354

5355

5356

5357

5358 5359

5365

5366

5369

5370

5371

5372

5373

5374

5376

5377

5378

5379

5380

5381

5382

5383

5384

5385

5386

5388

5389

5392

5393

5394

5395

5396

5397

5347 Finally, we can define the degree of a vertex as its number of neighbors:

$$\deg(e) = |N(e)|,$$

which can be broken down into in-degree and out-degree using in-neighbors and out-neighbors.

Using these notations we can reformulate modeling assumptions such as $\mathcal{H}_{\text{BICLIQUE}}$ (Section 2.5.4), $\mathcal{H}_{\text{1-ADJACENCY}}$ (Section 2.3.2) and $\mathcal{H}_{1 \to 1}$ (Section 2.5.6). For example, the hypothesis $\mathcal{H}_{\text{BICLIQUE}}$ draw its name from the fact that for all relation $r \in \mathcal{R}$, the relation graph $G_{\langle r \rangle}$ is assumed to be a biclique.⁶² This is especially of interest to study matching the blanks (MTB, Section 2.5.6). It can be analyzed using the following graph:

$$e_3 \stackrel{r_3}{\longleftarrow} e_1 \stackrel{r_1}{\underbrace{\qquad}} e_2$$

MTB makes two main assumptions: $\mathcal{H}_{1-\text{ADJACENCY}}$ and $\mathcal{H}_{1\to 1}$. In the above graph, $\mathcal{H}_{1-\text{ADJACENCY}}$ implies that r_1 and r_2 should be the same, while $\mathcal{H}_{1\to 1}$ implies that r_3 should be different from r_1 and r_2 . From this simple example, we can also see that MTB training is 1-localized, which means that it only exploits the fact that two samples are direct neighbors. ⁶³ In contrast, a sentential approach is 0-localized; it completely ignores other samples. This is actually the case of MTB during evaluation. The same problem plagues the fill-in-the-blank model of Chapter 3; while training is influenced by the direct neighbors (through the entity embeddings), when classifying an unknown sample, its neighbors are ignored. The goal of this chapter is to consider larger neighborhoods both for training unsupervised models and for making predictions with them.

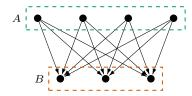
4.2 Preliminary Analysis and Proof of Principle

In this section, we want to ensure the soundness of graph-based approaches by providing some statistics about a large relation extraction dataset. In particular, we start by building an attributed multigraph as described in Section 4.1. We focus on T-REX (Section C.7, Elsahar et al. 2018), an alignment (Section 2.2.2) of Wikipedia with Wikidata. This dataset has the advantage of being both large and publicly available. Note that the graph we analyze in this section is not a knowledge base. Each arc is both labeled with a relation and attributed with a sentence. The fact that several arcs are incident to a vertex does not necessarily imply that the corresponding entity is linked by several relations, only that it was mentioned multiple times.

Figure 4.2 shows the distribution of vertices' degrees in the graph associated with T-REX. The first thing we can notice about this graph is that it is scale-free. This means that a random vertex $v \in \mathcal{E}$ has degree $\deg(v) = k$ with probability $P(k) \propto k^{-\gamma}$ for a parameter γ which depends on the graph. In other words, the distribution of degrees follows a power law. In a scale-free graph, a lot of vertices have few neighbors. In contrast, the distribution of degrees in a random Erdős–Rényi graph⁶⁴ is expected to follow a binomial distribution. Scale-free graphs occur in a number of

Since we mention several hypotheses, we take this opportunity to remind the reader that all assumptions are detailed in Appendix B.

⁶² A biclique is a *complete bipartite* graph. Its vertices can be split into two sets $A, B \subseteq \mathcal{E}$ such that each vertex in A is linked to all vertices in B. For example:



⁶³ Here we use *neighbors* as in "arcneighbors." This is a relation between two arcs sharing a common endpoint. Arc-neighbors are simple neighbors in the line graph described in Section 4.4.1.

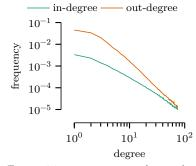


Figure 4.2: T-REX vertices degree distribution. The lines give the frequency of vertices with the given in- and outdegree in the dataset. Note that both axes are log-scaled. This plot was cut at a degree of 75, which corresponds to a minimum frequency of 10^{-5} out of a total of 19392185 arcs. In reality, the vertex with the maximum degree is "United States of America" ${\tt Q30}$ with an in-degree of $1\,522\,224.$ The asymmetry between the distribution of in-degrees and out-degrees can be explained by the fact that knowledge bases prefer to encode many-to-one relations instead of their one-to-many converse.

64 There are several different ways to sample random graphs; the Erdős–Rényi model is one of them. In this model, arcs are incrementally added between two uniformly chosen vertices. In contrast, if vertices with already high degrees are selected more often (the Barabási–Albert model), the resulting graph is scale-free.

5416

5417

5418 5419

5420

5421

5422

5423

5424

5425

5426

5427

5428

5429

5430

5431

5432

5433

5434

5435 5436 5437

5438

5439

5440

5441

5442

5443

5444

5445

5446

5447

5448

5449

5450

5451

5401 contexts, such as social networks and graphs of linked web pages. Most unsupervised relation extraction datasets and knowledge bases should be expected to be scale-free. This needs to be kept in mind when designing graph-processing algorithms for relation extraction. Indeed most vertices have a small neighborhood, so we might be tempted to take neighbors of neighbors carelessly. However, scale-free graphs have a very small diame $ter^{65} D \in O(\log \log n)$. This means that we can quickly reach most vertices following a small number of arcs. This is in part due to the fact that some 5408 vertices have very high degree, for example in T-REX, the vertex "United States of America" Q30 is highly connected with deg(Q30) = 1697334. In particular, this implies that by considering neighbors of neighbors, we 5411 quickly need to consider the whole graph; this is particularly problematic 5412 for graph convolutional networks described in Section 4.3. 5413

We now come to the main incentive for taking a graph-based approach 5415 to the unsupervised relation extraction task:

Hypothesis: In the relation extraction problem, we can get additional information from the neighborhood of a sample.

To test this hypothesis, we compute statistics on the distribution of neighbors. However, as we just saw, the support of this distribution is of high dimension. Hence, we look at the statistics of paths in our multigraph.⁶⁶ As a graph theory reminder, we can formally define a path as follows:

- A walk on length n is a sequence of arcs $a_1, a_2, \dots, a_n \in \mathcal{A}$ such that $\varepsilon_2(a_{i-1}) = \varepsilon_1(a_i)$ for all $i = 2, \dots, n$.
- A trail is a walk with $a_i \neq a_j$ for all $1 \leq i < j \leq n$ (arcs do not repeat). In practice this means that (s, e) do not repeat. It is not a statement about relations conveyed by these arcs; it is entirely possible that for some i, j we have $\rho(a_i) = \rho(a_j)$.
- A path is a trail with $\varepsilon_1(a_i) \neq \varepsilon_1(a_j)$ for all $1 \leq i < j \leq n$ (vertices do not repeat).

It is also possible to base these definitions on open walks, which are walks where $\varepsilon_1(a_1) \neq \varepsilon_2(a_n)$ (the walk does not end where it started). We base the discussion of this section around the following random path:

$$\mathbf{e}_1 \xrightarrow{\quad \mathbf{r}_1 \quad \mathbf{e}_2 \quad \mathbf{r}_2 \quad \mathbf{e}_3 \quad \mathbf{e}_3 \quad \mathbf{e}_4,$$

Using these definitions, we can restate our hypothesis. In this path, we expect $r_2 \not\perp r_1$ and $r_2 \not\perp r_3$. However, enumerating all possible paths in a graph with n = 2819966 vertices and m = 19392185 arcs is not practical.

To approximate path statistics, we turn to sampling. However, uniformly sampling paths is not straightforward. As a first intuition, to uniformly sample a path of length 1—that is, an arc—we can use the following procedure:

- 1. Sample an entity e_1 weighted by its degree, $e_1 \sim \operatorname{Cat}(\mathcal{E}, e \mapsto \deg(e) / 2m)$
- 2. Uniformly sample an arc incident to the entity e_1 . $a \sim \mathcal{U}(\mathcal{I}(e_1))$

The first vertex we select must be weighted by how many paths start there, and since paths of length 1 are arcs, we weight each vertex by its degree.⁶⁷ If we want to sample paths of length 2, the first vertex must be selected according to the number of paths of length 2 starting there. Then the second vertex is selected among the neighbors of the first weighted by the number of paths of length 1 starting there, etc.

⁶⁵ The diameter of a graph is the length of the longest shortest-path:

$$D = \max_{u,v \in \mathcal{E}} \delta(u,v),$$

where $\delta(u, v)$ is the length of the shortest path from u to v.

 66 Paths of length k are in a domain of size $|\mathcal{R}|^k$, whereas neighbors are in a domain of size $|\mathcal{R}|^{\Delta(G)}$ with $\Delta(G)$ designating the maximum degree in G. By studying paths of length 3, we are effectively studying a subsampled neighborhood of the central arc.

The symbol ⊥ is used to mean "not independent":

$$a \not\perp b \iff P(a, b) \neq P(a)P(b)$$

 $Cat(\mathcal{E}, f)$ refers to the Categorical distribution over the set \mathcal{E} where the probability of picking $e \in \mathcal{E}$ is f(e). The 2m appears from the normalization factor $\sum_{e \in \mathcal{E}} \deg(e) = 2m$.

 67 To give an intuition, we can also think of what would happen if we chose both the entity and incident arc uniformly. An arc that links two entities otherwise unrelated to any other entities is likely to be sampled since sampling any of its two endpoints as e_1 would guarantee we select this arc. On

5482

5484

54855486

5487

5488

5489

5491

5492

5493

5494

5495

5496

5497

5499

5500 5501

5502 5503

5504

5505

5506

5507

5508

```
algorithm Path Counting
5455
                         Inputs: G = (\mathcal{E}, \mathcal{A}, \boldsymbol{\varepsilon}, \boldsymbol{\rho}, \boldsymbol{\varsigma}) relation multigraph
5456
                                      k paths length
5457
                         Output: C relation paths counter
5458
5459
                         > Initialization
                                                                                                             \triangleleft
5460
                         C \leftarrow \text{new counter } \mathcal{R}^k \to \mathbb{R} \text{ initialized at } 0
5461
                         > Main Loop
                                                                                                             \triangleleft
5462
                         loop
5463
                               \triangleright Initialize the importance weight with \mathcal{W}^k
                                                                                                             \langle 1
5464
                               w \leftarrow (\mathbf{1}^\mathsf{T} \boldsymbol{M}^k \mathbf{1})^{-1}
                                                              \triangleright M is the adjacency matrix
5465
                               Initialize empty walk a = ()
5466
                               Sample v \sim \mathcal{U}(\mathcal{E})
5467
                               w \leftarrow n \times w \triangleright Update \ w \ following \ the \ sampling \ of \ v
5468
                               for i=1,\ldots,k do
5469
                                    Sample x \sim \mathcal{U}(\mathcal{I}(v))
5470
                                                                             \triangleright Accumulate 1 / \mathcal{F}^k
                                    w \leftarrow w \times \deg(v)
5471
                                                                 \triangleright Continue with \varepsilon(x) \setminus \{v\}
                                    if \varepsilon_1(x) = v then
5472
                                         Append x to \boldsymbol{a}
5473
                                         v \leftarrow \varepsilon_2(x)
5474
                                    else
5475
                                         Append \check{x} to \boldsymbol{a}
5476
                                         v \leftarrow \varepsilon_1(x)
5477
                               if a is a path then
                         5478
                                                                    \triangleright Take the relations of a
5479
5480
```

the other hand, an arc whose both endpoints have high degrees has little chance of being sampled since even if one of its endpoints is selected as e_1 in the first step, the arc is unlikely to be selected in the second step.

Algorithm 4.1: Path counting algorithm. The higher the number of iterations of the main loop, the more precise the results will be. In our experiments, we used one billion iterations. The inner for loop builds the walk \boldsymbol{a} . If it is a correct path, the relation type of the path is added to the counter with importance weight w. For numerical stability, we actually compute w in log-space. The initial factor $n = |\mathcal{E}|$ in w comes from the preceding uniform sampling of v from \mathcal{E} , which is part of the computation of \mathcal{F}^k .

⁶⁸ A functional complexity class at least as hard as NP-complete.

Other approximations of path

counting exist (Roberts and Kroese

2007), but the approach we propose is

particularly suited to our multigraph.

In particular, the shape parameter γ

of our degree distribution is relatively

small, which produces a large number

of outliers. Our importance-sampling-

Sadly enough, counting paths is #P-complete⁶⁸ (Valiant 1979) so we must rely on the regularity of our graph and turn to approximate algorithms. We propose to use the number of walks as an approximation of the number of paths. ⁶⁹A classical result on simple graphs G = (V, E) is that the powers of the adjacency matrix M count the number of walks between pairs of vertices. For any two vertices $u, v \in V$, the value m_{uv}^k —to be interpreted as $(\mathbf{M}^k)_{uv}$ —is the number of walks of length k from u to v. In the case of our multigraph, if we wish to count walks, the adjacency 5490 matrix should contain the number of arcs—that is, the number of walks of length 1—between vertices.

We could then build a Monte Carlo estimate by following the naive procedure above of sampling vertices one by one according to the number of walks starting with them. Let's call \mathcal{W}^k this distribution over walks of length k. Sampling from \mathcal{W}^k is particularly slow since it involves sampling from a categorical distribution over thousands of elements. Since we only want to evaluate a (counting) function over an expectation $\mathbb{E}_{\boldsymbol{a}\sim\mathcal{W}^k},$ we can instead perform importance sampling. We use the substitute distribution \mathcal{F}^k that uniformly selects a random neighbor at each step. To make this trick work, we only need to compute the importance weights $\frac{\mathcal{W}^k(a)}{\mathcal{F}^k(a)}$ for all walks $\boldsymbol{a} \in \mathcal{A}^k$. Since \mathcal{W}^k is the uniform distribution over all walks, it is constant $\mathcal{W}^k(\boldsymbol{a}) = (\mathbf{1}^\mathsf{T} \boldsymbol{M}^k \mathbf{1})^{-1}$. On the other hand $\mathcal{F}^k(\boldsymbol{a})$ can be trivially computed as the product of inverse degrees of a_i . The resulting counting procedure is listed as Algorithm 4.1. We still need to reject non-paths at the end of the main loop. Note that this algorithm is not exact since the importance weights w are computed from the number of walks, not paths.

based approach allows us to reduce the variance of the frequency estimations.

Using this algorithm on one billion samples from T-REX, we find that

4.3 Related Work

5510	Frequency	Relation path					
5511	Trequency	Surface forms	Identifiers				
5512 5513	54.657‰	$country \bullet diplomatic relation \bullet \widecheck{country}$	P17 • P530 • P17				
5514	31.696%	$country \bullet diplomatic relation \bullet \widetilde{citizen}$ of	P17 • P530 • P27				
5515	6.680%	$country \bullet shares border with \bullet \widetilde{citizen} of$	P17 • P47 • P27				
5516	0.013%	$country \bullet seceded from \bullet \widetilde{citizen} \ of$	P17 • P807 • P27				
5517	9.445%	$sport \bullet \widetilde{sport} \bullet \widetilde{member\ of_{\operatorname{ST}}}$	P641 • P641 • P54				
5518 5519	10^{-6} %0	$sport \bullet industry \bullet member of_{ST}$	P641 • P452 • P54				

the most common paths of length three are related to geopolitical relations, 70 see Table 4.1. Let us now turn to statistics that could help relation extraction models. To showcase the dependency between a sample's relation \mathbf{r}_2 and its neighbors \mathbf{r}_1 and \mathbf{r}_3 , we investigate the distribution $P(\mathbf{r}_2 \mid \mathbf{r}_1, \mathbf{r}_3)$. In other words, given a sample, we want to see how its relation is influenced by the relations of two neighboring samples.

The first value we can look at is the entropy 71 H(r₂ | r_1, r_3). For example, in the case of $r_1 = sport$ and $r_3 = \underbrace{member\ of_{\mathrm{ST}}}$, all observed values of r_2 are given in Table 4.1. All of them were \underbrace{sport} with the exception of a single path, which means that H(r₂ | r_1, r_3) ≈ 0 . In other words, if we are given a sample $(s, e) \in \mathcal{D}$ and we suspect another sentence containing e_1 to convey \underbrace{sport} and another containing e_2 to convey $\underbrace{member\ of_{\mathrm{ST}}}$, we can be almost certain that the sample (s, e) conveys \underbrace{sport} .

To measure this type of dependency at the level of the dataset, we can look at the following value:

$$D_{KL}(P(r_2 | r_1, r_3) \parallel P(r_2))$$

The Kullback–Leibler divergence is also called the *relative entropy*. Indeed, $D_{\text{KL}}(P \parallel Q)$ can be interpreted as the additional quantity of information needed to encode P using the (suboptimal) entropy encoding given by Q. If this value is 0, it means that no additional information was provided by r_1 and r_3 . When marginalizing over all possible contexts r_1 , r_3 , we obtain the mutual information between the relation of a sample r_2 and the relation of two of its neighbors. On T-REX, we observe:

$$I(r_2; r_1, r_3) \approx 6.95 \text{ bits}$$

In other words, we can gain 6.95 bits of information simply by modeling two neighbors (one per entity). These 6.95 bits can be interpreted as the number of bits needed to perfectly encode \mathbf{r}_2 given $\mathbf{r}_1,\,\mathbf{r}_3$ (the conditional entropy $\mathbf{H}(\mathbf{r}_2\mid\mathbf{r}_1,\mathbf{r}_3)\approx 1.06$ bits) substracted from the number of bits needed to encode \mathbf{r}_2 without looking at its neighbors (the cross-entropy $\mathbb{E}_{r_1,r_3}[\mathbf{H}_{P(\mathbf{r}_2)}(\mathbf{r}_2\mid r_1,r_3)]\approx 8.01$ bits). To other words, most of the uncertainty about the relation of a sample can be removed by looking at the relations of two of its neighbors.

4.3 Related Work

In the previous section, we show that the attributed multigraph encoding we introduced in Section 4.1 can help us leverage additional information for the relation extraction task. In this section, we present the existing Table 4.1: Frequencies of some paths of length 3 in T-REX. The first column gives the approximate per mille frequency of paths with the given type. It is computed as the importance weight attributed to the path by the counter C in Algorithm 4.1 divided by the sum of all importance weights in C. We use $_{\rm ST}$ as an abbreviation of "sport team." The path in the first row is the most frequent one in the dataset; other paths were selected for illustrative purposes. The last path was sampled a single time with an importance weight of 0.80

⁷⁰ This is not surprising as most general knowledge datasets are dominated by geopolitical entities and relations.

 71 This is not a conditional entropy. The context relations r_1 , r_3 are fixed; they correspond to elementary events, not random variables (as shown by the fact that they are italicized, not upshape).

As a reference for the remainder of this section, the distribution of relation in T-REX has an entropy of $H(r) \approx 6.26$ bits. This is for a domain of $|\mathcal{R}| = 1.316$ relations.

To give a first intuition of what this value represents, we take once again the trivial example of $r_1 = sport$ and $r_3 = \underbrace{member\ of}_{ST}$. In this case, $D_{KL}\ (P(r_2 \mid r_1, r_3) \parallel P(r_2)) \approx 5.47$ bits. This is due to the fact that encoding r_2 given its neighbors necessitates close to 0 bits (as shown in Table 4.1, r_2 almost always takes the value \underbrace{sport}) but encoding \underbrace{sport} among all possible relations in $\mathcal R$ necessitates 5.47 bits (which is a bit less than most relations since \underbrace{sport} commonly appears in T-REx).

⁷² We denote the cross-entropy by $H_Q(P) = -\mathbb{E}_P[\log Q]$.

5568

5569

5570

5571

5572

5573

5574

5577

5578

5579

5580

5581

5582

5584

5585

5586

5587

5588

5589

5590

5592

5594

5595

5596

5597

5600

5601

5602 5603

56045605

5606

5609

5610

5611

5612

5613

5614

5563 framework for computing distributed representations of graphs. In most 5564 cases, these process simple undirected graphs G = (V, E). Still, these 5565 methods are applicable to our relation extraction multigraph with some 5566 modifications, as shown in Sections 4.3.4 and 4.4.

The use of graphs in deep learning has seen a recent surge of interest over the last few years. This produced a set of models known as graph neural networks (GNN) and graph convolutional networks (GCN).⁷³ While the first works on GNN started more than twenty years ago (Sperduti and Starita 1997), we won't go into a detailed historical review, and we exclusively focus on recent models. Note that we already presented an older graph-based approach in Section 2.4.1, the label propagation algorithm. We also discussed EPGNN in Section 2.4.5, which is a model built on top 5575 of a GCN. We further draw parallels between EPGNN and our proposed approach in Section 4.4.1.

The thread of reasoning behind this section is as follows:

- We present the "usual" way to process graphs (Sections 4.3.1–4.3.4).
- We present the theory behind these methods (Section 4.3.5).
- We show how this theoretical background can help us design a new approach specific to the unsupervised relation extraction task (Section 4.4).

5583 In this related work overview, we mainly describe algorithms working on standard G = (V, E) graphs, not the labeled multigraphs of Section 4.1, with the exception of Section 4.3.4. We start by quickly describing models based on random walks in Section 4.3.1; these are spatial methods which serve as a gentle introduction to the manipulation of graphs by neural networks. Furthermore, they were influential in the development of subsequent models and in our preliminary analysis with computation of path statistics (Section 4.2), which allows us to draw parallels with more modern approaches. We then introduce the two main classes of GCN—which consequently are also the two main classes of GNN—used nowadays: spec-5593 tral (Section 4.3.2) and spatial (Section 4.3.3). Apart from the few works mentioned in Chapter 2, GNNs were seldom used for relation extraction. We, therefore, focus on the evaluation of GNN on an entity classification task, which while different from our problem, works on similar data. In Section 4.3.4, we describe models designed to handle relational data in a knowledge base, in particular R-GCN. We close this related work with a presentation of the Weisfeiler-Leman isomorphism test in Section 4.3.5; it serves as a theoretical motivation behind both GCNs and our proposed approach.

 73 The term GCN is used with different meanings by various authors. GCNs are always GNNs, but the reverse is not true. However, in practice, the GNNs we describe in this section can essentially be described as GCNs. We use the term GCN to describe models whose purpose is to have a similar function on graphs as CNNs have on images. Some authors only refer to the model of Kipf and Welling (2017) described in Section 4.3.2 as a GCN. In this case, what we call GCN can be called convGNN (convolutional graph neural networks). In any case, GNN and GCN can be considered almost synonymous for the purpose of this thesis since we don't describe any exotic GNN which clearly falls outside of the realm of GCN.

Random-Walk-Based Models

DeepWalk (Perozzi et al. 2014) is a method to learn vertex representations from the structure of the graph alone. The representations encode how likely it is for two vertices to be close to each other in the graph. To this end, DeepWalk models the likelihood of random walks in the graph (Section 4.2). These walks are simply sequences of vertices. To obtain a distributed representation out of them, we can use the NLP approaches of Sections 1.2 and 1.3 by treating the set of vertices as the vocabulary $V = \mathcal{E}$. In particular, DeepWalk uses the skip-gram model of Word2vec (Section 1.2.1.1), using hierarchical softmax to approximate the partition 5615 function over all words—i.e. vertices. Vertices part of the same random 5616 walk are used as positive examples. In the same way that learning rep-

Perozzi et al., "DeepWalk: Online Learning of Social Representations" KDD 2014

4.3 Related Work 107

5617 resentations to predict the neighborhood of a word gives good word representations, modeling the neighborhood of a vertex gives good vertex representations.

Perozzi et al. (2014) evaluate their model on a node classification task. For example, one of the datasets they use is BlogCatalog (Tang and Liu 2009), where vertices correspond to blogs, edges are built from social network connections between the various bloggers, and predicted labels are the set of topics on which each blog focuses. DeepWalk is a transductive method but was extended into an inductive approach called planetoid (Yang et al. 2016). Planetoid also proposes an evaluation on an entity classification task performed on the NELL dataset. The goal of this task is to find the type of an entity (e.g. person, organization, location...) in a knowledge base (Section 1.4). To this end, a special bipartite⁷⁴ graph $G_{\text{\tiny B}} = (V_{\text{\tiny B}}, E_{\text{\tiny B}})$ is constructed where $V_{\text{\tiny B}} = \mathcal{E} \cup \mathcal{R}$ and:

$$E_{\mathrm{B}} = \big\{ \left. \{e, r\} \subseteq V_{\mathrm{B}} \, \right| \, \exists e' \in \mathcal{E} : (e, r, e') \in \mathcal{D}_{\mathrm{KB}} \vee (e', r, e) \in \mathcal{D}_{\mathrm{KB}} \, \big\}$$

This clearly assumes $\mathcal{H}_{\mbox{\tiny BICLIQUE}} :$ for each relation the information of "which e_1 " corresponds to "which e_2 " is discarded. However this information is not as crucial for entity classification as it is for relation extraction. A small example of graph $G_{\rm B}$ obtained this way is given in Figure 4.3. The model is trained by jointly optimizing the negative sampling loss and the the log-likelihood of labeled examples. On unseen entities, planetoid reach an accuracy of 61.9% when only 0.1% of entities are labeled.

Using random walks allows DeepWalk and planetoid to leverage the pre-existing NLP literature. However, for each sample, only a small fraction of the neighborhood—two neighbors at most—of each node is considered to make a prediction. Subsequent methods focused on modeling the information of the whole neighborhood jointly.

Spectral GCN 4.3.2

5619

5620

5621

5622

5623

5624

5625

5627

5628

5630

5631

5632

5633

5634

5635

5636

5637

5639

5640

5641

5642

5643

5644

5645

5646

5647

5648 5649

5650

5651

5652

5653

5654

5655

5656

5657

5658

5659

5660

5661

5663

5664

5665

5666

5667

5668

The first approaches to successfully model the neighborhood of vertices jointly were based on spectral graph theory (Bruna et al. 2014). In practice, this means that the graph is manipulated through its Laplacian matrix instead of directly through the adjacency matrix. In this section, we base our presentation of spectral methods on the work of Kipf and Welling (2017).

We start by introducing some basic concepts from spectral graph theory used to define the convolution operator on graphs. The Laplacian of an undirected graph G = (V, E) can be defined as:

$$L_{\rm C} = D - M, \tag{4.1}$$

where $\boldsymbol{D} \in \mathbb{R}^{n \times n}$ is the diagonal matrix of vertex degrees $d_{ii} = \deg(v_i)$ and $M \in \mathbb{R}^{n \times n}$ is the adjacency matrix. Equation 4.1 defines the combinatorial Laplacian; however, spectral GCNs are usually defined on the normalized symmetric Laplacian:

$$m{L}_{ ext{SYM}} = m{D}^{-1/2} m{L}_{ ext{C}} m{D}^{-1/2} = m{I} - m{D}^{-1/2} m{M} m{D}^{-1/2}.$$

Using this definition, we can then take the eigendecomposition of the Laplacian $L_{\text{\tiny SYM}} = U \Lambda U^{-1}$, where Λ is the ordered spectrum—the diagonal matrix of eigenvalues sorted in increasing order—and \boldsymbol{U} is the matrix

Yang et al., "Revisiting Semi-Supervised Learning with Graph Embeddings" icml 2016

 74 A bipartite graph is a graph $G=\,$ (V, E) where the vertices can be split into two disjoint sets $V_1 \cup V_2 = V \operatorname{such}$ that all edges $e \in E$ have one endpoint in V_1 and one endpoint in V_2 .

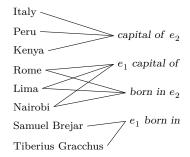


Figure 4.3: NELL dataset bipartite graph. Entities are on the left, while relation slots are on the right. In this graph, the edges are left unlabeled.

Kipf and Welling, "Semi-Supervised Classification with Graph Convolutional Networks" ICLR 2017

The graph Laplacian is similar to the standard Laplacian measuring the divergence of the gradient $(\Delta = \nabla^2)$ of scalar functions. Except that the graph gradient is an operator mapping a function on vertices to a function on edges:

$$(\nabla \mathbf{f})_{ij} = f_i - f_j$$

And that the graph divergence is an operator mapping a function on edges to a function on vertices:

$$(\operatorname{div} \boldsymbol{G})_i = \sum_{j \in V} m_{ij} g_{ij}$$

Given these definitions, the graph Laplacian is defined as $\Delta = -\operatorname{div} \nabla$. Applying Δ to a signal $\boldsymbol{x} \in \mathbb{R}^n$ is equivalent to multiplying this signal by $\boldsymbol{L}_{\mathrm{C}}$ as defined in Equation 4.1: $\Delta x = L_{c}x$.

5675

5676

5677

5678

5679

5680

5681

5682

5683

5684

5685

5686

5687

5688

5689

5690

5693

5694

5695 5696

5697

5698

5699

5700

5701

5702

5703

5704

5705

5706

5708

5709

5710

5711 5712

5713

5715

5716

5717

5718

5719

5720

5721

5671 of normalized eigenvectors. For an undirected graph, the matrix M is symmetric, therefore U is orthogonal. The orthonormal space formed by the normalized eigenvectors is the Fourier space of the graph. In other words, we can define the graph Fourier transform of a signal $x \in \mathbb{R}^V$ as:

$$\mathcal{F}(x) = U^{\mathsf{T}}x.$$

Furthermore since the induced space is orthogonal, the inverse Fourier transform is simply defined as:

$$\mathcal{F}^{-1}(\boldsymbol{x}) = \boldsymbol{U}\boldsymbol{x}.$$

Having defined the Fourier transform on graphs, we can use the definition of convolutions as multiplications in the Fourier domain to define convolution on graphs:

$$\boldsymbol{x} * \boldsymbol{w} = \mathcal{F}^{-1}(\mathcal{F}(\boldsymbol{x}) \odot \mathcal{F}(\boldsymbol{w})), \tag{4.2}$$

where \odot denotes the Hadamard (element-wise) product. Note that the convolution operator implicitly depends on the graph G since U is defined from the adjacency matrix M. The signal w in Equation 4.2 has the same function as the parametrized filter of CNN (Equation 1.7). Instead of learning \boldsymbol{w} in the spatial domain, we can directly parametrize its Fourier transform $\mathbf{w}_{\theta} = \text{diag}(\mathcal{F}(\mathbf{w}))$, simplifying Equation 4.2 into:

$$\boldsymbol{x} * \boldsymbol{w}_{\boldsymbol{\theta}} = \boldsymbol{U} \boldsymbol{w}_{\boldsymbol{\theta}} \boldsymbol{U}^{\mathsf{T}} \boldsymbol{x}. \tag{4.3}$$

While w_{θ} could be learned directly (Bruna et al. 2014), Defferrard et al. (2016) propose to approximate it by Chebyshev polynomials of the first kind (T_k) of the spectrum Λ :

$$\boldsymbol{w}_{\boldsymbol{\theta}}(\boldsymbol{\Lambda}) = \sum_{k=0}^{K} \theta_k T_k(\boldsymbol{\Lambda}). \tag{4.4}$$

The rationale is that computing the eigendecomposition of the graph Laplacian is too computationally expensive. The Chebyshev polynomials approximation is used to localize the filter; since the k-th Chebyshev polynomial is of degree k, only values of vertices at a distance of at most k are needed.⁷⁵ This is similar to how CNNs are usually computed; simple very localized filters are used instead of taking the Fourier transform of the whole input matrix to compute convolution with arbitrarily complex functions. Chebyshev polynomials of the first kind are defined as:

$$T_k(\cos x) = \cos(kx). \tag{4.5}$$

5714 They form a sequence of orthogonal polynomials on the interval [-1,1]with respect to the weight $1/\sqrt{1-x^2}$, meaning that for $k \neq k'$:

$$\int_{-1}^1 T_k(x) T_{k'}(x) \frac{\mathrm{d} x}{\sqrt{1-x^2}} = 0.$$

The filter defined by Equation 4.4 is K-localized, meaning that the value of the output signal on a vertex v is computed from the value of x on vertices at distance at most K of v. This can be seen by plugging Equation 4.4 back into Equation 4.3, noticing that it depends on the k-th power of the Laplacian and thus of the adjacency matrix.⁷⁶

The expansion of signals in terms of eigenfunctions of the Laplace operator is the leading parallel between the graph Fourier transform and the classical Fourier transform on \mathbb{R} (Shuman et al. 2013). In \mathbb{R} , the eigenfunctions $\xi \mapsto e^{2\pi i \xi x}$ correspond to low frequencies when x is small. In the same way, the eigenvectors of the graph Laplacian associated with small eigenvalues assign similar values to neighboring vertices. In particular the eigenvector associated with the eigenvalue 0 is constant with value $1/\sqrt{n}$. On the other hand, eigenvectors associated with large eigenvalues correspond to high frequencies and encode larger changes of value between neighboring vertices.

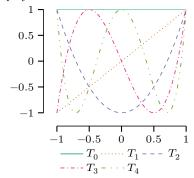
 $\operatorname{diag}(\boldsymbol{x})$ is the diagonal matrix with values of the vector \boldsymbol{x} along its diagonal.

 75 The reasoning behind this localization is the same as the one underlying the fact that the k-th power of the adjacency matrix gives the number of walks of length k (Section 4.2).

Despite its appearance, Equation 4.5 defines a series of polynomials which can be obtained through the application of various trigonometric identities. An alternative but equivalent definition is through the following recursion:

$$\begin{split} T_0(x) &= 1\\ T_1(x) &= x\\ T_{k+1}(x) &= 2xT_k(x) - T_{k-1}(x) \end{split}$$

The plot of the first five Chebyshev polynomials of the first kind follows:



4.3 Related Work 109

Kipf and Welling (2017) proposed to use K=1 with several further optimizations we won't delve into. Using K=1 means that their method computes the activation of a node only from its activation and the activations of its neighbors at the previous layer. This makes the GCN of Kipf and Welling (2017) quite similar to spatial methods described in Section 4.3.3. All the equations given thus far were for a single scalar signal; however, we usually work with vector representations for all nodes, $\boldsymbol{X} \in \mathbb{R}^{n \times d}$. In this case, the layer ℓ of a GCN can be described as:

$$\boldsymbol{H}^{(\ell+1)} = \operatorname{ReLU}\left((\boldsymbol{D} + \boldsymbol{I})^{-1/2}(\boldsymbol{M} + \boldsymbol{I})(\boldsymbol{D} + \boldsymbol{I})^{-1/2}\boldsymbol{H}^{(\ell)}\boldsymbol{\varTheta}^{(\ell)}\right)$$

Where $\Theta \in \mathbb{R}^{d \times d}$ is the parameter matrix. Using $\mathbf{H}^{(0)} = \mathbf{X}$, we can use a GCN with L layers to combine the embeddings in the L-localized neighborhood of each vertex into a contextualized representation.

Kipf and Welling (2017) evaluate their model on the same NELL dataset used by planetoid with the same 0.1% labeling rate. They train their model by maximizing the log-likelihood of labeled examples. They obtain an accuracy of 66.0%, which is an increase of 4.9 points over planetoid.

4.3.3 Spatial GCN

 $5742 \\ 5743$

5767

5771 5772

Spatial methods directly draw from the comparison with CNN in the spatial domain. As shown by Figure 4.4, the lattice on which a 2-dimensional⁷⁷ CNN is applied can be seen as a graph with a highly regular connectivity pattern. In this section, we introduce spatial GCN by following the Graphsage model (Hamilton et al. 2017).

When computing the activation of a specific node with a CNN, the filter is centered on this node, and each neighbor is multiplied with a corresponding filter element. The products are then aggregated by summation. Spatial GCNs purpose to mimic this process. The main obstacle to generalizing this spatial view of convolutions to graphs is the irregularity of neighborhoods.⁷⁸ In a graph, nodes have different numbers of neighbors; a fixed-size filter cannot be used. GraphSAGE proposes several aggregators to replace this product—sum process:

Mean aggregator The neighbors are averaged and then multiplied by a single filter $W^{(l)}$:

$$\mathrm{aggregate}_{\mathrm{mean}}^{(\ell+1)}(v) = \sigma\left(\boldsymbol{W}^{(\ell)} \frac{1}{\deg(v)+1} \sum_{u \in N(v) \cup \{v\}} \boldsymbol{h}_u^{(\ell)}\right).$$

A spatial GCN using this aggregator is close to the GCN of Kipf and Welling (2017) with K=1 presented in Section 4.3.2.

LSTM aggregator An LSTM (Section 1.3.2.1) is run through all neighbors with the final hidden state used as the output of the layer.

$$\mathrm{aggregate}_{\mathrm{LSTM}}^{(\ell+1)}(v) = \mathrm{LSTM}^{(\ell)} \left(\left(\boldsymbol{h}_u^{(\ell)} \right)_{u \in N(v)} \right)_{\deg(v)}.$$

Since LSTMs are not permutation-invariant, the order in which the neighbors are presented is important.

Pooling aggregator A linear layer is applied to all neighbors which are then pooled through a max operation.

$$\mathrm{aggregate}_{\mathrm{max}}^{(\ell+1)}(v) = \mathrm{max}\left(\left\{\left. \boldsymbol{W}^{(\ell)}\boldsymbol{h}_{u}^{(\ell)} + \boldsymbol{b}^{(\ell)} \;\right| \; u \in N(v) \right.\right)\right).$$

⁷⁶ Derivation of the dependency on L_{SYM}^k for the proof of K-locality:

$$\begin{split} \boldsymbol{x} * \boldsymbol{w}_{\boldsymbol{\theta}}(\boldsymbol{\varLambda}) &= \boldsymbol{U}\left(\sum_{k=0}^{K} \boldsymbol{\theta}_{k} T_{k}(\boldsymbol{\varLambda})\right) \boldsymbol{U}^{\mathsf{T}} \boldsymbol{x} \\ &= \left(\sum_{k=0}^{K} \boldsymbol{\theta}_{k} \boldsymbol{U} T_{k}(\boldsymbol{\varLambda}) \boldsymbol{U}^{\mathsf{T}}\right) \boldsymbol{x} \\ &= \left(\sum_{k=0}^{K} \boldsymbol{\theta}_{k} T_{k}(\boldsymbol{L}_{\mathrm{SYM}})\right) \boldsymbol{x} \end{split}$$

For the last equality, notice that $\boldsymbol{L}_{\text{SYM}}^{k} = (\boldsymbol{U}\boldsymbol{\Lambda}\boldsymbol{U}^{\mathsf{T}})^{k} = \boldsymbol{U}\boldsymbol{\Lambda}^{k}\boldsymbol{U}^{\mathsf{T}}$ since \boldsymbol{U} is orthogonal. This can also be applied to the (diagonal) constant term.

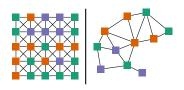


Figure 4.4: Parallel between twodimensional CNN data and GCN data.

Hamilton et al., "Inductive Representation Learning on Large Graphs" NeurIPS 2017

77 Even though the same comparison could be made with 1-dimensional CNN as introduced in Section 1.3.1, the similarity is less visually striking. Especially when considering a filter of width 3, in which case the equivalent graph is a simple path graph:

⁷⁸ Interestingly enough, this is also a problem with standard CNNs when dealing with values at the edges of the matrix.

 $5800 \\ 5801$

Note that the maximum is applied feature-wise.

Using one of these aggregator, a Graphsage layer performs the three following operations for all vertices $v \in V$:

$$\begin{split} & \boldsymbol{a}_v^{(\ell+1)} \leftarrow \operatorname{aggregate}^{(\ell+1)}(v) \\ & \boldsymbol{h}_v^{(\ell+1)} \leftarrow \sigma \left(\boldsymbol{W}_1^{(\ell)} \boldsymbol{h}_v^{(\ell)} + \boldsymbol{W}_2^{(\ell)} \boldsymbol{a}_v^{(\ell+1)} \right) \\ & \boldsymbol{h}_v^{(\ell+1)} \leftarrow \boldsymbol{h}_v^{(\ell+1)} \, / \, \| \boldsymbol{h}_v^{(\ell+1)} \|_{\scriptscriptstyle 2}. \end{split}$$

However, this approach still performs poorly when the graph is irregular. In particular, high-degree vertices—such as "United States" in T-REX as described in Section 4.2—incur significant memory usage. To solve this, Graphsage proposes to sample a fixed-size neighborhood for each vertex during training. Their representation is therefore computed from a small number of neighbors. Since L layers of Graphsage produce L-localized representations, vertices need to be sampled at most at distance L of the vertex for which we want to generate a representation. Hamilton et al. (2017) propose an unsupervised negative sampling loss to train their GCN such that adjacent vertices have similar representations:

$$\mathcal{L}_{\text{GS}} = \sum_{(u,v) \in E} \log \sigma \left(\boldsymbol{z}_{v}^{\mathsf{T}} \boldsymbol{z}_{u} \right) - \gamma \underset{v' \sim \mathcal{U}(V)}{\mathbb{E}} \left[\log \sigma \left(-\boldsymbol{z}_{v'}^{\mathsf{T}} \boldsymbol{z}_{u} \right) \right] \tag{4.6}$$

where $\mathbf{Z} = \mathbf{H}^{(L)}$ is the activation of the last layer and γ is the number of negative samples.

One of the advantages of Graphsage compared to the approach of Kipf and Welling (2017) is that it is inductive, whereas the spectral GCN presented in Section 4.3.2 is transductive. Indeed, in the spectral approach, the filter is trained for a specific eigenvectors matrix \boldsymbol{U} which depends on the graph. If the graph changes, everything must be re-trained from scratch. In comparison, the parameters learned by Graphsage can be reused for a different graph without any problem.

A limitation of Graphsage is that the contribution of each neighbor to the representation of a vertex v is either fixed at $1/(\deg(v)+1)$ (with the mean aggregator) or not modeled explicitly. The same can be observed with the model of Kipf and Welling (2017), where the representation of each neighbor u is nonparametrically weighted by $1/\sqrt{\deg(v)+\deg(u)}$.

In contrast, graph attention network (GAT, Veličković et al. 2018) proposes to parametrize this weight with a model similar to the attention mechanism presented in Section 1.3.3. The output is built using an attention-like⁸⁰ convex combination of transformed neighbors' representations:

where $\alpha_{vu}^{(\ell)}$, the attention given by v to neighbor u at layer ℓ , is computed using a softmax:

$$\alpha_{vu}^{(\ell)} \propto \exp \mathrm{LeakyReLU}\left(\boldsymbol{g}^{(\ell)\mathsf{T}} \begin{bmatrix} \boldsymbol{W}_{\mathrm{GAT}}^{(\ell)} \boldsymbol{h}_v \\ \boldsymbol{W}_{\mathrm{GAT}}^{(\ell)} \boldsymbol{h}_u \end{bmatrix}\right).$$

As usual, the matrices W are parameters, as well as the vector g which is used to combine the representations of the two vertices into a scalar weight.

As usual the matrices $\boldsymbol{W}_{i}^{(l)}$ are trainable model parameters.

⁷⁹ In graph theory, a k-regular graph is a graph where all vertices have degree k. By irregular, we mean that the distribution of vertices degrees has high variance; we don't use the term in its formal "highly irregular" meaning. This is indeed the case in scale-free graphs, as their variance is infinite when $\gamma < 3$.

Veličković et al., "Graph Attention Networks" ICLR 2018

⁸⁰ Veličković et al. (2018) actually propose to use multi-head attention (Section 1.3.4.1). We describe their model with a single attention head for ease of notation.

LeakyReLU (Maas et al. 2013) is a variant of ReLU where the negative domain is linear with a small slope instead of being mapped to zero:

$$\text{LeakyReLU}(x) = \begin{cases} x & \text{if } x > 0, \\ 0.01x & \text{otherwise.} \end{cases}$$

4.3 Related Work

While GAT and Graphsage can be trained in an unsupervised fashion following Equation 4.6, they can also be used as building blocks for larger models, similarly to how we use CNN in Chapter 3. Coupled with the fact that they have a simpler theoretical background and are easier to implement, spatial methods have become ubiquitous to graph-based approaches in the last few years.

4.3.4 GCN on Relation Graphs

 $5841 \\ 5842$

All the work introduced in the above sections is about simple undirected graphs G=(V,E). In contrast, in Section 4.1, we encoded the relation extraction problem on attributed multigraphs $G=(\mathcal{E},\mathcal{A},\varepsilon,\rho)$. Some works propose to extend GCN to the case of multigraphs, especially when dealing with knowledge bases. This is the case of R-GCN (Schlichtkrull et al. 2018), a graph convolutional network for relational data. The input graph is not labeled with sentences (ς) since R-GCN intents to model a knowledge base \mathcal{D}_{KB} . This means that while G is a multigraph, the subgraphs $G_{\langle r \rangle}$ are simple graphs for all relations $r \in \mathcal{R}$. R-GCNs exploit this by using a separate GCN filter for each relation. An R-GCN layer can be defined as:

$$\boldsymbol{h}_{v}^{(\ell+1)} \leftarrow \sigma \left(\boldsymbol{W}_{0}^{(\ell)} \boldsymbol{h}_{v}^{(\ell)} + \sum_{r \in \mathcal{R}} \sum_{u \in \boldsymbol{N}_{\overrightarrow{lr}}(v)} \boldsymbol{W}_{r}^{(\ell)} \boldsymbol{h}_{u}^{(\ell)} \right), \tag{4.7}$$

where $\boldsymbol{W}_0 \in \mathbb{R}^{d' \times d}$ is used for the (implicit) self-loop, while $|\mathcal{R}|$ different filters $\boldsymbol{W}_r \in \mathbb{R}^{d' \times d}$ are used for capturing the arcs. With highly multirelational data, the number of parameters grow rapidly since a full matrix needs to be estimated for all relations, even rare ones. To address this issue, Schlichtkrull et al. (2018) propose to either constrain the matrices \boldsymbol{W}_r to be block-diagonal, or to decompose them on a small basis $\boldsymbol{Z}^{(\ell)} \in \mathbb{R}^{B \times d' \times d}$:

$$\boldsymbol{W}_r^{(\ell)} = \sum_{b=1}^B a_{rb}^{(\ell)} \boldsymbol{Z}_b^{(\ell)},$$

where B is the size of the basis and a_r are the parametric weights for the matrices W_r .

Schlichtkrull et al. (2018) evaluate their model on two tasks. First, they evaluate on an entity classification task using a simple softmax layer with a cross-entropy loss on top of the vertex representation at the last layer ($\mathbf{H}^{(L)}$ as defined by Equation 4.7). Second, more closely related to relation extraction, they evaluate on a relation prediction task. Given a pair of entity $(e_1, e_2) \in \mathcal{E}^2$, the model must predict the relation $r \in \mathcal{R}$ between them, such that $(e_1, r, e_2) \in \mathcal{D}_{\text{KB}}$. To this end, Schlichtkrull et al. (2018) employ the DistMult model which can be seen as a RESCAL model (Section 1.4.2.2) where the interaction matrices are diagonal. The energy of a fact is defined as:

$$\psi_{\mathrm{DistMult}}(e_1, r, e_2) = \boldsymbol{u}_{e_1}^{\mathsf{T}} \boldsymbol{C}_r \boldsymbol{u}_{e_2},$$

where \boldsymbol{u}_e is the embedding of the entity at the last layer of the R-GCN: $\boldsymbol{u}_e = \boldsymbol{h}_e^{(L)}$ and $\boldsymbol{C}_r \in \mathrm{diag}(\mathbb{R}^d)$ is a diagonal matrix parameter. The probability associated to a fact by DistMult is proportional to the exponential of the energy function ψ_{DistMult} . Therefore, a missing relation between $e_1, e_2 \in \mathcal{E}$ can be predicted by taking the softmax over relations $r \in \mathcal{R}$

81 In this case, the multigraph is simply labeled since the set of relations is finite. In contrast, in the relation extraction problem, the multigraph is attributed. The arcs are associated with a sentence from an infinite set of possible sentences.

Schlichtkrull et al., "Modeling Relational Data with Graph Convolutional Networks" 2018

Note that only the outgoing neighbors $N_{\langle \vec{r} \rangle}$ are taken since for each incoming neighbor labeled r, there is an outgoing one labeled \check{r} .

Paralleling the notations used for CNNs in Section 1.3.1, we use d to denote the dimension of embeddings at layer ℓ and d' for the dimension at layer $\ell+1$. More often than not, the same dimension is used at all layers d'=d. In the following, we use d as a generic notation for embedding and latent dimensions.

This is similar to the evaluation of TransE reported in Section 1.4.2.3; except that instead of predicting a missing entity in a tuple $(e_1, r, e_2) \in \mathcal{D}_{\text{KB}}$, the model must predict the missing relation, assuming $\mathcal{H}_{\text{1-ADJACENCY}}$ in the process.

5893 5894

5896

5897

5898

5911

5912 5913

5914

5916

5917

5918

5919

5920

5921

5922

5923

5924

5925

5926

5927

5928

5929

5930

5932

5933

5934

5935

5936

5937

5938

5887 of $\psi_{\text{DistMult}}(e_1, r, e_2)$. R-GCNs are trained using negative sampling (Section 1.2.1.3) on the entity classification and relation prediction tasks. This is similar to the training of TransE, where the main difference is that 5890 the entity embeddings are computed using R-GCN layers instead of being directly fetched from an entity embedding matrix.

A limitation of R-GCNs is that they only rely on vertices' representation. Even when the evaluation involves the classification of arcs (as is the case with relation prediction), this is only done by combining the representations of the endpoints (using DistMult).

Several works build upon R-GCN. GP-GNN (H. Zhu et al. 2019) applies a similar model to the supervised relation extraction task. In this case, the graph is attributed with sentences instead of relations; therefore, the weight matrices W_r are generated from the sentences instead of using an index of all possible relations. They apply their model to Wikipedia 5901 distantly supervised by Wikidata. However, the classification is still made 5902 from the representation of the endpoints of arcs. Related work also appears 5903 in the heterogeneous graph community (Z. Hu et al. 2020; X. Wang et al. 5904 2019). Heterogeneous graphs are graphs with labels on both vertices and 5905 arcs. The model proposed by Z. Hu et al. (2020) is similar to R-GCN 5906 with an attention mechanism more akin to the transformer's attention (Section 1.3.4.1) than classical attention (Section 1.3.3). The canonical evaluation datasets of this community are citation graphs. Vertices are assigned labels such as "people," "article" and "conference," while arcs are labeled with a small number of domain-specific relations: author, published at, cite, etc. The evaluation task typically corresponds to entity prediction.

Weisfeiler–Leman Isomorphism Test

In this section, we introduce the theoretical background of GCNs. This is of particular interest to us since this theoretical background is more closely related to unsupervised relation extraction than GCNs can be at first glance. As stated in the introduction to the thesis, relations emerge from repetitions. In particular, we expect that two identical (sub-)graphs convey the same relations. However, testing whether two graphs are identical is a complex problem. Indeed, we have to match each of the n vertices of the first graph to one of the n possibilities in the second graph. Naively, we need to try all n! possibilities. This is known as the graph isomorphism problem. Two simple graphs $G_1=(V_1,E_1),\,G_2=(V_2,E_2)$ are said to be isomorphic $(G_1 \simeq G_2)$ iff there exists a bijection $f: V_1 \to V_2$ such that $(u,v) \in E_1 \iff (f(u),f(v)) \in E_2.$ Figure 4.5 gives an example of two isomorphic graphs.

The various GCN methods introduced thus far can be seen as generalizations of the Weisfeiler–Leman⁸² isomorphism test (Weisfeiler and Leman 1968), which tests whether two graphs are isomorphic. The k-dimensional Weisfeiler-Leman isomorphism test (k-dim WL) is a polynomial-time algorithm assigning a color to each k-tuple of vertices⁸³ such that two isomorphic graphs have the same coloring. With a bit of work, the general k-dim WL algorithm can be implemented in $O(k^2n^{k+1}\log n)$ (Immerman and Lander 1990). However, there exist pairs of graphs that are not isomorphic, yet are assigned with the same coloring by the Weisfeiler-Leman test (Cai et al. 1992). At the time of writing, the precise membership of the graph isomorphism problem with respect to the polynomial complexity classes is still conjectural. No polynomial-time algorithm nor reduction

H. Zhu et al., "Graph Neural Networks with Generated Parameters for Relation Extraction" ACL 2019

Z. Hu et al., "Heterogeneous Graph Transformer" www 2020 X. Wang et al., "Heterogeneous Graph Attention Network" www 2019

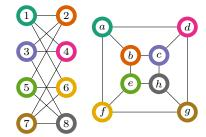


Figure 4.5: Example of isomorphic graphs. Each vertex i in the first graph corresponds to the i-th letter of the alphabet in the second graph. Alternatively, these graphs have nontrivial automorphism, for example, by mapping vertex i to vertex 9-i.

82 Often spelled Weisfeiler–Lehman, Babai (2016) indicates that Andreĭ Leman preferred to transliterate his name without an "h."

Weisfeiler and Leman, "The reduction of a graph to canonical form and the algebra which appears therein" ${\tt NTI}$ 1968

 83 An ordered sequence of k vertices, that is an element of V^k , not necessarily connected.

Cai et al., "An optimal lower bound on the number of variables for graph identification" Combinatorica 1992

4.3 Related Work 113

```
algorithm Weisfeiler-Leman
        Inputs: G = (V, E) graph
                          k dimensionality
        Output: \chi_{\infty} coloring of k-tuples
        > Initialization
                                                                                                                        \triangleleft
        for all x \in V^k do
                \chi_0(\boldsymbol{x}) \leftarrow \mathrm{iso}(\boldsymbol{x})
        > Main Loop
                                                                                                                        \leq
        repeat
                \ell \leftarrow \ell + 1
                \mathfrak{I}_{\ell} \leftarrow \text{new color index}
                for all x \in V^k do
                         c_{\ell}(\boldsymbol{x}) \leftarrow \left\{ \left\{ \left\{ \chi_{\ell-1}(\boldsymbol{y}) \mid \boldsymbol{y} \in N^{k}(\boldsymbol{x}) \right\} \right\} \right. 
 \chi_{\ell}(\boldsymbol{x}) \leftarrow \text{index of } \left(\chi_{\ell-1}(\boldsymbol{x}), c_{\ell}(\boldsymbol{x})\right) \text{ in } \mathfrak{I}_{\ell} 
        until \chi_\ell = \chi_{\ell-1}
        output \chi_{\ell}
```

Algorithm 4.2: The Weisfeiler–Leman isomorphism test. The double braces $\{\ \}$ denote a multiset. Since \mathcal{I}_ℓ is indexed with the previous coloring $\chi_{\ell-1}(x)$ of the vertices—alongside $c_\ell(x)$ —the number of color classes is strictly increasing until the last iteration when it remains constant. Since the last coloring is stable, we refer to it as χ_∞ .

from NP-complete problems are known. This makes graph isomorphism one of the prime candidates for the NP-intermediate complexity class. 84

The general k-dim WL test is detailed in Algorithm 4.2. It is a refinement algorithm, which means that at a given iteration, color classes can be split, but two k-tuples with different colors at iteration ℓ can't have the same color at iteration $\ell' > \ell$. Initially, all k-tuples x are assigned a color according to their isomorphism class $\mathrm{iso}(x)$. We define the isomorphism class through an equivalence relation. For two k-tuples $x, y \in V^k$, $\mathrm{iso}(x) = \mathrm{iso}(y)$ iff:⁸⁵

 $\bullet \quad \forall i,j \in [1,\ldots,k]: x_i = x_j \iff y_i = y_j$

5947

• $\forall i, j \in [1, \dots, k] : (x_i, x_j) \in E \iff (y_i, y_i) \in E$

Intuitively, this checks whether $x_i \mapsto y_i$ is an isomorphism for the subgraphs built from the k vertices \boldsymbol{x} and \boldsymbol{y} . This is not the same as the graph isomorphism problem since here, the candidate isomorphism is given, we don't have to test the k! possibilities.

The coloring of $\mathbf{x} \in V^k$ is refined at each step by juxtaposing it with the coloring of its neighbors $N^k(\mathbf{x})$. We need to reindex the new colors at each step since the length of the color strings would grow exponentially otherwise. The set of neighbors⁸⁶ of a k-tuple for $k \geq 2$ is defined as:

$$N^k(\boldsymbol{x}) = \left\{ \left. \boldsymbol{y} \in V^k \; \right| \; \exists i \in [1, \dots, k] : \forall j \in [1, \dots, k] : j \neq i \implies x_j = y_j \right\}.$$

In other words, the k-tuples \boldsymbol{y} neighboring \boldsymbol{x} are those differing by at most one vertex with \boldsymbol{x} .

The 1-dim WL test is also called the *color refinement* algorithm. In this case, $N^1(x)$ is simply N(x) the set of neighbors of x. The isomorphism class of a single vertex is always the same, so χ_0 assigns the same color to all vertices. The first iteration of the algorithm groups vertices according to their degree (the multiplicity of the sole element in the multiset $c_1(x)$). The second iteration χ_2 then colors each vertex according to its degree χ_1 and the degree of its neighbors c_2 . And so on and so forth until χ does not change anymore.

 84 The class of NP problems neither in P nor NP-complete. It is guaranteed to be non-empty if P \neq NP. Clues for the NP-intermediateness of the graph isomorphism problem can be found in the fact that the counting problem is in NP (Mathon 1979) and more recently, from the fact that a quasi-polynomial algorithm exists (Babai 2015).

 85 To avoid having to align two colorings, the WL algorithm is usually run on the disjoint union of the two graphs. So, strictly speaking, it tests for automorphism (isomorphic endomorphism). Therefore we can assume \boldsymbol{x} and \boldsymbol{y} are from the same vertex set V.

 86 Note that the kind of neighborhood defined by N^k completely disregards the edges in the graph. For this reason, it is sometimes called the global neighborhood.

5998 5999 6000

6001 6002 6003

6004

6005

6006

6007

6008

6009

6010

6011

6012

6013

6014

6015

6017

6018 6019

6020

6021

6022

6023 6024

6025

6026

6027

6028

6029

6030 6031

6032 6033

6034

6035

6036

6037

6038

6040

6041

6042

6043

6044

The GCN introduced in the previous sections can be seen as variants 5996 of the 1-dim WL algorithm where the index \mathfrak{I}_{ℓ} is replaced with a neural network such as aggregate $_{\text{mean}}^{(\ell)}$ given in Section 4.3.3. In this case χ_{ℓ} corresponds to $\boldsymbol{H}^{(\ell)}$ the activations at layer ℓ .

Proposed Approaches

We now turn to the graph-based models we propose to leverage information from the structure of the dataset. Let us quickly summarize the context in which we inscribe our work. We have access to two kinds of features: linguistic—from the sentence—and topological—from the graph. Unsupervised relation extraction methods do not fully exploit graph neighborhoods.⁸⁷ Supervised methods such as EPGNN and GP-GNN do, even though the information present in the graph is more important in the unsupervised setting. Indeed, the relational information is mostly extractable from the sentences and entities alone. While extra information from topological features can still be used by supervised models, it is not essential. On the other hand, in the unsupervised setting, the main issue is to identify the relational information in the sentence, to distinguish it from other semantic contents. As we show in Section 4.2, this relational information is also present in the topological features (the neighborhood of a sample). This can be useful in two ways:

⁸⁷ As explained in Section 4.1, MTB does use close neighborhoods as contrast during training, but not for infer-

- 1. Use both pieces of information jointly, linguistic and topological: "the more features, the better." This is what supervised models do.
- 2. Use the topological features to identify the relational information in the linguistic features.

In Section 4.4.1, we exploit the first point by adding a GCN to the matching the blanks model (MTB, Section 2.5.6). In Section 4.4.2, we show that topological features can be used without training a GCN. This also serves as an introduction to Section 4.4.3, which proposes an unsupervised loss following the second point above; it exploits the fact that relation information is present in both linguistic and topological features.

Using Topological Features

In this section, we seek to use topological information as additional features for an existing unsupervised model: matching the blanks (MTB). The usefulness of these features lies in the fact that many relations are "typed": e.g. they only accept geographical locations as objects and only people as subjects (such as born in). This can be captured by looking at the neighborhood of each entity, which can be seen as a "soft" version of $\mathcal{H}_{\text{TYPE}}$ ("relations are typed," Section 2.5.3).

A straightforward approach is to parallel the construction of R-GCN (Section 4.3.4): use a GCN-like encoder followed by a relation classifier—in the case of R-GCN, DistMult. In effect, this corresponds to taking MTB and augmenting it with a GCN to process neighboring samples. As a re-6045 minder, MTB uses a similarity-based loss where each unsupervised sample 6046 $(s, e) \in \mathcal{D}$ is represented by BERTcoder(s). In this model, the information 6047 lies on the arcs. In order to use a GCN model, we transform our graph 6048 $G = (\mathcal{E}, \mathcal{A}, \boldsymbol{\varepsilon}, \boldsymbol{\rho}, \boldsymbol{\varsigma})$ such that the information lies on the vertices instead.

 $6051 \\ 6052$

 $6061 \\ 6062$

 $6084 \\ 6085$

This transformed graph is called the *line graph* of G and noted L(G). An illustration for simple undirected graphs is provided in Figure 4.6. For a directed (multi)graph, it is defined as follows:

$$\begin{split} L(G) &= (\mathcal{A}, \mathfrak{A}, \pmb{\varepsilon}, \varsigma) \\ \mathfrak{A} &= \left\{ \, (a_1, a_2) \in \mathcal{A}^2 \; \big| \; \; \varepsilon_2(a_1) = \varepsilon_1(a_2) \, \right\}. \end{split}$$

In other words, each arc becomes a vertex and an arc $a_1 \to a_2$ is present if and only if a_1 and a_2 form a directed path of length 2. The neighborhood of each sample (arc is the original G) is still defined as all other samples with at least one entity in common since by construction for all V-structures

 $e_1 \overset{a_1}{\longrightarrow} e_2 \overset{a_2}{\longleftarrow} e_3$, there exists a directed path $e_1 \overset{a_1}{\longrightarrow} e_2 \overset{\check{a}_2}{\longrightarrow} e_3$ in the original graph G. This construction is actually similar to the one of EPGNN introduced in Section 2.4.5. The main difference is that each vertex in L(G) corresponds to a sample in \mathcal{D} , while an EPGNN graph groups samples by entity pairs into a single vertex.

The standard loss and training algorithm of MTB as defined by Equation 2.10 can be reused as is, we only need to redefine the similarity function (Equation 2.9):

$$\begin{split} \operatorname{sim}(a, a', G) &= \sigma \left(\frac{\operatorname{Bertcoder}(\varsigma(a))^{\mathsf{T}} \operatorname{Bertcoder}(\varsigma(a'))}{+ \lambda \operatorname{GCN}(L(G))_{a}^{\mathsf{T}} \operatorname{GCN}(L(G))_{a'}} \right), \\ &\qquad \qquad (4.8) \end{split}$$

where λ is a hyperparameter weighting the topological-based prediction over the sentence-based one. At the input of the GCN, the vertices are labeled using the same sentence encoder: $\boldsymbol{x}_a = \text{BERTcoder}(\varsigma(a))$.

The only difference between MTB and the MTB–GCN hybrid we propose is the additional λ -weighted term in Equation 4.8. We use this model to evaluate whether topological features can be exploited by an existing unsupervised relation extraction loss. It tells us how much can be gained from the "adding more features" aspect of graph-based methods and contrast it with the new topology-aware loss design we propose in Section 4.4.3.

4.4.2 Nonparametric Weisfeiler-Leman Iterations

The losses used to train unsupervised GNNs usually make the hypothesis that linked vertices should have similar representations. This can be seen in \mathcal{L}_{GS} (Equation 4.6), which seeks to maximize the dot product between the representations of adjacent vertices. While this hypothesis might be helpful for most problems on which GNNs are applied, this is clearly not the case for relation extraction. In Section 4.4.1, we introduced a first simple solution to this problem is to replace the loss used by the GNN with a standard unsupervised relation extraction loss. However, it is also possible to design an unsupervised loss from the theoretical foundation of GCN: the Weisfeiler–Leman isomorphism test. To this end, we propose to build a model relying on the following hypothesis:

Weak Distributional Hypothesis on Relation Extraction Graph:

 $Two\ arcs\ conveying\ similar\ relations\ have\ similar\ neighborhoods.$

Note that we dubbed this version of the distributional hypothesis weak since we only state it in one direction, the converse having several counter-examples. For example, sentences about the place of birth and the place



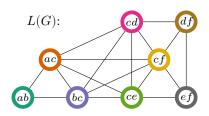


Figure 4.6: Example of line graph construction. Each edge x-y in the simple undirected graph G corresponds to the vertex xy with the same color in the graph L(G). Two vertices in L(G) are connected iff the corresponding edges share an endpoint in G. In directed graphs, the two arcs further need to be in the same direction in G for an arc to exist in L(G).

6117

6118 6119

6120

6121

6122 6123

6124

6128

6129

6133

6137

6145

6146

6147

6148 6149

6151

6152

6153 6154

6103 of death of a person tend to have similar neighborhoods despite conveying 6104 different relations.⁸⁸ To distinguish these kinds of relations with similar 6105 neighborhoods, we have to rely on sentence representations.⁸⁹

Following this hypothesis, we first propose a simple parameter-less ap-6107 proach based on the Weisfeiler-Leman isomorphism test (Section 4.3.5). We can say that two neighborhoods are similar if they are isomorphic. 6109 Therefore, we can enforce the hypothesis above by ensuring that if two 6110 neighborhoods are assigned similar coloring by the WL algorithm, they 6111 convey similar relations. In the relation extraction problem, contrary to 6112 much of the related work presented in Section 4.3, we have data on the 6113 arcs of the graph, not on the vertices. This means that instead of using 6114 the 1-dimensional Weisfeiler-Leman algorithm, we use the 2-dimensional 6115 version. In other words, instead of coloring the vertices, we color the arcs 6116 since our problem is to label them with a relation.

The initial coloring $\chi_0(a)$ is initialized as the isomorphism class of a sample $a \in \mathcal{A}$. We can define this isomorphism class using BERTcoder(a), which means that the initial representation of a sample will simply be the sentential representation of the sample. The difficult task is to define the re-indexing of colors as performed by \Im in Algorithm 4.2. This is difficult since the original WL algorithm is defined on a discrete set of colors, while we need to manipulate distributed representations of sentences.

If we want to produce clear-cut relation classes, we can use a hashing 6125 algorithm on sentence representations such as the one proposed for graph kernels by Morris et al. (2016). However, we focus on a few-shot evaluation in order to compare with MTB and to avoid errors related to knowledge base design as described in Section 2.5.1.2. In this case, we only need to be able to compare the colors of two different samples, measuring how close they are to each other. Let us define $\mathcal{N}: \mathcal{A} \to 2^{\mathcal{A}}$ the function mapping an arc to the set of its neighbors. Formally, for $a \in \mathcal{A}$, $\mathcal{N}(a) = \{a' \in \mathcal{A} \mid$ 6132 $\varepsilon(a) \cap \varepsilon(a') \neq \emptyset$. In other words, \mathcal{N} in G corresponds to the neighbors function N in the line graph L(G). Since \mathcal{A} can be seen as the set of samples, $\mathcal{N}(a)$ can be seen as the set of samples with at least one entity in 6135 common with a. To enforce the weak distributional hypothesis on graphs 6136 stated above, we take two first-order neighborhoods $\mathcal{N}(a), \mathcal{N}(a') \subseteq \mathcal{A}$ and define a distance between them. This corresponds to comparing two 6138 empirical distributions of sentence representations⁹⁰ that have an entity in 6139 common with a and a'. This can be done using the 1-Wasserstein distance between the two neighborhoods since they can be seen as two distributions of Dirac deltas in BERTcoder representation space. 91 This needs to be done for the two entities, which correspond to the in-arc-neighbors \mathcal{N}_{\leftarrow} and out-arc-neighbors $\mathcal{N}_{\rightarrow}$. While this is 1-localized, we can generalize this encoding to be K-localized by defining the k-sphere centered on an arc a, where the 1-sphere corresponds to \mathcal{N} :

$$\begin{split} S_{\rightarrow}(a,0) &= \{\, a \,\} \\ S_{\rightarrow}(a,k) &= \{\, x \in \mathcal{A} \mid \exists y \in S_{\rightarrow}(a,k-1) : \varepsilon_1(x) = \varepsilon_2(y) \,\}. \end{split}$$

6150 This sphere can be embedded using BERTcoder, which corresponds to retrieving its initial coloring:

$$\mathfrak{S}_{\rightarrow}(a,k) = \{ \operatorname{BERTcoder}(\mathfrak{S}(x)) \in \mathbb{R}^d \mid x \in S_{\rightarrow}(a,k) \}.$$

We can thereafter define the K-localized out-neighborhood of $a \in \mathcal{A}$ as the 6156 sequence of $\mathfrak{S}_{\rightarrow}(a,k)$ for all $k=1,\ldots,K$. The in-neighborhood is defined

 88 The neighborhoods are somewhat dissimilar in that "notable" people tend to die in places with more population than their birthplace. However, whether current models can pick this up from other kinds of regularity in a dataset is dubious.

 89 This can partly explain the conditional entropy $H(r_2 \mid r_1, r_3) \approx 1.06 \ bits$ given in Section 4.2.

The astute reader might have noticed that the 2-dimensional WL isomorphism test as described in Algorithm 4.2 loops over pairs of vertices, not arcs. This is impractical in our relation extraction graph, which is particularly sparse—the number of arcs m is far larger than the number of vertices n. The extra (unlinked) entity pairs considered by Algorithm 4.2 are usually referred to as anti-arcs. Ignoring anti-arcs leads to the local Weisfeiler-Leman isomorphism tests since only the "local neighborhood" is considered. Other intermediate approaches are possible, sometimes referred to as the glocalized variants of Weisfeiler-Leman. See Morris et al. (2020) for an example of application to graph embeddings. Alternatively, our proposed approach can be seen as a 1dimensional Weisfeiler-Leman isomorphism test applied to the line graph.

- 90 We are comparing sentence representations and not directly sentences since the initial coloring χ_0 has been defined using BERTcoder.
- 91 Wasserstein distance has the advantage of working on distributions with disjoint supports.

6159

6160

6161

6162

6164

6166

6167

6168

6171

6172

6173

6174

6175

6176

6177

6178 6179

6180

6181

6182

6184

6188 6189 6190

6191 6192

6193

6194

6195

6196

6197

6198

6199

6200

6201

6202

6203

6204

6206

6207

6157 similarly. Finally, the distance between two samples $a, a' \in \mathcal{A}$ can be defined as:

$$d(a,a';\boldsymbol{\lambda}) = \sum_{k=0}^{K} \frac{\lambda_k}{2} \sum_{o \in \{ \boldsymbol{\leftarrow}, \boldsymbol{\rightarrow} \}} W_1\left(\mathfrak{S}_o(a,k), \mathfrak{S}_o(a',k)\right), \tag{4.9}$$

6163 where W_1 designates the 1-Wasserstein distance, and $\boldsymbol{\lambda} \in \mathbb{R}^{K+1}$ weights the contribution of each sphere to the final distance value. In particular λ_0 parametrizes how much the linguistic features should weight compared to topological features. 92

To relate this function back to our original re-coloring problem, the distance d up to K can be seen as a distance on χ_K , the coloring assigned at step K. Indeed, if $d(a, a', \lambda) = 0$ then $\chi_K(a) = \chi_K(a')$. However, while two colors are either equal or not in the original algorithm, the distance d gives a topology to the set of arcs. We don't directly compute a hard-coloring of 2-tuples. The closest thing to a coloring χ in our algorithm is the sphere embedding \mathfrak{S} , which in fact, is more akin to c in Algorithm 4.2. In other words, we skip the re-indexing step of the Weisfeiler-Leman algorithm to deal with the continuous nature of sentence embeddings at the cost of a higher computational cost.

Combining a Wasserstein distance with Weisfeiler-Leman was already proposed for graph kernels (Togninalli et al. 2019). However, this was applied to a simple graph without attributed edges, and it was unrelated to any information extraction task. For unsupervised relation extraction, the distance function d can directly be used to compute the similarity between query and candidates samples in a few-shot problem (Section 2.5.1.2). Since the number of arcs at distance k grows quickly in a scale-free graph, 93 we either need to keep K low or employ sampling strategies similarly to Graphsage (Section 4.3.3). Furthermore, the Wasserstein distance is hard to compute exactly; entropic regularization of the objective has been proposed. In particular, W_1 can be efficiently computed with Sinkhorn iterations (Cuturi 2013).

Refining Linguistic and Topological Features

While the nonparametric method presented in the previous section manages to consider both the linguistic and topological features, it processes them in isolation. In this section, we propose a scheme that allows both the encoder of linguistic and topological features to adapt to each other in a training process. Conceptually, this is somewhat similar to Selfore (Section 2.5.7). As a reminder, Selfore is a clustering method that purifies relation clusters by optimizing BERTcoder such that samples with close linguistic forms are pushed closer. In our scheme, we propose to refine both linguistic and topological features with respect to each other. In this way we hope to both enforce $\mathcal{H}_{\text{CTX}(1-\text{ADJACENCY})}$ and the following assumption:

Assumption $\mathcal{H}_{1\text{-NEIGHBORHOOD}}$: Two samples with the same neighborhood in the relation extraction graph convey the same relation.

6205
$$\forall a, a' \in \mathcal{A} \colon \mathcal{N}(a) = \mathcal{N}(a') \implies \rho(a) = \rho(a')$$

Note that this is the converse of the weak distributional hypothesis on relation extraction graph stated in Section 4.4.2. We need to make the modeling hypothesis in this direction since in the unsupervised relation extraction problem, we do not have access to relations and therefore can't To be precise Equation 4.9 defines a distance between samples from the Euclidean distances between neighboring samples—that is samples with an entity in common. The distance W_1 is the cost of the optimal transport plan between two sets of Dirac deltas corresponding to the neighborhoods of the

 92 The 1-Wasserstein distance is defined on top of a metric space; therefore, the difference between two neighbors must be defined using the Euclidean distance. We can't use dot product as usually done with BERT representations (see for example Equation 2.9). However, we can slightly change Equation 4.9 to use the dot product for the computation of the linguistic similarity (the term k = 0). In this case, however, d would no longer satisfy the properties of a metric.

 93 Remember that the diameter of the (scale-free) graph is in the order of $\log \log n$.

As a reminder, $\mathcal{H}_{\text{CTX}(1-\text{ADJACENCY})}$ states that two samples with similar contextualized embeddings convey similar relations. See Appendix B.

6216

6217

6218

6221

6222

6223

6227

6228

6229

6230

6231

6232

6233

6234

6235

6236

6237

6238

6239

6240

6241

6242

6243

6244 6245 6246

6247 6248

6249

6250

6251

6252

6253

6254

6255

6256

6257

6258

6259

6260

6261

6262

6264

6211 enforce an hypothesis between samples conveying the same relations. We posit that by balancing $\mathcal{H}_{\text{CTX}(1\text{-ADJACENCY})}$ and $\mathcal{H}_{1\text{-NEIGHBORHOOD}}$ we are able to exploit the structure induced by both sources information in an unsupervised samples $(s, e) \in \mathcal{D}$: the sentence s and entities e, whereas Selfore 6215 only relies on the sentence s.

To define the topological and linguistic distance between two samples, we use the distance function defined by Equation 4.9. For computational reasons, we set K = 1, which means that our model is 1-localized. The linguistic distance is simply the distance between the Bertcoder of the samples' sentences. In other words, it is $d(a, a'; [1, 0]^T)$. On the other hand, the topological distance can be defined as the distance between the two neighborhoods, in other words, $d(a, a'; [0, 1]^T)$. We propose to train BERTcoder such that these two distances coincide more. In practice, this can be achieved with a triplet loss similar to the one used by TransE (Section 1.4.2.3). Given three arcs $a \in \mathcal{A}^3$, we ensure the two distances 6226 are similar between the two first arcs a_1 and a_2 , and we contrast these distances using the third arc a_3 . This translates to the following loss:

$$\begin{split} \mathcal{L}_{\text{LT}}(a_1, a_2, a_3) &= \max \begin{pmatrix} 0, \zeta + 2 \big(d(a_1, a_2, [1, 0]^\mathsf{T}) - d(a_1, a_2, [0, 1]^\mathsf{T})\big)^2 \\ &- \big(d(a_1, a_2, [1, 0]^\mathsf{T}) - d(a_1, a_3, [0, 1]^\mathsf{T})\big)^2 \\ &- \big(d(a_1, a_3, [1, 0]^\mathsf{T}) - d(a_1, a_2, [0, 1]^\mathsf{T})\big)^2 \end{pmatrix}, \end{split}$$

where $\zeta > 0$ is a hyperparameter defining the maximum margin we seek to enforce between the true distance-error and the negative distance-error. By randomly sampling arcs triplets $a \in \mathcal{A}^3$, we can fine-tune a BERTcoder in an unsupervised fashion such that it captures both linguistics and topological features. During evaluation, the procedure described in Section 4.4.2 can be reused, such that both linguistic representations refined by the topological structure and the topological representations refined by the linguistic structure are used jointly. However, both distances could be used independently, for example if a sample contains unseen entities, or on the contrary if we want to assess which relation links two entities without any supporting sentence.

Intuitively, we want to optimize the mean squared error (MSE) between the linguistic and topological features of all pairs of arcs $(d(a_1, a_2, [1, 0])$ $d(a_1, a_2, [0, 1]^{\mathsf{T}}))^2$. However, this loss could be optimized by encoding all arcs into a single point. The output of BERTcoder would then be constant. Therefore, we need to regularize the MSE loss such that distances that shouldn't be close are not. This is the point of the triplet loss; we contrast the positive distance delta with a negative one. While $d(a_1, a_2, [1, 0]^{\mathsf{T}})$ and $d(a_1, a_2, [0, 1]^{\mathsf{T}})$ should be close to each other (because of $\mathcal{H}_{1\text{-NEIGHBORHOOD}}$), they shouldn't be close to any distance involving a third sample a_3 . This ensures that our model does not collapse.

Experiments

Matching the blanks was trained on a huge unsupervised dataset that is not publicly available (Soares et al. 2019). To ensure reproducibility, we instead attempt to train on T-REX (Section C.7, Elsahar et al. 2018). The evaluation is done in the few-shot setting (Section 2.5.1.2) on the FewRel dataset (Section C.2) in the 5-way 1-shot setup. Our code is available at https://esimon.eu/repos/gbure.

The Bertcoder model we use is the entity markers-entity start described in Section 2.3.7, based on a bert-base-cased transformer. We use a BERTcoder with no post-processing layer for the standalone BERT model. The MTB model is followed by a layer norm even during pre-training as described by Soares et al. (2019). The MTB similarity function remains a dot product but was rescaled to be normally distributed. When augmenting MTB with a GCN, we tried both the Chebyshev approximation described in Section 4.3.2 and the mean aggregator of Section 4.3.3, however we were only able to train de Chebyshev variant at the time of writing. The nonparametric WL algorithm uses a dot product for linguistic similarity and

Elsahar et al., "T-REX: A Large Scale Alignment of Natural Language with Knowledge Base Triples" LREC 2018

4.6 Conclusion 119

6265 a Euclidean 1-Wasserstein distance for topological distance; the hyperparameters are $\lambda = [-1, 0.2]^{\mathsf{T}}$.

We report our results in Table 4.2. The given numbers are accura-6268 cies on the subset of FewRel with at least one neighbor in T-REX. The accuracies on the whole dataset are 73.74% for linguistic features alone (BERT) and 77.54% for MTB. Our results for MTB are still slightly below what Soares et al. (2019) report because of the BERT model size mismatch and the smaller pre-training dataset. The result gap is within expectations, as already reported by other works that used a similar setup on the supervised setup (Qu et al. 2020). On the other hand, our accuracy for a standalone BERT is higher than what Soares et al. (2019) report; we suspect this is due to our removal of the randomly initialized post-processing laver.

The top half of Table 4.2 reports results for nonparametric models. These models were not trained for the relation extraction task; they simply exploit an MLM-pretrained BERT in clever ways. As we can see, while topological features are a bit less expressive to extract relations by themselves, they still contain additional information that can be used jointly with linguistic features—this is what the nonparametric WL model does.

For parametric models, we have difficulties training on T-REX because of its relative small size. In practice 66.89% of FewRel entities are already mentioned in T-REX. However, a standard 5-way 1-shot problem contains $(1+5) \times 2 = 12$ different entities. We measure the empirical probability that all entities of a few-shot problem are connected in T-REX to be around 0.54%. Furthermore, we observe that MTB augmented with a GCN performs worse than a standalone MTB despite adding a single linear layer to the parameters (the BERTcoder of the linguistic and topological distances are shared). These are still preliminary results, however, it seems the small size of T-REX coupled with the large amount of additional information presented to the model cause it to overfit on the train data. We observe a similar problem with the triplet loss model of Section 4.4.3. At the time of writing, our current plan is to attempt training on a larger graph, similar to the unsupervised dataset of Soares et al. (2019).

4.6 Conclusion

6266

6267

6269

6271

6272

6273

6274

6275

6276

6277

6278

6279

6280

6281

6282

6283

6284

6285

6286

6287

6288

6289

6290

6291

6292

6294

6295

6296

6297

6298 6299 6300

6301 6302

6303

6304

6305

6306

6307

6308

6309

6310

6311

6312

6313

6314

6315

In this chapter, we explore aggregate approaches to unsupervised relation extraction using graphs. In Section 4.2, we show that a large amount of information can be leveraged from the neighborhood of a sample. This, together with the observation that previous unsupervised methods always ignored the neighborhood of a sample at inference, opens a new research direction for unsupervised methods. In Section 4.4, we propose several models that make use of the neighborhood information. In particular, we propose a novel unsupervised training loss in Section 4.4.3, which makes very few modeling assumptions while still being able to exploit the neighborhood information both at training and prediction time.

Our contributions lie in using a multigraph with arcs attributed with sentences (Sections 4.1), our method to approximate the quantity of information extractible from this graph (Sections 4.2) and our proposed approach to utilize this additional information (Section 4.4). Despite encouraging early results showing the soundness of using the relation extraction graph, at the present time we only improved nonparametric models. More

Model	Accuracy
Linguistic (BERT) Topological (W_1) Nonparametric WL	69.46 65.75 72.18
MTB MTB GCN-Chebyshev	78.83 76.10

Table 4.2: Preliminary results FewRel valid accuracies of graph-based approaches. To better evaluate the efficiency of topological features, we report results on the subset of the dataset that is connected in T-REX.

Conclusion

6385

6388

6389

6391

6392 6393 6394

6395 6396

6397 6398

6414

6417 6418 6419

6420

6421

6422

6423

6424

6425

6426

During this Ph.D. candidacy, I—mostly 94—focused on the study of unsu-6386 pervised relation extraction. In this task, given a set of tagged sentences and pairs of entities, we seek the set of conveyed facts (e_1, r, e_2) , such that r embodies the relationship between e_1 and e_2 expressed in some sample. To tackle this task, we follow two main axes of research: first, the question of how to train a deep neural network for unsupervised relation extraction; second, the question of how to leverage the structure of an unsupervised dataset to gain additional information for the relation extraction task.

With the occasional—and deeply appreciated—distraction of Syrielle Montariol on unrelated NLP projects (Montariol et al. 2022).

Summary of Contributions

For more than a decade now, the field of machine learning has been overrun by deep learning approaches. Since I started working on unsupervised relation extraction in late 2017, the task followed the same fate. The VAE model of Marcheggiani and Titov (2016) started introducing deep learning methods to the task. However, it was still limited by a sentence representation based on hand-engineered features. My first axis of research was to partake in this deep learning transition (Chapter 3). Subsequently, the use of deep learning was made simpler with the replacement of CNN and LSTM-based models with pre-trained transformers. Indeed, a model like BERT (Devlin et al. 2019) performs reasonably well on unsupervised relation extraction "out of the box." This was exploited by others, in the clustering setup by Selfore (X. Hu et al. 2020), and in the few-shot setup by MTB (Soares et al. 2019). My second axis of research was to exploit the regularities of the dataset to leverage additional information from its structure (Chapter 4). While some works already used this information in supervised relation extraction (Chen et al. 2006; Zhao et al. 2019), unsupervised models made no attempt at modeling it explicitly. Our proposed approaches are based on a graph representation of the dataset. As we have shown, they inscribe themselves in a general revival of graph-based approaches in deep learning (Hamilton et al. 2017; Kipf and Welling 2017). We now describe the three main contributions we can draw from our work.

Marcheggiani and Titov, "Discrete-State Variational Autoencoders for Joint Discovery and Factorization of Relations" TACL 2016

X. Hu et al., "Selfore: Self-supervised Relational Feature Learning for Open Relation Extraction" EMNLP 2020 Soares et al., "Matching the Blanks: Distributional Similarity for Relation Learning" ACL 2019

Literature review with formalized modeling assumptions.

In Chapter 2, we presented relevant relation extraction models from the late 1990s until today. We first introduced supervised approaches, which we split into two main blocks:

Sentential methods extract a relation for each sample in isolation. In this setup, there is no difference between evaluating a model on a single dataset with a thousand samples or a thousand datasets containing

122 Conclusion

one sample each. Indeed, these models do not model the interactions between samples.

Aggregate methods map a set of unsupervised samples to a set of facts 6430 at once. There is not necessarily a direct correspondence between 6431 extracted facts and samples in the dataset, even though most ag-6432 gregate models still provide a sentential prediction. In this setup, a 6433 dataset containing a single sentence would be meaningless; it would 6434 boil down to a sentential approach. 6435

6427 6428

6429

6436

6437

6438

6439

6440

6441

6442

6443

6444

6445

6446

6447

6448 6449 6450

6451

6452

6453

6454

6457

6458

6459

6461

6462 6463

6464

6465

6466

6467

6468

6469

6470

6471

6472

6473 6474

6475

6476

6477

6478

6480

This distinction can also be made for unsupervised models, and indeed Chapter 3 follows mostly a sentential approach, whereas Chapter 4 purposes to introduce the aggregate approach to the unsupervised setting.

In Chapter 2, we also presented unsupervised relation extraction models. Unsupervised models need to rely on modeling hypotheses to capture the notion of relation. While these hypotheses are not always clearly stated in articles, they are central to the design of unsupervised approaches. For our review, we decided to exhibit the key modeling hypotheses of relevant models. Formalizing these hypotheses allows us to have a clear understanding of what kind of relations cannot be modeled by a given model. Furthermore, it simplifies the usually challenging task of designing an unsupervised relation extraction loss.

Regularizing discriminative approaches for deep encoders.

In Chapter 3, we introduced the first unsupervised model that does not rely on hand-engineered features. In particular, we identified two critical weaknesses of previous discriminative models which hindered the use of deep neural networks. These weaknesses relate to the model's output, 6455 which tends to collapse to a trivial—either deterministic or uniform— 6456 distribution. We introduced two relation distribution losses to alleviate these problems: a skewness loss pushes the prediction away from a uniform distribution, and a distribution distance loss prevents the output from collapsing to a deterministic distribution. This allowed us to train 6460 a PCNN model to cluster unsupervised samples in clusters conveying the same relation.

Exploiting the dataset structure using graph-based models.

In Chapter 4, we investigated aggregate approaches for unsupervised relation extraction. We encoded the relation extraction problem as a graph labeling—or attributing—problem. We then showed that information can be leveraged from this structure by probing distributional regularities of random paths. To exploit this information, we designed an assumption using our experience from Chapter 2 to leverage the structure of the graph to supervise a relation extraction model. We then proposed an approach based on this hypothesis by modifying the Weisfeiler-Leman isomorphism test to use a 1-Wasserstein distance.

From a higher vantage point, we can say that we first assisted the development of deep learning approaches for the task of unsupervised relation extraction, and then helped open a new direction of research on aggregate approaches in the unsupervised setup using graph-based models. Both of these research objects were somewhat natural developments following current trends in machine learning research.

As a reminder, the modeling hypotheses are listed in Appendix B.

Perspectives

6481

 $6482 \\ 6483$

6484

6485

6486

6487

6488

6489

6490

6491

6492

6493

6494

6495

6496

6497

6498

6499

6500

6501

6502

6503

6504

6505

6506

6507

6508

6509

6510

6511

6512

6513

6514

6515

 $6516 \\ 6517$

6518

6519

6520

6521

6522

6523

6524

6525

6526

6527

6528

6529

 $6530 \\ 6531$

6532

Using language modeling for relation extraction. A recent trend in NLP has been to encode all tasks as language models. The main embodiment of this trend is T5 (Raffel et al. 2020). T5 is trained as a masked language model (MLM, Section 1.3.4.2) on a sizeable "common crawl" of the web. Then, it is fine-tuned by prefixing the sequence with a task-specific prompt such as "translate English to German:". Relation extraction can also be trained as a text-to-text model in the supervised setup (Trisedya et al. 2019). Extending this model to the unsupervised setup—for example, through the creation of pseudo-labels—could allow us to leverage the large amount of linguistic information contained in the T5 parameters. In the same vein, Ushio et al. (2021) propose to use predefined and learned prompts for relation prediction, for example by filling in the following template: "Today, I finally discovered the relation between e_1 and e_2 : e_1 is the $\langle BLANK/ \rangle$ of e_2 ."

More generally, relation extraction is closely related to language models. The first model we experimented on during this Ph.D. candidacy was a pre-trained language model used to fill sentences such as "The capital of Japan is <BLANK/>." While Vaswani et al. (2017) was already published at the time, pre-trained transformer language models were not widely available yet. We used a basic LSTM, which was strongly biased in favor of entities often appearing in the dataset. In practice, the model predicted "London" as the capital of most small countries. However, as we showcased in Section 2.5.6, large transformer-based models such as BERT (Devlin et al. 2019) perform well out-of-the-box on unsupervised relation extraction. An additional argument in favor of transformer-based language models comes from Chapter 3. Indeed, the fill-in-the-blank model seeks to predict an entity blanked in the input; this is similar to the MLM task. More abstractly, language purposes to describe a reality which can be understood—among other things—through the concept of relation. And indeed, if one understands language, one must understand the relations conveyed by language. Using a model of language as a basis for a model of relations is promising, as long as the semantic fragment of language unrelated to relations can be discarded.

Dataset-level modeling hypotheses. In the past few years, graph-based approaches have gained traction in the information extraction field (Fu et al. 2019; Qian et al. 2019) and we can only expect this interest to continue growing in the future. While knowledge of the language should be sufficient to understand the relation underlying most samples, it is challenging to design an unsupervised loss solely relying on linguistic information. Furthermore, following distributional linguistics, language—and thus relations conveyed by language—are acquired through structured repetitions. The concept of repetition captured by graph adjacency can therefore also provide a theoretical basis for the design of modeling hypotheses. We can even argue that capturing the structure of the data is an ontologically prior modeling level. For this reason, we think that relation graphs should provide a better basis for the formulation of modeling hypotheses.

Complex relations. Several simplifying assumptions were made to define the relation extraction task. For example, we assume all relations to be binary, holding between exactly two entities. However, *n*-ary relations

Raffel et al., "Exploring the Limits of Transfer Learning with a Unified Textto-Text Transformer" JMLR 2020 The name T5 comes from "Text-To-Text Transfer Transformer" since it recasts every NLP task as a text-to-text

problem.

Ushio et al., "Distilling Relation Embeddings from Pretrained Language Models" 2021

Vaswani et al., "Attention is All you Need" Neurips 2017

Qian et al., "GraphIE: A Graph-Based Framework for Information Extraction" 2019 Conclusion

6535 are needed to model complex interrelationships. For example, encoding the fact that "a drug e_1 can be used to treat a disease e_2 when the patient has genetic mutation e_3 " necessitates a ternary relation. This problem has been tackled for a long time (McDonald et al. 2005; Song et al. 2018). The graph-based approaches have a natural extension to n-ary relation in the form of hypergraphs, which are graphs with n-ary edges. Since the hypergraph isomorphism problem can be polynomially reduced to the standard graph isomorphism problem (Zemlyachenko et al. 1985), we can expect n-ary extension of graph-based relation extraction approaches to work as well as standard relation extraction.

A related problem is the one of fact qualification. The fact "Versailles 6546 capital of France" only held until the 1789 revolution. In the Wikidata parlance, these kinds of details are called *qualifiers*. In particular, the tem-6548 poral qualification can be critical to certain relation extraction datasets (Jiang et al. 2019). Some information extraction datasets already include this information (Mesquita et al. 2019); however, little work has been made in this direction yet. Qualifiers could be generated from representations of relations in a continuous manifold such as the one induced by a similarity space for few-shot evaluation. However, learning to map relation embeddings to qualifiers in an unsupervised fashion might prove difficult.

Appendix A

6605

6606

6607

6608

6611

6612

6613

6614

6615

6616

6617

6618

6619

6620

6621

6622

6623

6624

6626

6627

6628

6629

6630

6631

6634

6635

6637

6638

6639

Résumé en français

Meta-résumé Détecter les relations exprimées dans un texte est un problème fondamental de la compréhension du langage naturel. Il constitue un pont entre deux approches historiquement distinctes de l'intelligence artificielle, celles à base de représentations symboliques et distribuées. Cependant, aborder ce problème sans supervision humaine pose plusieurs problèmes et les modèles non supervisés ont des difficultés à faire écho aux avancées des modèles supervisés. Cette thèse aborde deux lacunes des approches non supervisées : le problème de la régularisation des modèles discriminatifs et le problème d'exploitation des informations relationnelles à partir des structures des jeux de données. La première lacune découle de l'utilisation de réseaux neuronaux profonds. Ces modèles ont tendance à s'effondrer sans supervision. Pour éviter ce problème, nous introduisons deux fonctions de coût sur la distribution des relations pour contraindre le classifieur dans un état entraînable. La deuxième lacune découle du développement des approches au niveau des jeux de données. Nous montrons que les modèles non supervisés peuvent tirer parti d'informations issues de la structure des jeux de données, de manière encore plus décisive que les modèles supervisés. Nous exploitons ces structures en adaptant les méthodes non supervisées existantes pour capturer les informations topologiques à l'aide de réseaux convolutifs pour graphes. De plus, nous montrons que nous pouvons exploiter l'information mutuelle entre les données topologiques et linguistiques pour concevoir un nouveau paradigme d'entraînement pour l'extraction non supervisée de relations.

Le monde est doté d'une structure, qui nous permet de le comprendre. Cette structure est en premier lieu apparente à travers la répétition de nos expériences sensorielles. Parfois, nous voyons un chat, puis un autre chat. Les entités émergent de la répétition de l'expérience de félinité que nous avons ressentie. De temps en temps, nous pouvons également observer un chat à l'intérieur d'un carton ou une personne à l'intérieur d'une pièce. Les relations sont le mécanisme explicatif qui sous-tend ce deuxième type de répétition. Une relation régit une interaction entre au moins deux objets. Nous supposons qu'une relation à l'intérieur existe parce que nous avons vécu à plusieurs reprises la même interaction entre un conteneur et son contenu. Le vingtième siècle a été traversé par le développement du structuralisme, qui considérait que les interrelations entre phénomènes étaient plus éclairantes que l'étude des phénomènes pris isolément. En d'autres termes, nous pourrions mieux comprendre ce qu'est un chat en étudiant

- de la trigonométrie, je vais te donner un problème: Un navire est en mer, il est parti de Boston chargé de coton, il jauge 200 tonneaux; il fait voile vers le Havre, le grand mât est cassé, il y a un mousse sur le gaillard d'avant, les passagers sont au nombre de douze, le vent souffle N.-E.-E., l'horloge marque 3 heures un quart d'après-midi, on est au mois de mai... On demande l'âge du capitaine?
 - Gustave Flaubert, « Lettre du 16 mai 1843 à sa sœur » (1926) Flaubert se moque de l'enseignement mathématique à « son vieux rat » (Caroline Flaubert). Celleci ne répondit pas en prenant en compte la corrélation entre la responsabilité de diriger un navire jaugeant 200 tonneaux et l'avancée de la carrière du capitaine.
- 66 À travers l'espace feuilleté des vingt-sept pairs, Faustroll évoqua vers la troisième dimension :

De Baudelaire, le Silence d'Edgard Poë, en ayant soin de retraduire en grec la traduction de Baudelaire.

— Alfred Jarry, Gestes et opinions du docteur Faustroll (1911)



Le chat du Cheshire de Tenniel (1889) vous fournit une expérience de *félinité*.

126 A Résumé en français

6643 ses relations avec d'autres entités plutôt qu'en énumérant les caractéristiques de notre expérience de la félinité. De ce point de vue, le concept de 6645 relation est crucial dans notre compréhension du monde.

Les langues naturelles saisissent la structure sous-jacente de ces répé-6647 titions à travers un processus que nous ne comprenons pas entièrement. 6648 L'un des objectifs de l'intelligence artificielle, appelé compréhension du 6649 langage naturel, est d'imiter ce processus à l'aide d'algorithmes. Puisque ce but nous échappe encore, nous nous efforçons d'en modéliser seulement des parties. Cette thèse, suivant la perspective structuraliste, se concentre sur l'extraction des relations véhiculées par la langue naturelle. En supposant que la langue naturelle est représentative de la structure sous-jacente des expériences sensorielles, 95 nous devrions être en mesure de capturer les relations en exploitant uniquement les répétitions, c'est-à-dire de manière non supervisée.

A.ı Contexte

6646

6650

6651

6652

6653

6654

6656

6657

6658

6659

6660

6661

6662

6663

6664

6665

6666

6667

6668

6669

6670

6671

6672

6673

6674

6675

6676

6677

6678

6679

6680

6681

6682

6683

6684

6685

6686

6687

6688

6689

6690

6691

6692

6693

L'extraction de relations peut nous aider à mieux comprendre le fonctionnement des langues. Par exemple, la question de savoir s'il est possible d'apprendre une langue à partir d'une petite quantité de données reste une question ouverte en linguistique. L'argument de la pauvreté du stimulus affirme que les enfants ne devraient pas être capable d'acquérir des compétences linguistiques en étant exposés à si peu de données.⁹⁶ Il s'agit de l'un des principaux arguments en faveur de la théorie controversée de la grammaire universelle. Capturer des relations à partir de rien d'autre qu'un petit nombre d'expressions en langue naturelle serait un premier pas vers la réfutation de l'argument de la pauvreté du stimulus.

Ce type de motivation derrière le problème d'extraction de relations cherche à avancer l'épistémè. 97 Cependant, la plupart des avancées sur cette tâche découlent d'une recherche de technè. 98 L'objectif final est de construire un système ayant des applications dans le monde réel. Dans cette perspective, l'intelligence artificielle a pour but de remplacer ou d'assister les humains dans des tâches spécifiques. La plupart des tâches nécessitent une certaine forme de connaissances techniques (par exemple, le diagnostic médical nécessite la connaissance des relations entre symptômes et maladies). Le principal vecteur de connaissances est le langage (par exemple, à travers l'éducation). Ainsi, l'acquisition de connaissances à partir d'énoncés en langue naturelle est un problème fondamental pour les systèmes destinés à avoir des applications concrètes.

Alex et al. (2008) présentent une analyse de l'impact des systèmes d'extraction de connaissances à partir de textes sur un problème concret. Leur article montre que les annotateurs humains peuvent utiliser un système d'apprentissage automatique pour mieux extraire un ensemble d'interactions protéine-protéine de la littérature biomédicale. Il s'agit clairement d'une recherche de technè : les interactions protéine-protéine ne sont pas de nouvelles connaissances, elles sont déjà publiées; cependant, le système améliore le travail de l'opérateur humain.

Cet exemple d'application est révélateur du problème plus vaste de l'explosion informationnelle. La quantité d'informations publiées n'a cessé de croître au cours des dernières décennies. L'apprentissage automatique peut être utilisé pour filtrer ou agréger cette grande quantité de données. Pour ce genre de tâches, l'objet d'intérêt n'est pas le texte en lui-même

Les relations — quoique dans un sens plus restreint — sont l'un des dix pr'edicaments d'Aristote, les catégories d'objets d'appréhension humaine (GRACIA et Newton 2016).

95 Les répétitions d'expériences sensorielles et de mots n'ont pas à être nécessairement identiques. Nous ne nous préoccupons ici que de la possibilité de résoudre les références. Même si nos expériences d'arbres s'accompagnent généralement d'expériences d'écorces, les mots « arbre » et « écorce » ne cooccurrent pas aussi souvent dans des expressions en langue naturelle. Cependant, leur relation méronymique est intelligible à la fois par l'expérience d'arbres et, entre autres, par l'utilisation de la préposition « de » dans les mentions écrites d'écorces.

 96 Ce qui impliquerait qu'une partie de la maîtrise du langage est innée.

- 97 Du grec ancien ἐπιστήμη : connaissance, savoir.
- 98 Du grec ancien τέχνη : technique, art.

Alex et al., "Assisted curation : does text mining really help?" PSB 2008

A.1 Contexte 127

6697 mais la sémantique véhiculée, sa signification. Une question se pose alors : comment définir la sémantique que l'on cherche à traiter? En effet, la définition du concept de « sens » fait l'objet de nombreuses discussions dans la communauté philosophique. Bien que certains sceptiques, comme Quine, ne reconnaissent pas le sens comme un concept essentiel, ils estiment qu'une description minimale du sens devrait au moins englober la reconnaissance de la synonymie. Cela fait suite à la discussion ci-dessus sur la reconnaissance des répétitions : si dest une répétition de A, nous devrions pouvoir dire que det resont synonymes. En pratique, cela implique que nous devrions être en mesure d'extraire des classes de formes linguistiques ayant la même signification ou le même référent — la différence entre les deux n'est pas pertinente pour notre problème.

6700

6701

6704

6705

6706 6707

6708 6709

6710

6711

6712

6713

6714

6715

6716

6719

6720

6722

6723

6724

6726

6727

6728

6729

6730

6731

6732

6733

6734

6735

6736

6737

6738

6739

6740

6741

6742

6743

6744

6745

6746

6747

6748

Bien que la discussion au sujet du sens soit essentielle pour définir la notion de relation qui nous intéresse, il est important de noter que nous travaillons sur la langue naturelle; nous voulons extraire des relations à partir de textes, et non de répétitions d'entités abstraites. Pourtant, la correspondance entre les signifiants linguistiques et leur signification n'est pas bijective. Nous pouvons distinguer deux types de désalignement entre les deux : soit deux expressions renvoient au même objet (synonymie), soit la même expression renvoie à des objets différents selon le contexte dans lequel elle apparaît (homonymie). La première variété de désalignement est la plus courante, surtout au niveau de la phrase. Par exemple, « Paris est la capitale de la France » et « la capitale de la France est Paris » véhiculent le même sens malgré des formes écrites et orales différentes. Au contraire, le second type est principalement visible au niveau des mots. Par exemple, la préposition « de » dans les phrases « frémir de peur » et « Bellérophon de Corinthe » traduit soit une relation causé par soit une relation né à. Pour distinguer ces deux utilisations de « de, » nous pouvons utiliser des identifiants de relation tels que P828 pour causé par et P19 pour né à. Un exemple avec des identifiants d'entités — qui ont pour but d'identifier de manière unique les concepts d'entité — est donné dans la marge.

Alors que la discussion qui précède donne l'impression que tous les objets s'inscrivent parfaitement dans des concepts clairement définis, en pratique, c'est loin d'être le cas. Très tôt dans la littérature de la représentation des connaissances, Brachman (1983) a remarqué la difficulté de définir clairement des relations apparemment simples telles que instance de (P31). Ce problème découle de l'hypothèse selon laquelle la synonymie est transitive et, par conséquent, induit des classes d'équivalence. Cette hypothèse est assez naturelle puisqu'elle s'applique déjà au lien entre le langage et ses références : même si deux chats peuvent être très différents l'un de l'autre, nous les regroupons sous le même signifiant. Cependant, la langue naturelle est flexible. Lorsque nous essayons de capturer l'entité « chat, » il n'est pas tout à fait clair si nous incluons « un chat avec le corps d'une tarte aux cerises » dans les expériences ordinaires de chat. 99 Pour contourner ce problème, certains travaux récents sur le problème d'extraction de relations (Han et al. 2018) définissent la synonymie comme une association continue intransitive. Au lieu de regrouper les formes linguistiques dans des classes bien définies partageant un sens unique, ils extraient une fonction de similarité mesurant la ressemblance de deux objets.

Maintenant que nous avons conceptualisé notre problème, concentronsnous sur l'approche technique que nous proposons. Tout d'abord, pour résumer, cette thèse se concentre sur l'extraction non supervisée de relations à partir de textes. 100 Les relations étant des objets capturant les



Paris (Q162121) n'est ni la capitale de la France, ni le prince de Troie, c'est le genre de la parisette à quatre feuilles. La capitale de la France est Paris (Q90) et le prince de Troie, fils de Priam, Pâris (Q167646). Illustration tirée de Redouté (1802).

66 La signification, c'est ce que devient l'essence, une fois divorcée d'avec l'objet de la référence et remariée au

> Willard Van Orman Quine. "Main Trends in Recent Philosophy: Two Dogmas of Empiricism" (1951)

Traduction de Laugier (2004)

Brachman, "What is-a Is and Isn't : An Analysis of Taxonomic Links in Semantic Networks" Computer 1983

⁹⁹ Le lecteur qui décrirait une telle entité comme étant un chat est invité à remplacer diverses parties du corps de ce chat imaginaire par des aliments jusqu'à ce que cesse son expérience de félinité.

Han et al., "FewRel : A Large-Scale Supervised Few-Shot Relation Classification Dataset with State-of-the-Art Evaluation" EMNLP 2018

 100 Nous utilisons le texte car il s'agit de l'expression la moins ambiguë et la plus facile à traiter de la langue.

128 A Résumé en français

6751 interactions entre les entités, notre tâche est de trouver la relation reliant deux entités données dans un texte. Par exemple, dans les trois exemples suivants où les entités sont soulignées :

6753

6754

6755

6756

6757

6758

6759

6760 6761

6762

6763

6764

6765

6766

6767

6768

6769

6770

6772

6773

6774

6775

6776

6777

6778

6779

6780

6781

6782

6783

6784

6785

6786

6788

6789

6790

6792

6793

6797

6798

6799

6800

6801

 $Megrez_{e_1}$ est une étoile de la constellation circumpolaire nord $\overline{\text{de la Grande Ourse}}_{e_2}$.

 $\operatorname{Posidonios}_{e_1}$ était un philosophe, astronome, historien, ma- $\overline{\text{th\'ematicien}}$ et professeur grec originaire d'Apamée $_{e_2}$.

 $\operatorname{Hipparque}_{e_1}$ est né à $\operatorname{Nic\acute{e}e}_{e_2}$, et est probablement mort sur l'île de Rhodes, en Grèce.

nous souhaitons reconnaître que les deux dernières phrases véhiculent la même relation — dans ce cas, e_1 né à e_2 (P19) — ou du moins, suivant la discussion du paragraphe précédent sur la difficulté de définir des classes de relations, nous voulons reconnaître que les relations exprimées par les deux derniers échantillons sont plus proches l'une de l'autre que celle exprimée par le premier échantillon. Nous avançons que cela peut être réalisé par des algorithmes d'apprentissage automatique. En particulier, nous étudions comment aborder cette tâche en utilisant l'apprentissage profond. Bien que l'extraction de relations puisse être abordée comme un problème de classification supervisée standard, l'étiquetage d'un jeu de données avec des relations précises est une tâche fastidieuse, en particulier lorsque l'on traite des documents techniques tels que la littérature biomédicale étudiée par Alex et al. (2008). Un autre problème fréquemment rencontré par les annotateurs est la question de l'applicabilité d'une relation, par exemple, l'expression « le père $_{e_2}$ fondateur du $pays_{e_1}$ » doit-elle être étiquetée avec la relation produit-producteur?¹⁰¹ Nous examinons maintenant comment l'apprentissage profond est devenu la technique la plus prometteuse pour s'attaquer aux problèmes de traitement de la langue naturelle.

La matière première du problème d'extraction de relations est le langage. Le traitement automatique de la langue naturelle (TAL)¹⁰² était déjà une direction de recherche importante dans les premières années de l'intelligence artificielle. On peut le voir du point de vue épistémè dans l'article fondateur de Turing (1950). Cet article propose la maîtrise du langage comme preuve d'intelligence, dans ce qui est maintenant connu sous le nom de test de Turing. La langue était également un sujet d'intérêt pour des objectifs de technè. En janvier 1954, l'expérience de Georgetown-IBM tente de démontrer la possibilité de traduire le russe en anglais à l'aide d'ordinateurs (Dostert 1955). L'expérience proposait de traduire soixante phrases en utilisant un dictionnaire bilingue pour traduire individuellement les mots et six types de règles grammaticales pour les réorganiser. Les premières expériences ont suscité beaucoup d'attentes, qui ont été suivies d'une inévitable déception, entraînant un « hiver » durant lequel les fonds attribués à la recherche en intelligence artificielle ont été restreints. Si la traduction mot à mot est assez facile dans la plupart des cas, la traduction de phrases entières est beaucoup plus difficile. La mise à l'échelle de l'ensemble des règles grammaticales dans l'expérience de Georgetown-IBM s'est avérée impraticable. Cette limitation n'était pas d'ordre technique. Avec l'amélioration des systèmes de calcul, davantage de règles auraient pu facilement être codées. L'un des problèmes identifiés à l'époque était celui de la compréhension du sens commun. 103 Pour traduire ou, plus généralement, traiter une phrase, il faut la comprendre dans le contexte du monde dans lequel elle a été prononcée. De simples règles de réécriture ne peuvent pas rendre compte de ce processus. 104 Pour pouvoir traiter des

Nous utilisons les identifiants Wikidata (https://www.wikidata.org) pour indexer les entités et les relations. Les identifiants des entités commencent par Q, tandis que les identifiants des relations commencent par P. Par exemple, Q35120 est une entité.



Ariane se réveille sur le rivage de Naxos où elle a été abandonnée, peinture murale d'Herculanum dans la collection du British Museum (100 av. n. è.-100 de n. è.). Le navire au loin peut être identifié comme étant le bateau de Thésée, pour l'instant. Selon le point de vue philosophique du lecteur (Q1050837), son identité en tant que bateau de Thésée pourrait ne pas per-

 101 L'annotateur de ce morceau de phrase dans le jeu de données SemEval 2010 Task 8 a considéré qu'il exprimait effectivement la relation produitproducteur. La difficulté d'appliquer précisément une définition est un argument supplémentaire en faveur des approches basées sur les fonctions de similarité par rapport aux approches de classification.

 $^{102}\ natural\ language\ processing\ ({\rm NLP})$ TURING, "Computing Machinery and Intelligence" Mind 1950

 $^{103}\ commonsense\ knowledge$

 104 Par ailleurs, la grammaire est encore un domaine de recherche actif. Nous ne comprenons pas parfaitement la réalité sous-jacente capturée par la plupart des mots et sommes donc incapables d'écrire des règles formelles complètes pour leurs usages. Par exemple, Marque-Pucheu (2008) présente un article de linguistique traitant de l'utilisation des prépositions françaises « de » et « à. » C'est l'un des arguments en faveur des approches non supervisées; en évitant d'étiqueter manuellement les jeux de données, nous évitons la limite des connaissances des annotateurs humains.

白

6805 phrases entières, un changement de paradigme était nécessaire.

6806

6807

6808

6812

6820

6822

6823

6824

6825

6826

6827

6828

6830

6831

6832

6834

6835

6836

6837

6838 6839 6840

 $6841 \\ 6842$

 $6843 \\ 6844$

6845

6846

6847

6848

6850

6851

6852

6853

6854

6855

6856

Une première évolution a eu lieu dans les années 1990 avec l'avènement des approches statistiques (S. Abney 1996). Ce changement peut être attribué en partie à l'augmentation de la puissance de calcul, mais aussi à l'abandon progressif de préceptes linguistique essentialistes au profit de préceptes distributionnalistes. 105 Au lieu de s'appuyer sur des experts humains pour concevoir un ensemble de règles, les approches statistiques exploitent les répétitions dans de grands corpus de textes pour déduire ces règles automatiquement. Par conséquent, cette progression peut également être considérée comme une transformation des modèles d'intelligence artificielle symbolique vers des modèles statistiques. La tâche d'extraction de relations a été formalisée à cette époque. Et si les premières approches étaient basées sur des modèles symboliques utilisant des règles prédéfinies, les méthodes statistiques sont rapidement devenues la norme après les années 1990. Cependant, ces modèles statistiques reposaient toujours sur des connaissances linguistiques. Les systèmes d'extraction de relations étaient généralement divisés en une première phase d'extraction de caractéristiques linguistiques spécifiées à la main et une seconde phase où une relation était prédite à partir de ces caractéristiques à l'aide de modèles statistiques peu profonds.

Une deuxième évolution est survenue dans les années 2010 lorsque les approches d'apprentissage profond ont effacé la séparation entre les phases d'extraction de caractéristiques et de prédiction. Les modèles d'apprentissage profond sont entrainés pour traiter directement les données brutes, dans notre cas des extraits de texte. À cette fin, des réseaux de neurones capables d'approcher n'importe quelle fonction sont utilisés. Cependant, l'entraînement de ces modèles nécessite généralement de grandes quantités de données étiquetées. Il s'agit d'un problème particulièrement important pour nous puisque nous traitons un problème non supervisé. En tant que technique la plus récente et la plus efficace, l'apprentissage profond est un choix naturel pour s'attaquer à l'extraction de relations. Cependant, ce choix s'accompagne de problématiques que nous essayons de résoudre dans ce manuscrit.

A.2 Régularisation des modèles discriminatifs d'extraction non supervisée de relations

L'évolution des méthodes d'extraction de relations non supervisées suit de près celle des méthodes de TAL décrite ci-dessus. La première approche utilisant des techniques d'apprentissage profond a été celle de MARCHEGGIANI et TITOV (2016). Cependant, une partie de leur modèle reposait toujours sur des caractéristiques linguistiques extraites en amont. La raison pour laquelle cette extraction ne pouvait pas être faite automatiquement, comme c'est habituellement le cas en apprentissage profond, est étroitement liée à la nature non supervisée du problème. Notre première contribution est de proposer une technique permettant l'entraînement d'approches d'extraction non supervisée de relations par apprentissage profond.

Nous avons identifié deux problèmes critiques des modèles discriminants existant qui entravent l'utilisation de réseaux neuronaux profonds pour l'extraction de caractéristiques. Ces problèmes concernent la sortie

Noam Chomsky, l'un des linguistes essentialistes les plus importants, considère que la manipulation de probabilités d'extraits de texte ne permet pas d'acquérir une meilleure compréhension du langage. Suite au succès des approches statistiques, il n'a reconnu qu'un accomplissement de technè et non d'épistémè. Pour une réponse à cette position, voir S. ABNEY (1996) et NORVIG (2011).

66 Cheval blanc n'est pas cheval. 非 "Gongsun Longzi" Chapitre 2 (circa 300 AV. N. È.) Un paradoxe bien connu de la philosophie chinoise illustrant la difficulté de définir clairement le sens véhiculé par la langue naturelle. Ce paradoxe peut être résolu en désambiguïsant le mot « cheval. » Fait-il référence à « l'ensemble de tous les chevaux » (la vision méréologique) ou à « la chevalité » (la vision platonicienne)? L'interprétation méréologique a été célèbrement — et de manière controversée introduite par Hansen (1983), voir Fraser (2007) pour une discussion des premières vues ontologiques du langage en Chine.



Frontispice de la bibliothèque OuCui-Pienne par Chevalier (1990). Une autre façon de cuisiner avec les lettres.

130 A Résumé en français

6859 du classifieur, qui a tendance à s'effondrer en une distribution triviale, soit déterministe, soit uniforme. Nous proposons d'introduire deux fonctions de coût sur la distribution des relations pour atténuer ces problèmes : une fonction d'asymétrie éloigne la prédiction d'une loi uniforme, et une distance de distributions empêche la sortie de s'effondrer vers une distribution déterministe. Cela nous a permis d'entraîner un modèle PCNN (ZENG et al. 2015) pour regrouper les échantillons non supervisés en partitions ¹⁰⁶ véhiculant la même relation.

6862

6863

6865

6866

6867

6868

6869

6870

6874

6875

6876

6877

6878 6879

6880

6881

6882

6883

6884

6885

6886

6887

6888

6889

6890

6892

6893 6894 6895

6896

6897

6898

6899

6900

6901

6902

6904

6905

6906

6907

6908

Notre approche se base sur le problème de remplissage de texte à trous :

"Le
$$\underline{\operatorname{sol}}_{e_1}$$
 a été la monnaie du $\underline{?}_{e_2}$ entre 1863 et 1985."

Pour pouvoir remplir cette phrase avec le mot manquant, il est nécessaire de comprendre la relation véhiculée. Nous utilisons cette tâche comme un substitut nous permettant d'identifier la sémantique relationnelle de la phrase. Étant donné une phrase s contenant deux entités e exprimant la relation r, nous modélisons la probabilité suivante :

$$P(e_{-i} \mid s, e_i) = \sum_{r \in \mathcal{R}} \underbrace{P(r \mid s)}_{\text{(i) classifieur (ii) prédicteur d'entité}} \underbrace{P(e_{-i} \mid r, e_i)}_{\text{prédicteur d'entité}} \quad \text{pour } i = 1, 2.$$

Nous utilisons un réseau profond (PCNN, ZENG et al. 2015) pour le classifieur et le même modèle que MARCHEGGIANI et TITOV (2016) pour la prédiction d'entité. Le modèle résultant présente des instabilités, comme celle illustrée par la Figure A.1. Nous proposons deux fonctions de coût supplémentaires sur les paramètres ϕ du classifieur pour résoudre ces problèmes :

$$\begin{split} \mathcal{L}_{\mathbf{S}}(\pmb{\phi}) &= \underset{(s,\pmb{e}) \sim \mathcal{U}(\mathcal{D})}{\mathbb{E}} [\mathbf{H}(\mathbf{R} \mid s,\pmb{e}; \pmb{\phi})] \\ \mathcal{L}_{\mathbf{D}}(\pmb{\phi}) &= \mathbf{D}_{\mathbf{KL}}(P(\mathbf{R} \mid \pmb{\phi}) \parallel \mathcal{U}(\mathcal{R})). \end{split}$$

La première fonction force la sortie du classifieur a avoir une entropie faible ce qui résout le problème de la Figure A.1. La seconde fonction s'assure qu'une variété de relations soient prédites pour différents échantillons. Ces deux fonctions nous permettent d'entrainer un réseau profond pour l'extraction non supervisée de relations comme le montrent les scores de la Table A.1.

Modélisation à l'aide de graphes de la structure des jeux de données

Comme mentionné dans la Section A.1, les approches récentes utilisent une définition plus souple des relations en extrayant une fonction de similarité au lieu d'un classifieur. De plus, elles considèrent un contexte plus large : au lieu de traiter chaque phrase individuellement, la cohérence globale des relations extraites est prise en compte. Cependant, ce deuxième type d'approches a principalement été appliqué au cadre supervisé, avec une utilisation plus limitée dans le cadre non supervisé. Notre deuxième contribution concerne l'utilisation de ce contexte plus large pour l'extraction non supervisée de relations. En particulier, nous établissons des parallèles avec le test d'isomorphisme de Weisfeiler-Leman pour concevoir de nouvelles méthodes utilisant conjointement des caractéristiques topologiques (au niveau des jeux de données) et linguistiques (au niveau des 6912 phrases).


Cette section a fait l'objet d'une publi-

Étienne Simon, Vincent Guigue, Benjamin Piwowarski. "Unsupervised Information Extraction: Regularizing Discriminative Approaches with Relation Distribution Losses" ACL 2019

Zeng et al., "Distant Supervision for Relation Extraction via Piecewise Convolutional Neural Networks" **EMNLP 2015**

 106 clusters

Distribution dégénérée :



Distribution désirée :




FIGURE A.1 : Illustration du problème d'uniformité. Le classifieur attribue la même probabilité à toutes les relations. À la place, nous souhaitons que le classifieur prédise clairement une relation unique pour chaque échantillon.

Mc	dèle	B^3F_1
Classif.	Reg.	1
Linear PCNN Linear PCNN	$ \begin{array}{c} \mathcal{L}_{\text{VAE REG}} \\ \mathcal{L}_{\text{VAE REG}} \\ \mathcal{L}_{\text{S}} + \mathcal{L}_{\text{D}} \\ \mathcal{L}_{\text{S}} + \mathcal{L}_{\text{D}} \end{array} $	35,2 27,6 37,5 39,4

Table A.1 : Résultats quantitatifs des méthodes de partitionnement sur le jeu de données NYT-FB. On distingue le classifieur utilisé (Classif.) de la régularisation utilisée (Reg.). La régularisation $\mathcal{L}_{\text{\tiny VAE REG}}$ est celle issue de l'article de Marcheggiani et Titov (2016).

Nous encodons le problème d'extraction de relations comme un pro-6914 blème d'étiquetage d'un multigraphe $G = (\mathcal{E}, \mathcal{A}, \varepsilon, \rho, \varsigma)$ défini comme suit :

- \mathcal{E} est l'ensemble des nœuds qui correspondent aux entités.
- \mathcal{A} est l'ensemble des arcs qui connectent deux entités.
- $\varepsilon_1: \mathcal{A} \to \mathcal{E}$ associe à chaque arc son nœud d'origine (l'entité marquée e_1),
- $\varepsilon_2: \mathcal{A} \to \mathcal{E}$ associe à chaque arc son nœud de destination (l'entité marquée e_2),
- $\varsigma: \mathcal{A} \to \mathcal{S}$ associe à chaque arc $a \in \mathcal{A}$ la phrase correspondante contenant $\varepsilon_1(a)$ et $\varepsilon_2(a)$,
- $\rho: \mathcal{A} \to \mathcal{R}$ associe à chaque arc $a \in \mathcal{A}$ la relation entre les deux entités véhiculée par $\varsigma(a)$.

Étant donné un chemin dans ce graphe :

6922

 $6933 \\ 6934$

$$e_1 \xrightarrow{r_1} e_2 \xrightarrow{r_2} e_3 \xrightarrow{r_3} e_4,$$

nous avons conçu un algorithme de comptage basé sur l'exponentiation de la matrice d'adjacence de G et sur un échantillonnage préférentiel 107 qui nous permet d'approcher l'information mutuelle $\mathrm{I}(\mathbf{r}_2;\mathbf{r}_1,\mathbf{r}_3)\approx 6,95$ bits. Elle se décompose en une entropie conditionnelle $\mathrm{H}(\mathbf{r}_2\mid\mathbf{r}_1,\mathbf{r}_3)\approx 1,06$ bits soustrait à l'entropie croisée 108 $\mathbb{E}_{r_1,r_3}[\mathrm{H}_{P(\mathbf{r}_2)}(\mathbf{r}_2\mid r_1,r_3)]\approx 8,01$ bits. Cela signifie que la majeure partie de l'information relationnelle est extractible à partir du voisinage dans le graphe G.

Fort de cette observation, nous utilisons l'hypothèse suivante pour concevoir un nouveau paradigme pour l'extraction non supervisée de relations :

Hypothèse distributionnelle faible sur le graphe d'extraction de relations. Deux arcs véhiculent des relations similaires s'ils ont des voisinages similaires.

Pour exploiter cette information de voisinage présente dans la topologie du multigraphe G, nous proposons de nous inspirer du test d'isomorphisme de Weisfeiler-Leman (WL, WEISFEILER et LEMAN 1968). Deux graphes sont dits isomorphes s'il existe un morphisme entre leur sommets qui conserve la relation de voisinage. Ce concept est illustré par la Figure A.2. Nous pouvons donc traduire l'hypothèse ci-dessus par l'affirmation que si les voisinages de deux échantillons sont isomorphes, alors ces deux échantillons véhiculent la même relation. Pour évaluer la proximité de deux voisinages, nous définissons $\mathfrak{S}_{\rightarrow}(a,k)$, le plongement par BERTcoder (voir Figure A.3) de la sphère de rayon k autour de l'arête $a \in \mathcal{A}$ comme :

$$\begin{split} S_{\rightarrow}(a,0) &= \{\, a \,\} \\ S_{\rightarrow}(a,k) &= \{\, x \in \mathcal{A} \mid \exists y \in S_{\rightarrow}(a,k-1) : \varepsilon_1(x) = \varepsilon_2(y) \,\} \\ \mathfrak{S}_{\rightarrow}(a,k) &= \{\, \text{Bertcoder}(\varsigma(x)) \in \mathbb{R}^d \mid x \in S_{\rightarrow}(a,k) \,\}. \end{split}$$

Ces sphères correspondent au voisinage à distance k. À partir de cellesci, nous pouvons définir une fonction de distance prenant en compte le voisinage jusqu'à une distance K:

$$d(a,a';\pmb{\lambda}) = \sum_{k=0}^K \frac{\lambda_k}{2} \sum_{o \in \{ \blacktriangleleft, \rightarrow \}} W_1\left(\mathfrak{S}_o(a,k), \mathfrak{S}_o(a',k)\right),$$

où W_1 désigne la distance de Wasserstein d'ordre 1. En particulier, cette fonction évaluée en $\lambda = [1]$ correspond à la distance habituelle entre plongements de phrases modulo l'utilisation de W_1 à la place d'une distance

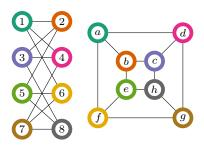


FIGURE A.2 : Exemple de graphes isomorphes. Chaque nœud i dans le graphe de gauche correspond à la i-ième lettre de l'alphabet dans le graphe de gauche. Par ailleurs, ces graphes contiennent des automorphismes nontriviaux, par exemple en associant le nœud i au nœud 9-i.

¹⁰⁷ importance sampling

 $^{108}\ cross-entropy$

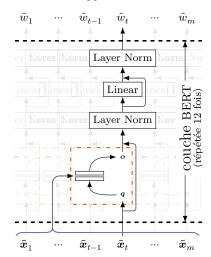


FIGURE A.3 : Schéma de BERT (DEVLIN et al. 2019), un modèle de langue masqué basé sur un transformer. Le modèle est entrainé à reconstruire des mots \hat{w}_t corrompus en \tilde{w}_t (plongés en $\tilde{\boldsymbol{x}}_t$). BERTcoder est une spécialisation de ce modèle pour l'extraction de relations (SOARES et al. 2019).

KIPF et WELLING (2017) ont déjà tracé un parallèle entre WL et les approches à base de réseaux neuronaux convolutifs pour graphes (GCN). Toutefois, nous avançons que les fonctions d'apprentissage habituellement utilisées pour les GCN ne sont pas adaptées au problème d'extraction non supervisée de relations

132 A Résumé en français

6967 cosinus. Pour des raisons de limites de calcul, nous fixons K=2. Dans ce cas, $d(a_1, a_2, [1, 0]^T)$ correspond à la distance linguistique entre deux échantillons $a_1, a_2 \in \mathcal{A}$, tandis que $d(a_1, a_2, [0, 1]^\mathsf{T})$ correspond à la distance topologique entre les voisinages des échantillons a_1 et a_2 . Nous proposons de faire coïncider ces deux distances pour tirer parti de l'information mutuelle au voisinage et à la phrase afin d'identifier la sémantique relationnelle des échantillons. Pour ce faire, nous introduisons une fonction de coût par

$$\begin{split} \mathcal{L}_{\text{LT}}(a_1, a_2, a_3) &= \max \begin{pmatrix} 0, \zeta + 2 \big(d(a_1, a_2, [1, 0]^\mathsf{T}) - d(a_1, a_2, [0, 1]^\mathsf{T})\big)^2 \\ &- \big(d(a_1, a_2, [1, 0]^\mathsf{T}) - d(a_1, a_3, [0, 1]^\mathsf{T})\big)^2 \\ &- \big(d(a_1, a_3, [1, 0]^\mathsf{T}) - d(a_1, a_2, [0, 1]^\mathsf{T})\big)^2 \end{pmatrix}. \end{split}$$

Des résultats préliminaires sur l'utilisation d'informations topologiques sont donnés dans la Table A.2. Comme on pouvait s'y attendre, l'information relationnelle encodée dans le voisinage d'ordre 1 du graphe est moindre que celle directement contenue dans la phrase. Toutefois, ces informations peuvent être combinées ce qui permet d'améliorer significativement la performance du modèle d'extraction de relation.

 109 triplet loss

Modèle	Précision
Linguistique (BERT)	69,46
Topologique (W_1)	65,75
Tous les deux	72,18

Table A.2 : Résultats quantitatifs des méthodes à base de graphe sur le jeu de données FewRel (HAN et al. 2018). Ces résultats portent uniquement sur les échantillons de FewRel connectés par au moins une arête dans le graphe G du jeu de données T-REX.

Conclusion A.4

6970

6974 6975

6980

6981

6982

6983

6985

6986 6987 6988

6989 6990 6991

6992

6993

6994

6997

6998

7000

7001

7002

7003

7004

7005

7006

7007

7008

Pendant ma candidature au doctorat, je me suis—principalement¹¹⁰—concentré sur l'étude de l'extraction non supervisée de relations. Dans cette tâche, étant donné un ensemble de phrases et de paires d'entités, nous recherchons l'ensemble des faits véhiculés (e_1, r, e_2) , tels que r exprime la relation entre e_1 et e_2 dans un échantillon. Pour mener à bien cette tâche, nous avons suivi deux axes de recherche principaux : premièrement, la question de savoir comment entraîner un réseau neuronal profond pour l'extraction non supervisée de relations; deuxièmement, la question de savoir comment tirer parti de la structure d'un ensemble de données pour obtenir des informations supplémentaires pour la tâche d'extraction de relations sans supervision.

Plus grossièrement, nous avons d'abord aidé au développement d'approches d'apprentissage profond pour la tâche d'extraction non supervisée de relations, puis contribué à ouvrir une nouvelle direction de recherche sur les approches au niveau des jeux de données dans la configuration non supervisée utilisant des modèles basés sur des graphes. Ces deux objets de recherche étaient en quelque sorte des développements naturels suivant les tendances actuelles de la recherche en apprentissage automatique.

¹¹⁰ Avec la distraction occasionnelle et profondément appréciée—de Syrielle Montariol sur d'autres projets de TAL (MONTARIOL et al. 2022).

Appendix B

7037

7038

7039

7040

7041

7042

7044

7049

7051

7057 7058

7059

7067

7068

7069 7070

7071

List of Assumptions

Modeling hypotheses are central to relation extraction approaches, especially unsupervised ones (see Chapter 2). This appendix list all assumptions introduced in the previous chapters in alphabetical order, with reference to the section in which it was introduced, and whenever possible a counterexample exposing what kind of construct cannot be captured by making this hypothesis.

7043**Assumption** $\mathcal{H}_{1 \to 1}$: All relations are one-to-one.

$$\forall r \in \mathcal{R} \colon r \bullet \check{r} \cup \mathbf{I} = \check{r} \bullet r \cup \mathbf{I} = \mathbf{I}$$

7045 Appeared Section 2.5.6. 7046

Counterexample: "Josetsu born in Kyushu" and "Minamoto no Shunrai 7047 born in Kyushu." 7048

7050**Assumption** $\mathcal{H}_{1\text{-ADJACENCY}}$: There is no more than one relation linking any 1-adjacency two entities.

 $1 \rightarrow 1$

$$\begin{array}{l} 7052 \\ 7053 \end{array} \forall r_1, r_2 \in \mathcal{R} \colon r_1 \cap r_2 = \mathbf{0} \end{array}$$

7054 Appeared Section 2.3.2.

7055 Counterexample: "Khayyam born in Nishapur" and "Khayyam died in 7056 Nishapur."

Assumption $\mathcal{H}_{1\text{-NEIGHBORHOOD}}$: Two samples with the same neighborhood 1-NEIGHBORHOOD in the relation extraction graph convey the same relation.

7060
$$\forall a, a' \in \mathcal{A} \colon \mathcal{N}(a) = \mathcal{N}(a') \implies \rho(a) = \rho(a')$$

7062 Appeared Section 4.4.3.

7063 Counterexample: born in and died in. Since the arc-neighborhood $\mathcal N$ is split between in-and out-neighborhood, this hypothesis is close to $\mathcal{H}_{\text{TYPE}}$. 7065 The main difference being that the partitions (types) of $\mathcal{H}_{\text{TYPE}}$ can't over-7066 lap. While a relation which can have any type as a subject can't be modeled under the $\mathcal{H}_{\mbox{\tiny TYPE}}$ hypothesis, it will simply correspond to a distribution with mass on all entities in the $\mathcal{H}_{1\text{-NEIGHBORHOOD}}$ assumption.

Assumption $\mathcal{H}_{\text{BICLIQUE}}$: Given a relation, the entities are independent of BICLIQUE one another: $e_1 \perp\!\!\!\perp e_2 \mid r.$ In other words, given a relation, all possible head entities are connected to all possible tail entities.

$$074 \ \forall r \in \mathcal{R} : \exists A, B \subseteq \mathcal{E} : r \bullet \check{r} = \mathbf{1}_A \land \check{r} \bullet r = \mathbf{1}_B$$

134 B List of Assumptions

7075 Appeared Section 2.5.4.

7076 Counterexample: most relations should infringe this assumption since it is 7077 decomposable into two unary predicates: whether the entity is part of A 7078 and whether it is part of B. For example "Alonzo Church died in Hudson" 7079 and "Alan Turing died in Wilmslow" are true but "Alonzo Church died in 7080 Wilmslow" is false.

7081 7082

7083

7084

7085

Assumption $\mathcal{H}_{\text{BLANKABLE}}$: The relation can be predicted by the text surrounding the two entities alone. Formally, using blanked(s) to designate the tagged sentence $s \in \mathcal{S}$ from which the entities surface forms were removed, we can write:

BLANKABLE

7086 $_{7087}$ r \perp e | blanked(s).

7088 Appeared Section 3.1.0.

7089 Counterexample: some surface forms are mapped to different relations 7090 depending on the nature of the entities; in FewRel, " $\underline{?}_{e_1}$ is part of $\underline{?}_{e_2}$ " 7091 can both convey part of and part of constellation.

7092 7093

7094 Assumption $\mathcal{H}_{\text{CTX}(1-\text{ADJACENCY})}$: Two samples with the same contextualized CTX(1-ADJACENCY) 7095 representation of their entities' surface forms convey the same relation.

7096 $\forall (s, \boldsymbol{e}, r), (s', \boldsymbol{e}', r') \in \mathcal{D}_{\mathcal{R}} \colon$ 7097 $\cot x_1(s) = \cot x_1(s') \wedge \cot x_2(s) = \cot x_2(s') \implies r = r'$

Appeared Section 2.5.7. 7099

7100 Finding a counterexample for this assumption is quite difficult since it depends on the operation performed by the contextualization function 7102 ctx. In this sense, it is a weak assumption.

7103 7104

7105

7109

7110

7112

7113

7098

Assumption $\mathcal{H}_{\text{DISTANT}}$: A sentence conveys all the possible relations between all the entities it contains.

7106 $\mathcal{D}_{\mathcal{R}} = \mathcal{D} \bowtie \mathcal{D}_{\text{\tiny KB}}$ 7107

7108 where \bowtie denotes the natural join operator:

$$\mathcal{D}\bowtie\mathcal{D}_{\mathsf{KB}}=\left\{\,(s,e_1,e_2,r)\mid (s,e_1,e_2)\in\mathcal{D}\land (e_1,e_2,r)\in\mathcal{D}_{\mathsf{KB}}\,\right\}.$$

7111 Appeared Section 2.2.2.

Counterexample: "Chekhov found himself coughing blood, and in 1886 the attacks worsened, but he would not admit his tuberculosis to his family or his friends." does not convey the fact "Anton Chekhov cause of death 7115 Tuberculosis," it only conveys "Anton Chekhov has medical condition Tu-7116 berculosis."

7117 7118

7119 **Assumption** $\mathcal{H}_{\text{MULTI-INSTANCE}}$: All facts $(e,r) \in \mathcal{D}_{\text{KB}}$ are conveyed by at 7120 least one sentence of the unlabeled dataset \mathcal{D} . MULTI-INSTANCE

7121 $\forall (e_1, e_2, r) \in \mathcal{D}_{\text{KB}} : \exists (s, e_1, e_2) \in \mathcal{D} : (s, e_1, e_2) \ conveys \ e_1 \ r \ e_2$

7122 Appeared Section 2.4.2. 7123

Counterexample: Even though "Josetsu born in Kyushu" is present in 7124 Wikidata, at the time of writing, this information is missing from its En-7125 $_{7126}\,$ glish Wikipedia page, thus an alignment of $\mathcal{D}=$ Wikipedia with $\mathcal{D}_{\mbox{\tiny KB}}=$

Wikidata would not verify $\mathcal{H}_{\text{MULTI-INSTANCE}}$. 7127

7128

7129 Assumption $\mathcal{H}_{PULLBACK}$: It is possible to find the relation conveyed by a PULLBACK sample by looking at the entities alone and ignoring the sentence; and conversely by looking at the sentence alone and ignoring the entities. $\mathcal{D}=\mathcal{S}\times_{\mathcal{R}}\mathcal{E}^2.$ Appeared Section 2.2.1. Entails $\mathcal{H}_{1\text{-ADJACENCY}}$. Counterexample: Unless the reader is familiar with biographies of early Chinese philosophers, the relation between Q1362266 "Gongsun Long" and Q197430 "Zhao" should not be immediately obvious. **Assumption** $\mathcal{H}_{\text{TYPE}}$: All entities have a unique type, and all relations are left and right restricted to one of these types. $\exists \mathcal{T}$ partition of $\mathcal{E}: \forall r \in \mathcal{R}: \exists X, Y \in \mathcal{T}: r \bullet \check{r} \cup \mathbf{1}_X = \mathbf{1}_X \land \check{r} \bullet r \cup \mathbf{1}_Y = \mathbf{1}_Y$ Appeared Section 2.5.3. Counterexample: "Deneb part of Summer Triangle" (type pair: star-con-stellation) and "Mitochondrion part of Cytoplasm" (type pair: organelle-cellular component). **Assumption** $\mathcal{H}_{\text{UNIFORM}}$: All relations occur with equal frequency. UNIFORM $\forall r \in \mathcal{R} \colon P(r) = \frac{1}{|\mathcal{R}|}$

Appeared Section 2.5.5.

Counterexample: The relation "worshipped by" generally appears quite a lot less than "place of burial" whether measured through the number of facts in Wikidata or as the number of sentences conveying these relations in Wikipedia.

B List of Assumptions

Appendix C

7257 7258

 $7259 \\ 7260 \\ 7261$

Datasets

In this appendix, we present the primary datasets used throughout this thesis. Each section corresponds to a dataset or group of datasets. We focus on the peculiarities which make each dataset unique and provide some statistics relevant to our task.

C.i ACE

Automatic content extraction (ACE) is a NIST program that developed several datasets for the evaluation of entity chunking and relation extraction. It is the spiritual successor of MUC (Section C.4). In their nomenclature, the task of relation extraction is called relation detection and categorization (RDC). Datasets for relation extraction were released yearly between 2002 and 2005. This makes comparison difficult; for example, in Chapter 2, we mention an ACE dataset for several models (Sections 2.3.4, 2.3.5, 2.4.1 and 2.4.5); however, the versions of the datasets differs.

A peculiarity of the ACE dataset is its hierarchy of relations. For example, the ACE-2003 dataset contains a social relation type, which is divided into several relation subtypes such as grandparent and sibling. Results can be reported either on the relation types or subtypes, usually using an F_1 measure or a custom metric designed by ACE (Doddington et al. 2004) to handle directionality and the "other" relation (Section 2.1.1.1).

¹¹¹ The dataset from September 2002 is called ACE-2. This refers to the "second phase" of ACE. The pilot and first phase corpora only dealt with entity detection

Doddington et al., "The automatic content extraction (ACE) programtasks, data, and evaluation." LREC 2004

C.2 FewRel

FewRel (Han et al. 2018) is a few-shot relation extraction dataset. Given a query and several candidates, the model must decide which candidate conveys the relation closest to the one conveyed by the query. Therefore, FewRel is used to evaluate continuous relation representations; it is not typically used to evaluate a clustering model. For details on the few-shot setup, refer to Section 2.5.1.2.

The dataset was first constructed by aligning Wikipedia with Wikidata (Section C.8) using distant supervision (Section 2.2.2). Human annotators then hand-labeled the samples. The resulting dataset is perfectly balanced; all relations are represented by precisely 700 samples. The set of the 100 most common relations with good inter-annotator agreement was then

Han et al., "FewRel: A Large-Scale Supervised Few-Shot Relation Classification Dataset with State-of-the-Art Evaluation" EMNLP 2018 138 C Datasets

7291 divided into three splits, whose sizes are given in Table C.1. Since common relations were strongly undersampled to obtain a balanced dataset, entities do not repeat much. The attributed multigraph (Section 4.1) cor-7293 7294 responding to the train split of FewRel is composed of several connected 7295 components. The larger one covers approximately 21% of the vertices, while more than half of all vertices are in connected components of size three or less.

FewRel can be used for n way k shot evaluation, where usually $n \in$ $\{5,10\}$ and $k \in \{1,5\}$. For reference, Han et al. (2018) provides human performance on 5 way 1 shot (92.22% accuracy) and 10 way 1 shot (85.88% accuracy).

A subsequent dataset released by the same team called FewRel 2.0 (Gao et al. 2019) revisited the task by adding two variations:

Domain adaptation, the training set of the original FewRel is used (Wikipedia-Wikidata), but the model is evaluated on biomedical literature (PubMed-UMLS) containing relations such as may treat and manifestation of.

Detecting other relation, also called none-of-the-above, when the relation conveyed by the query does not appear in the candidates.

While domain adaptation is an interesting problem, for unsupervised approaches, the detection of other seems to defeat the point of modeling a similarity space instead of clustering relations. Furthermore, we only use FewRel as an evaluation tool and never train on it; using this second dataset made, therefore, little sense.

Split	Relations	Samples
Train	64	44 800
Valid	16	11 200
Test	20	14 000

Table C.1: Statistics of the FewRel dataset. The test relations and samples are not publicly available.

Gao et al., "FewRel 2.0: Towards More Challenging Few-Shot Relation Classification" EMNLP 2019

Freebase C.3

7296

7297 7298

7299

7300

7301

7302

7303

7304

7305

7306

7307

7308

7309

7310

7311

7312

7313

7314

7315 7316 7317

7318 7319 7320

7321

7322

7323

7324

7325

7326

7327

7328

7329

7330

7331

7332

7333

7334

7335

7336 7337

7338

7339

7340 7341

7342

7344

Freebase (Bollacker et al. 2008) is a knowledge base (Section 1.4) started in 2007 and discontinued in 2016. As one of the first widely available knowledge bases containing general knowledge, Freebase was widely used for weak supervision. In particular, it is the knowledge base used in the original distant supervision article (Mintz et al. 2009). Freebase was a collaborative knowledge base; as such, its content evolved through its existence. Therefore, even though Mintz et al. (2009), Yao et al. (2011) and Marcheggiani and Titov (2016) all run experiments on Freebase, their results are not comparable since they use different versions of the dataset. Data dumps are still provided by Google (2016); however, most of the facts were transferred to the Wikidata knowledge base (Section C.8). Some statistics about the latest version of Freebase are provided in Table C.2. However, note that most relations in Freebase are scarcely used; only 6760 relations appear in more than 100 facts. Furthermore, the concept of entities is quite wide in Freebase, in particular it makes use of a concept called mediator (Chah 2017):

```
/m/02mjmr /topic/notable for /g/125920
/g/125920 /c.../notable_for/object /gov.../us_president
/g/125920 /c.../notable_for/predicate /type/object/type
```

Here /m/02mjmr refers to "Barack Obama," while /g/125920 is the mediator entity which is used to group together several statements about /m/02mjmr.

Bollacker et al., "Freebase: a collaboratively created graph database for structuring human knowledge" SIGMOD 2008

Object	Number
Facts	3.1 billion
Entities	195 million
Relations	784 977

Table C.2: Statistics of the Freebase knowledge base at the time of its termination. Most relations (around 81%) appear only once in the knowledge base.

C.4 MUC-7 TR

C.4 MUC-7 TR

 $7346 \\ 7347$

7355

7373

7385

 $7386 \\ 7387$

7396

The message understanding conferences (MUC) were organized by DARPA in the 1980s and 1990s. The seventh—and last—conference (Chinchor 1998) introduced a relation extraction task called "template relation" (TR). Three relations needed to be extracted: *employee of, location of* and *product of.* Both the train set and evaluation set contained 100 articles. The task was very much still in the "template filling" mindset; this can be seen by the following example of extracted fact:

Chinchor, "Overview of MUC-7" MUC 1998

```
<employee_of-9602040136-5> :=
    person: <entity-9602040136-11>
    organization: <entity-9602040136-1>

<entity-9602040136-11> :=
    ent_name: "Dennis Gillespie"
    ent_type: person
    ent_descriptor: "Capt."
    / "the commander of Carrier Air Wing 11"
    ent_category: per_mil

<entity-9602040136-1> :=
    ent_name: "navy"
ent_type: organization
ent_category: org_govt
```

C.5 New York Times

The New York Times Annotated Corpus (NYT, Sandhaus 2008) was widely used for relation extraction. The full dataset contains 1.8 million articles from 1987 to 2007; however, smaller—and sadly, different—subsets are in use. The subset we use in Chapter 3 was first extracted by Marcheggiani and Titov (2016) and is supposed to be similar—but not identical—to the one of Yao et al. (2011). This NYT subset only contains articles from 2000 to 2007 from which "noisy documents" were filtered out. Semi-structured information such as tables and lists were also removed. The version of the dataset we received from Diego Marcheggiani was already preprocessed, with features listed in Section 3.3.2 already extracted.

The original dataset can be obtained from the following website:

https://catalog.ldc.upenn.edu/LDC2008T19

At the time of writing, once the license fee is paid, the only way to obtain the subset of Marcheggiani and Titov (2016) and Chapter 3 is through someone with access to this specific subset. This burdensome—and expensive—procedure is one of the reasons for which we introduced T-REX-based alternatives in Chapter 3.

C.6 SemEval 2010 Task 8

SemEval is the international workshop on semantic evaluation, which was started in 1998 (then called Senseval) with the goal of emulating the

Sandhaus, "The New York Times Annotated Corpus" LDC 2008

Marcheggiani and Titov, "Discrete-State Variational Autoencoders for Joint Discovery and Factorization of Relations" TACL 2016

140 C Datasets

7399 message understanding conferences (Section C.4). In 2010, eighteen dif-7400 ferent tasks were evaluated. Task number 8 was relation extraction. SemEval 2010 Task 8 (Hendrickx et al. 2010) therefore refers to the dataset provided at the time of this challenge. It is a supervised relation extrac-7402 7403 tion dataset without entity linking and with non-unique entity reference (Section 2.1.2). Its statistics are listed in Table C.3. All samples were handlabeled by human annotators with one of 19 relations. These 19 relations 7405 7406 are built from 9 base relations, which can appear in both directions (Section 2.1.1.3), plus the other relation (Section 2.1.1.1). The 9 base relations 7408 in the dataset are:

- cause-effect
- instrument-agency 7410
 - product-producer
- content-container 7412
- 7413 entity-origin

7409

7411

7416

7417

7419

7421

7422

7423 7424 7425

7426

7428

7429

7430

7431

7432

7433

7434

7435

7436

7437

7438

7439

7440

7441

7442

7443

7444 7445 7446

7447 7448

7449

7452

- entity-destination 7414
- component-whole 7415
 - member-collection
 - message-topic

7418 SemEval 2010 Task 8 introduced an extensive evaluation system, most of which is described in Section 2.3.1. In particular, the official score of the competition was the half-directed macro- $\overrightarrow{F_1}$ (described in Section 2.3.1) which was referred to as "9 + 1-way evaluation taking directionality into account."

Hendrickx et al., "SemEval-2010 Task 8: Multi-Way Classification of Semantic Relations between Pairs of Nominals" SemEval 2010

Object	Number
Train samples Test samples Relations	$ \begin{array}{r} 8000 \\ 2717 \\ 2 \times 9 + 1 = 19 \end{array} $

Table C.3: Statistics of the Sem-Eval 2010 Task 8 dataset.

C.7 T-REX

T-REX (Elsahar et al. 2018) is an alignment of Wikipedia with Wikidata. In particular, T-REX uses DBpedia abstracts (Brümmer et al. 2016), that is, the introductory paragraphs of Wikipedia's articles. Its statistics are listed in Table C.4.

In the final dataset, entities are linked using the DBpedia spotlight entity linker (Mendes et al. 2011). Furthermore, indirect entity links are extracted using coreference resolution and a "NoSub Aligner," which assumes that the title of the article is implicitly mentioned by all sentences. Finally, some sequences of words are also linked to relations using exact matches of Wikidata relation names. Both the datasets used in Chapters 3 and 4 only consider entities extracted by the spotlight entity linker (tagged Wikidata Spotlight Entity Linker). The two datasets of Chapter 3 were filtered based on the tag of the predicate. SPO only contains samples whose predicate's surface form appears in the sentence (tagged Wikidata_Property_Linker), while DS contains all samples with the two entities occurring in the same sentence (in other words, all samples except those tagged NoSubject-Triple-aligner).

Elsahar et al., "T-REX: A Large Scale Alignment of Natural Language with Knowledge Base Triples" LREC 2018

Number
3 million 6.2 million 11 million 642

Table C.4: Statistics of the T-REX dataset.

C.8Wikidata

Wikidata (Vrandečić and Krötzsch 2014) is a knowledge base (Section 1.4) started in 2012. Similar to the other projects of the Wikimedia Foundation, it is a collaborative enterprise; everyone can contribute new facts and entities. The introduction of new relations is made through the consensus

Vrandečić and Krötzsch, "Wikidata: A Free Collaborative Knowledgebase" **CACM** 2014

C.8 Wikidata

```
Douglas Adams (Q42) —— subject ("e_1")
English writer and humorist
Douglas Noël Adams | Douglas Noel Adams
  Statements
  educated at (P69) -
                                          relation ("r")
      • St John's College (Q691283) -
                                        - object ("e_2")
           start time (P580) 1971
           end time (P582) 1974
 qualifiers
           academic major (P812) English literature (Q186579)
           academic degree (P512) Bachelor of Arts (Q1765120)
      • Brentwood School (Q4961791) — object ("e<sub>2</sub>")
           start time (P580) 1959
 qualifiers
           end time (P582) 1970
  work location (P937)
                                          relation ("r")
                                          object ("e_2")
      • London (Q84)
```

7455

7459

Figure C.1: Structure of a Wikidata page. Facts related to two relations are shown ("statement groups" in Wikidata parlance). This page can be translated into three $\mathcal{E}^2 \times \mathcal{R}$ facts; the first has four additional qualifiers and the second has two additional qualifiers.

of long-term contributors to avoid the explosion of relations types observed on Freebase (section C.3).

Contrary to the way knowledge bases are presented in Section 1.4, Wikidata is not structured as a set of $\mathcal{E}^2 \times \mathcal{R}$ triplets. Instead, in Wikidata, all entities have a page that lists facts of which the entity is the subject. These constitute our set $\mathcal{D}_{\text{KB}} \subseteq \mathcal{E}^2 \times \mathcal{R}$. Furthermore, Wikidata facts can be qualified by additional $\mathcal{R} \times \mathcal{E}$ pairs. For example, Douglas Adams was educated at St John's College <u>until 1974</u>. This structure is illustrated in Figure C.1. To be more precise, Wikidata could be modeled as a set of qualified facts, where a qualified fact is an element of $\mathcal{E}^2 \times \mathcal{R} \times 2^{\mathcal{R} \times \mathcal{E}}$.

142 C Datasets

 $7510 \\ 7511$

 $7526 \\ 7527$

 $7534 \\ 7535$

 $7543 \\ 7544$

 $7553 \\ 7554$

 $7558 \\ 7559$

Bibliography 143

Bibliography

7573

7574

7575

7576

7577

7578

7579

7580

7581

7582

7585

7587

7588

7589

7590

7591

7593

7595

7596

7597

7598

7599

7600

7601

7602

7603

7609

7610

7611

7612

Abney, Steven (1996). "Statistical methods and linguistics". In: The balancing act: Combining symbolic and statistical approaches to language, pp. 1–26.

Abney, Steven P. (1991). "Parsing by chunks". In: Principle-based parsing. Springer, pp. 257–278.

Agichtein, Eugene and Luis Gravano (2000). "Snowball: Extracting Relations from Large Plain-Text Collections". In: Proceedings of the Fifth ACM Conference on Digital Libraries. San Antonio, Texas, USA: Association for Computing Machinery, pp. 85–94. ISBN: 158113231X. DOI: 10.1145/336597.336644. URL: https://dl.acm.org/doi/pdf/10.1145/336597.336644.

Alex, Beatrice, Claire Grover, Barry Haddow, Mijail Kabadjov, Ewan Klein, Michael Matthews, Stuart Roebuck, Richard Tobin, and Xinglong Wang (2008). "Assisted curation: does text mining really help?" In: Pacific Symposium on Biocomputing. Vol. 13, pp. 556-567. URL: https://psb.stanford.edu/psb-onlin e/proceedings/psb08/alex.pdf.

7583 Aone, Chinatsu, Lauren Halverson, Tom Hampton, and Mila Ramos-Santacruz (1998). "SRA: Description of 7584 the IE² System Used for Muc-7". In: Seventh Message Understanding Conference (Muc-7): Proceedings of a Conference Held in Fairfax, Virginia, April 29 - May 1, 1998. URL: https://aclanthology.org/M98-7586

Auer, Sören, Christian Bizer, Georgi Kobilarov, Jens Lehmann, Richard Cyganiak, and Zachary Ives (Nov. 2008). "DBpedia: A Nucleus for a Web of Open Data". In: Proceedings of 6th International Semantic Web Conference, 2nd Asian Semantic Web Conference (ISWC+ASWC 2007), pp. 722-735. DOI: 10.1007/978-3 -540-76298-0_52. URL: http://iswc2007.semanticweb.org/papers/715.pdf.

Ba, Jimmy Lei, Jamie Ryan Kiros, and Geoffrey Hinton (2016). "Layer Normalization". arXiv: 1607.06450 7592 [stat.ML].

Babai, László (2015). "Graph Isomorphism in Quasipolynomial Time". arXiv: 1512.03547 [cs.DS]. 7594

(2016). "Graph Isomorphism in Quasipolynomial Time". arXiv: 1512.03547 [cs.DS].

Bagga, Amit and Breck Baldwin (Aug. 1998). "Entity-Based Cross-Document Coreferencing Using the Vector Space Model". In: 36th Annual Meeting of the Association for Computational Linguistics and 17th International Conference on Computational Linguistics, Volume 1. Montreal, Quebec, Canada: Association for Computational Linguistics, pp. 79-85. DOI: 10.3115/980845.980859. URL: https://aclanthology.org /P98-1012.

Bahdanau, Dzmitry, Kyunghyun Cho, and Yoshua Bengio (2015). "Neural Machine Translation by Jointly Learning to Align and Translate". In: 3rd International Conference on Learning Representations (ICLR), Conference Track Proceedings (May 7-9, 2015). Ed. by Yoshua Bengio and Yann LeCun. San Diego, CA, USA. URL: http://arxiv.org/abs/1409.0473.

7604 Banko, Michele, Michael Cafarella, Stephen Soderland, Matt Broadhead, and Oren Etzioni (2007). "Open 7605 Information Extraction from the Web". In: Proceedings of the 20th International Joint Conference on 7606Artifical Intelligence. Hyderabad, India: Morgan Kaufmann Publishers Inc., pp. 2670-2676. URL: https: 7607 //www.aaai.org/Papers/IJCAI/2007/IJCAI07-429.pdf. 7608

Barrault, Löic, Magdalena Biesialska, Ondřej Bojar, Marta R. Costa-jussà, Christian Federmann, Yvette Graham, Roman Grundkiewicz, Barry Haddow, Matthias Huck, et al. (Nov. 2020). "Findings of the 2020 Conference on Machine Translation (WMT20)". In: Proceedings of the Fifth Conference on Machine Translation. Online: Association for Computational Linguistics, pp. 1-55. URL: https://aclanthology.org/2 020.wmt-1.1.

7613 Beckett, Samuel (1955). Molloy. 7614

144 Bibliography

7615 Bengio, Yoshua, Réjean Ducharme, Pascal Vincent, and Christian Janvin (Mar. 2003). "A Neural Probabilistic Language Model". In: *The Journal of Machine Learning Research* 3, pp. 1137–1155. URL: https://www.jmlr.org/papers/volume3/tmp/bengio03a.pdf.

- 7618 Berant, Jonathan, Andrew Chou, Roy Frostig, and Percy Liang (Oct. 2013). "Semantic Parsing on Freebase from Question-Answer Pairs". In: *Proceedings of the 2013 Conference on Empirical Methods in Natural* 7620 Language Processing. Seattle, Washington, USA: Association for Computational Linguistics, pp. 1533– 7621 1544. URL: https://aclanthology.org/D13-1160.
- Berners-Lee, Tim (1999). Weaving the Web: The original design and ultimate destiny of the World Wide Web by its inventor. Harper San Francisco.
- Bojanowski, Piotr, Edouard Grave, Armand Joulin, and Tomas Mikolov (2017). "Enriching Word Vectors with
 Subword Information". In: Transactions of the Association for Computational Linguistics 5, pp. 135-146.
 DOI: 10.1162/tacl_a_00051. URL: https://www.aclweb.org/anthology/Q17-1010.
- Bollacker, Kurt, Colin Evans, Praveen Paritosh, Tim Sturge, and Jamie Taylor (2008). "Freebase: a collaboratively created graph database for structuring human knowledge". In: SIGMOD '08: Proceedings of the 2008 ACM SIGMOD international conference on Management of data. Vancouver, Canada: Association for Computing Machinery, pp. 1247–1250. ISBN: 978-1-60558-102-6. DOI: 10.1145/1376616.1376746. URL: https://dl.acm.org/doi/pdf/10.1145/1376616.1376746.
- Bordes, Antoine, Nicolas Usunier, Alberto Garcia-Duran, Jason Weston, and Oksana Yakhnenko (2013).
 "Translating Embeddings for Modeling Multi-relational Data". In: Advances in Neural Information Processing Systems. Ed. by C. J. C. Burges, L. Bottou, M. Welling, Z. Ghahramani, and K. Q. Weinberger.
 Vol. 26. Curran Associates, Inc. URL: https://proceedings.neurips.cc/paper/2013/file/1cecc7a77
 928ca8133fa24680a88d2f9-Paper.pdf.
- Boulanger, Auguste (1897). "Contribution à l'étude des équations différentielles linéaires et homogènes intégrables algébriquement". Thèses de doctorat.
- 7639 Brachman, Ronald (Oct. 1983). "What Is-A Is and Isn't: An Analysis of Taxonomic Links in Semantic Net-7640 works". In: *Computer* 16.10, pp. 30–36. ISSN: 1558-0814. DOI: 10.1109/MC.1983.1654194. URL: https: 7641 //doi.ieeecomputersociety.org/10.1109/MC.1983.1654194.
- 7642 Brin, Sergey (1999). "Extracting Patterns and Relations from the World Wide Web". In: *The World Wide*7643 *Web and Databases*. Ed. by Paolo Atzeni, Alberto Mendelzon, and Giansalvatore Mecca. Berlin, Heidelberg:
 7644 Springer Berlin Heidelberg, pp. 172–183. ISBN: 978-3-540-48909-2. URL: http://ilpubs.stanford.edu:8
 7645 090/421/1/1999-65.pdf.
- Fümmer, Martin, Milan Dojchinovski, and Sebastian Hellmann (May 2016). "DBpedia Abstracts: A Large-Scale, Open, Multilingual NLP Training Corpus". In: *Proceedings of the Tenth International Conference on Language Resources and Evaluation (LREC'16)*. Portorož, Slovenia: European Language Resources Association (ELRA), pp. 3339–3343. URL: https://aclanthology.org/L16-1532.
- 7650 Bruna, Joan, Wojciech Zaremba, Arthur D. Szlam, and Yann LeCun (2014). "Spectral Networks and Locally Connected Networks on Graphs". In: 2nd International Conference on Learning Representations, ICLR 2014, Banff, AB, Canada, April 14-16, 2014, Conference Track Proceedings. Ed. by Yoshua Bengio and Yann LeCun. URL: http://arxiv.org/abs/1312.6203.
- 7654 Cai, Jin-Yi, Martin Fürer, and Neil Immerman (1992). "An optimal lower bound on the number of variables
 7655 for graph identification". In: Combinatorica 12.4, pp. 389-410. URL: https://people.cs.umass.edu/~im
 7656 merman/pub/opt.pdf.
- 7657 Callison-Burch, Chris, Philipp Koehn, Christof Monz, Kay Peterson, Mark Przybocki, and Omar Zaidan (July 2010). "Findings of the 2010 Joint Workshop on Statistical Machine Translation and Metrics for Machine Translation". In: Proceedings of the Joint Fifth Workshop on Statistical Machine Translation and MetricsMATR. Uppsala, Sweden: Association for Computational Linguistics, pp. 17–53. URL: https://ac lanthology.org/W10-1703.
- Cegłowski, Maciej (2014). Web Design: The First 100 Years. URL: https://idlewords.com/talks/web_des ign_first_100_years.htm.
- 7664 Chah, Niel (2017). "Freebase-triples: A Methodology for Processing the Freebase Data Dumps". arXiv: 1712 7665 .08707 [cs.DB].
- 7666 Chen, Jinxiu, Donghong Ji, Chew Lim Tan, and Zhengyu Niu (July 2006). "Relation Extraction Using Label Propagation Based Semi-Supervised Learning". In: *Proceedings of the 21st International Conference on* 7668

Computational Linguistics and 44th Annual Meeting of the Association for Computational Linguistics.
Sydney, Australia: Association for Computational Linguistics, pp. 129–136. DOI: 10.3115/1220175.1220
192. URL: https://aclanthology.org/P06-1017.

- 7672 Chevalier, Gil (1990). "Frontispice de la Bibliothèque Oucuipienne".
- 7673 Chinchor, Nancy A. (1998). "Overview of MUC-7". In: Seventh Message Understanding Conference (MUC-7):
 7674 Proceedings of a Conference Held in Fairfax, Virginia, April 29 May 1, 1998. URL: https://aclanthology.org/M98-1001.
- Cho, Kyunghyun, Bart van Merriënboer, Çağlar Gulçehre, Dzmitry Bahdanau, Fethi Bougares, Holger Schwenk, and Yoshua Bengio (Oct. 2014). "Learning Phrase Representations using RNN Encoder–Decoder for Statistical Machine Translation". In: Proceedings of the 2014 Conference on Empirical Methods in Natural Language Processing (EMNLP). Doha, Qatar: Association for Computational Linguistics, pp. 1724–1734.
 DOI: 10.3115/v1/D14-1179. URL: https://www.aclweb.org/anthology/D14-1179.
- Cohen, Amir DN, Shachar Rosenman, and Yoav Goldberg (2021). "Relation Classification as Two-way Span-Prediction". Under review for ACL 2022. arXiv: 2010.04829 [cs.CL]. URL: https://arxiv.org/abs/201 0.04829.
- Collobert, Ronan and Jason Weston (2008). "A unified architecture for natural language processing: deep neural networks with multitask learning". In: ed. by Andrew McCallum and Sam Roweis, pp. 160–167.

 DOI: 10.1145/1390156.1390177. URL: https://dl.acm.org/doi/pdf/10.1145/1390156.1390177.
- 7687 Conard, Louis (1926). "Lettre du 16 mai 1843 à sa sœur". In: Correspondance de Gustave Flaubert. Vol. 1, pp. 139-140.
- Conneau, Alexis and Guillaume Lample (2019). "Cross-lingual Language Model Pretraining". In: Advances in
 Neural Information Processing Systems. Ed. by H. Wallach, H. Larochelle, A. Beygelzimer, F. d'Alché-Buc,
 E. Fox, and R. Garnett. Vol. 32. Curran Associates, Inc. URL: https://proceedings.neurips.cc/paper
 /2019/file/c04c19c2c2474dbf5f7ac4372c5b9af1-Paper.pdf.
- 7693 Cortes, Corinna and Vladimir Vapnik (1995). "Support-vector networks". In: *Machine learning* 20.3, pp. 273–7694 297. ISSN: 1573-0565. DOI: 10.1007/BF00994018.
- 7695 Craven, Mark and Johan Kumlien (1999). "Constructing biological knowledge bases by extracting information 7696 from text sources". In: Proceedings of the Seventh International Conference on Intelligent Systems for 7697 Molecular Biology. Vol. 1999, pp. 77–86. URL: https://www.aaai.org/Papers/ISMB/1999/ISMB99-010 7698 .pdf.
- 7699 Culotta, Aron and Jeffrey Sorensen (July 2004). "Dependency Tree Kernels for Relation Extraction". In:
 7700 Proceedings of the 42nd Annual Meeting of the Association for Computational Linguistics. Barcelona,
 7701 Spain, pp. 423–429. DOI: 10.3115/1218955.1219009. URL: https://aclanthology.org/P04-1054.
- Cuturi, Marco (2013). "Sinkhorn Distances: Lightspeed Computation of Optimal Transport". In: Advances in
 Neural Information Processing Systems. Ed. by C. J. C. Burges, L. Bottou, M. Welling, Z. Ghahramani,
 and K. Q. Weinberger. Vol. 26. Curran Associates, Inc. URL: https://proceedings.neurips.cc/paper
 /2013/file/af21d0c97db2e27e13572cbf59eb343d-Paper.pdf.
- 7706 Cybenko, George (1989). "Approximation by superpositions of a sigmoidal function". In: *Mathematics of control, signals and systems* 2.4, pp. 303–314.
- 7708 Dalton, Jeffrey, Laura Dietz, and James Allan (2014). "Entity Query Feature Expansion Using Knowledge 7709 Base Links". In: Proceedings of the 37th International ACM SIGIR Conference on Research & Development 7710 in Information Retrieval. SIGIR '14. Gold Coast, Queensland, Australia: ACM, pp. 365–374. ISBN: 978-1-7711 4503-2257-7. DOI: 10.1145/2600428.2609628. URL: http://doi.acm.org/10.1145/2600428.2609628.
- Darroch, John Newton and D. Ratcliff (1972). "Generalized Iterative Scaling for Log-Linear Models". In: *The Annals of Mathematical Statistics* 43.5, pp. 1470–1480. ISSN: 00034851. URL: http://www.jstor.org/stable/2240069.
- 7715 Defays, Daniel (1977). "An efficient algorithm for a complete link method". In: *The Computer Journal* 20.4, pp. 364-366.
- 7717 Defferrard, Michaël, Xavier Bresson, and Pierre Vandergheynst (2016). "Convolutional Neural Networks on Graphs with Fast Localized Spectral Filtering". In: Advances in Neural Information Processing Systems.
- Ed. by D. Lee, M. Sugiyama, U. Luxburg, I. Guyon, and R. Garnett. Vol. 29. Curran Associates, Inc. URL:
- 7720 https://proceedings.neurips.cc/paper/2016/file/04df4d434d481c5bb723be1b6df1ee65-Paper.p 7721 df.

7723 Saussure, Ferdinand de (1916). Cours de linguistique générale. French. Ed. by Albert Bally Charles et Seche-7724 haye. Payot.

- Devlin, Jacob, Ming-Wei Chang, Kenton Lee, and Kristina Toutanova (June 2019). "BERT: Pre-training of Deep Bidirectional Transformers for Language Understanding". In: Proceedings of the 2019 Conference of the North American Chapter of the Association for Computational Linguistics: Human Language Technologies, Volume 1 (Long and Short Papers). Minneapolis, Minnesota: Association for Computational Linguistics, pp. 4171–4186. DOI: 10.18653/v1/N19-1423. URL: https://www.aclweb.org/anthology/N19-1423.
- 7730 Dietterich, Thomas G., Richard H. Lathrop, and Tomás Lozano-Pérez (1997). "Solving the multiple instance 7731 problem with axis-parallel rectangles". In: Artificial Intelligence 89.1, pp. 31-71. ISSN: 0004-3702. DOI: 7732 https://doi.org/10.1016/S0004-3702(96)00034-3. URL: https://www.sciencedirect.com/science 7733 /article/pii/S0004370296000343.
- Doddington, George R, Alexis Mitchell, Mark A Przybocki, Lance A Ramshaw, Stephanie M Strassel, and Ralph M Weischedel (2004). "The automatic content extraction (ACE) program-tasks, data, and evaluation." In: 2.1, pp. 837-840. URL: https://www.ldc.upenn.edu/sites/www.ldc.upenn.edu/files/lrec 2004-ace-program.pdf.
- 7738 Dostert, Leon E (1955). "The Georgetown-IBM experiment". In: *Machine translation of languages*, pp. 124–7339 135.
- 7740 Downey, Doug, Oren Etzioni, and Stephen Soderland (2005). "A probabilistic model of redundancy in information extraction". In: *Proceedings of the 19th International Joint Conference on Artifical Intelligence*, pp. 1028–1033. URL: https://www.ijcai.org/Proceedings/05/Papers/1390.pdf.
- 7743 Dumais, Susan T, George W Furnas, Thomas K Landauer, Scott Deerwester, and Richard Harshman (1988).

 "Using latent semantic analysis to improve access to textual information". In: *Proceedings of the SIGCHI*7745 conference on Human factors in computing systems, pp. 281–285. DOI: 10.1145/57167.57214. URL:

 7746 https://dl.acm.org/doi/pdf/10.1145/57167.57214.
- Elsahar, Hady, Pavlos Vougiouklis, Arslen Remaci, Christophe Gravier, Jonathon Hare, Frederique Laforest, and Elena Simperl (May 2018). "T-REX: A Large Scale Alignment of Natural Language with Knowledge Base Triples". In: *Proceedings of the Eleventh International Conference on Language Resources and Evaluation (LREC 2018)*. Miyazaki, Japan: European Language Resources Association (ELRA). URL: https://aclanthology.org/L18-1544.
- Fraser, Chris (2007). "Language and Ontology in Early Chinese Thought". In: *Philosophy East and West* 57.4, pp. 420–456. ISSN: 00318221, 15291898. URL: http://www.jstor.org/stable/20109423.
- Freund, Yoav and Robert E. Schapire (1999). "Large margin classification using the perceptron algorithm".

 In: Machine learning 37.3, pp. 277–296. ISSN: 1573-0565. DOI: 10.1023/A:1007662407062.
- Fu, Tsu-Jui, Peng-Hsuan Li, and Wei-Yun Ma (July 2019). "GraphRel: Modeling Text as Relational Graphs
 for Joint Entity and Relation Extraction". In: Proceedings of the 57th Annual Meeting of the Association
 for Computational Linguistics. Florence, Italy: Association for Computational Linguistics, pp. 1409–1418.
 DOI: 10.18653/v1/P19-1136. URL: https://aclanthology.org/P19-1136.
- 7760 Gage, Philip (1994). "A new algorithm for data compression". In: C Users Journal 12.2, pp. 23–38.
- Gao, Tianyu, Xu Han, Hao Zhu, Zhiyuan Liu, Peng Li, Maosong Sun, and Jie Zhou (Nov. 2019). "FewRel 2.0:
 Towards More Challenging Few-Shot Relation Classification". In: Proceedings of the 2019 Conference on Empirical Methods in Natural Language Processing and the 9th International Joint Conference on Natural Language Processing (EMNLP-IJCNLP). Hong Kong, China: Association for Computational Linguistics, pp. 6250–6255. DOI: 10.18653/v1/D19-1649. URL: https://aclanthology.org/D19-1649.
- 7766 Gene Ontology Consortium (Jan. 2004). "The Gene Ontology (GO) database and informatics resource". In:
 7767 Nucleic Acids Research 32, pp. D258-D261. ISSN: 0305-1048. DOI: 10.1093/nar/gkh036. URL: https://a
 7768 cademic.oup.com/nar/article-pdf/32/suppl%5C_1/D258/7621365/gkh036.pdf.
- 7769 Glorot, Xavier, Antoine Bordes, and Yoshua Bengio (2011). "Deep Sparse Rectifier Neural Networks". In:
 2770 Proceedings of the Fourteenth International Conference on Artificial Intelligence and Statistics (Apr. 11–
 2771 13, 2011). Ed. by Geoffrey Gordon, David Dunson, and Miroslav Dudík. Vol. 15. Proceedings of Machine
 2772 Learning Research. Fort Lauderdale, FL, USA, pp. 315–323. URL: http://proceedings.mlr.press/v15/g
 2773 lorot11a.html.
- 7774 Google (2016). Freebase Data Dumps. URL: https://developers.google.com/freebase/data.

 $7775 \\ 7776$

7777 Gracia, Jorge and Lloyd Newton (2016). "Medieval Theories of the Categories". In: *The Stanford Encyclopedia*7778 of *Philosophy*. Ed. by Edward N. Zalta. Winter 2016. Metaphysics Research Lab, Stanford University. URL:
7779 https://plato.stanford.edu/archives/win2016/entries/medieval-categories/.

- 7780 Greff, Klaus, Rupesh K. Srivastava, Jan Koutník, Bas R. Steunebrink, and Jürgen Schmidhuber (2017). "LSTM:
 7781 A Search Space Odyssey". In: IEEE Transactions on Neural Networks and Learning Systems 28.10, pp. 2222–
 7782 2232. DOI: 10.1109/TNNLS.2016.2582924.
- 7783 Greff, Klaus, Sjoerd van Steenkiste, and Jürgen Schmidhuber (2020). "On the Binding Problem in Artificial Neural Networks". arXiv: 2012.05208 [cs.NE].
- 7785 Gumbel, Emil Julius (1954). Statistical Theory of Extreme Values and Some Practical Applications. A Series
 7786 of Lectures. US Government Printing Office. URL: https://ntrl.ntis.gov/NTRL/dashboard/searchRes
 7787 ults/titleDetail/PB175818.xhtml.
- 7788 Gutmann, Michael and Aapo Hyvärinen (2010). "Noise-contrastive estimation: A new estimation principle for unnormalized statistical models". In: Proceedings of the Thirteenth International Conference on Artificial Intelligence and Statistics (May 13–15, 2010). Ed. by Yee Whye Teh and Mike Titterington. Vol. 9.
 Proceedings of Machine Learning Research. JMLR Workshop and Conference Proceedings. Chia Laguna Resort, Sardinia, Italy, pp. 297–304. URL: http://proceedings.mlr.press/v9/gutmann10a.html.
- Hamilton, Will, Zhitao Ying, and Jure Leskovec (2017). "Inductive Representation Learning on Large Graphs".

 In: Advances in Neural Information Processing Systems. Ed. by I. Guyon, U. V. Luxburg, S. Bengio, H. Wallach, R. Fergus, S. Vishwanathan, and R. Garnett. Vol. 30. Curran Associates, Inc. URL: https://proceedings.neurips.cc/paper/2017/file/5dd9db5e033da9c6fb5ba83c7a7ebea9-Paper.pdf.
- 7797 Han, Xu, Hao Zhu, Pengfei Yu, Ziyun Wang, Yuan Yao, Zhiyuan Liu, and Maosong Sun (Oct. 2018). "FewRel:
 7798 A Large-Scale Supervised Few-Shot Relation Classification Dataset with State-of-the-Art Evaluation".
 7799 In: Proceedings of the 2018 Conference on Empirical Methods in Natural Language Processing. Brussels,
 7800 Belgium: Association for Computational Linguistics, pp. 4803–4809. DOI: 10.18653/v1/D18-1514. URL:
 7801 https://aclanthology.org/D18-1514.
- 7802 Hansen, Chad D. (1983). Language and logic in ancient China. University of Michigan Press.
- 7803 Harbsmeier, Christoph (1989). "Marginalia sino-logica". In: Understanding the Chinese mind, pp. 125–166.
- 7804 Harris, Zellig S. (1954). "Distributional Structure". In: word 10.2–3, pp. 146–162. DOI: 10.1080/00437956.1 954.11659520.
- Hasegawa, Takaaki, Satoshi Sekine, and Ralph Grishman (July 2004). "Discovering Relations among Named Entities from Large Corpora". In: Proceedings of the 42nd Annual Meeting of the Association for Computational Linguistics (ACL-04). Barcelona, Spain, pp. 415–422. DOI: 10.3115/1218955.1219008. URL: https://aclanthology.org/P04-1053.
- 7810 Hearst, Marti A. (1992). "Automatic Acquisition of Hyponyms from Large Text Corpora". In: COLING 1992
 7811 Volume 2: The 14th International Conference on Computational Linguistics. URL: https://aclanthology.org/C92-2082.
- Hendrickx, Iris, Su Nam Kim, Zornitsa Kozareva, Preslav Nakov, Diarmuid Ó Séaghdha, Sebastian Padó,
 Marco Pennacchiotti, Lorenza Romano, and Stan Szpakowicz (July 2010). "SemEval-2010 Task 8: MultiWay Classification of Semantic Relations between Pairs of Nominals". In: Proceedings of the 5th International Workshop on Semantic Evaluation. Uppsala, Sweden: Association for Computational Linguistics,
 pp. 33–38. URL: https://aclanthology.org/S10-1006.
- Higgins, Irina, Loic Matthey, Arka Pal, Christopher Burgess, Xavier Glorot, Matthew Botvinick, Shakir Mohamed, and Alexander Lerchner (2017). "β-VAE: Learning Basic Visual Concepts with a Constrained Variational Framework". In: International Conference on Learning Representations. URL: https://openreview.net/forum?id=Sy2fzU9gl.
- 7822 Hinton, Geoffrey E (1986). "Learning distributed representations of concepts". In: *Proceedings of the eighth*7823 annual conference of the cognitive science society. Vol. 1. Amherst, MA, USA, p. 12. URL: https://www.cs
 7824 .toronto.edu/~hinton/absps/families.pdf.
- 7825 Hinton, Geoffrey E., Simon Osindero, and Yee-Whye Teh (July 2006). "A Fast Learning Algorithm for Deep 7826 Belief Nets". In: Neural Computation 18.7, pp. 1527–1554. ISSN: 0899-7667. DOI: 10.1162/neco.2006.18 .7.1527. URL: https://direct.mit.edu/neco/article/18/7/1527/7065.

Hochreiter, Sepp (Apr. 1998). "The Vanishing Gradient Problem During Learning Recurrent Neural Nets and Problem Solutions". In: *International Journal of Uncertainty, Fuzziness and Knowledge-Based Systems* 6, pp. 107–116. DOI: 10.1142/S0218488598000094.

- 7834 Hochreiter, Sepp and Jürgen Schmidhuber (Nov. 1997). "Long Short-Term Memory". In: *Neural Computation* 9.8, pp. 1735–1780. ISSN: 0899-7667. DOI: 10.1162/neco.1997.9.8.1735. URL: https://direct.mit.ed u/neco/article/9/8/1735/6109.
- Hoffmann, Raphael, Congle Zhang, Xiao Ling, Luke Zettlemoyer, and Daniel Weld (June 2011). "Knowledge-Based Weak Supervision for Information Extraction of Overlapping Relations". In: *Proceedings of the 49th* Annual Meeting of the Association for Computational Linguistics: Human Language Technologies. Portland, Oregon, USA: Association for Computational Linguistics, pp. 541–550. URL: https://aclanthology.org /P11-1055.
- Hu, Xuming, Lijie Wen, Yusong Xu, Chenwei Zhang, and Philip Yu (Nov. 2020). "Selfore: Self-supervised Relational Feature Learning for Open Relation Extraction". In: Proceedings of the 2020 Conference on Empirical Methods in Natural Language Processing (EMNLP). Online: Association for Computational Linguistics, pp. 3673-3682. DOI: 10.18653/v1/2020.emnlp-main.299. URL: https://aclanthology.org/20 20.emnlp-main.299.
- Hu, Ziniu, Yuxiao Dong, Kuansan Wang, and Yizhou Sun (2020). "Heterogeneous Graph Transformer". In:

 **Proceedings of The Web Conference 2020. New York, NY, USA: Association for Computing Machinery,
 pp. 2704–2710. ISBN: 9781450370233. DOI: 10.1145/3366423.3380027. URL: https://dl.acm.org/doi/p
 df/10.1145/3366423.3380027.
- Hubert, Lawrence and Phipps Arabie (Dec. 1985). "Comparing partitions". In: *Journal of classification* 2.1, pp. 193-218. ISSN: 1432-1343. DOI: 10.1007/BF01908075. URL: https://link.springer.com/content/pdf/10.1007/BF01908075.pdf.
- Immerman, Neil and Eric Lander (1990). "Describing Graphs: A First-Order Approach to Graph Canonization". In: Complexity Theory Retrospective: In Honor of Juris Hartmanis on the Occasion of His Sixtieth

 Birthday, July 5, 1988. Ed. by Alan L. Selman. New York, NY, USA: Springer New York, pp. 59–81. ISBN: 978-1-4612-4478-3. DOI: 10.1007/978-1-4612-4478-3_5. URL: https://www.cs.yale.edu/publication s/techreports/tr605.pdf.
- Jang, Eric, Shixiang Gu, and Ben Poole (2016). "Categorical reparameterization with gumbel-softmax". In:
 International Conference on Learning Representations. URL: https://openreview.net/forum?id=rkE3y
 85ee.
- 7862 Jarry, Alfred (1911). Gestes et opinions du docteur Faustroll.

- Jiang, Tianwen, Sendong Zhao, Jing Liu, Jin-Ge Yao, Ming Liu, Bing Qin, Ting Liu, and Chin-Yew Lin (2019). "Towards Time-Aware Distant Supervision for Relation Extraction". arXiv: 1903.03289 [cs.CL].
- Jozefowicz, Rafal, Oriol Vinyals, Mike Schuster, Noam Shazeer, and Yonghui Wu (2016). "Exploring the Limits of Language Modeling". arXiv: 1602.02410 [cs.CL].
- Kambhatla, Nanda (July 2004). "Combining Lexical, Syntactic, and Semantic Features with Maximum Entropy Models for Information Extraction". In: Proceedings of the ACL Interactive Poster and Demonstration Sessions. Barcelona, Spain: Association for Computational Linguistics, pp. 178–181. URL: https://aclanthology.org/P04-3022.
- Kim, Yoon (Oct. 2014). "Convolutional Neural Networks for Sentence Classification". In: Proceedings of the 2014 Conference on Empirical Methods in Natural Language Processing (EMNLP). Doha, Qatar: Association for Computational Linguistics, pp. 1746–1751. DOI: 10.3115/v1/D14-1181. URL: https://www.aclweb.org/anthology/D14-1181.
- 7875 Kingma, Diederik P. and Max Welling (2014). "Auto-Encoding Variational Bayes". In: 2nd International
 7876 Conference on Learning Representations, ICLR 2014, Banff, AB, Canada, April 14-16, 2014, Conference
 7877 Track Proceedings. Ed. by Yoshua Bengio and Yann LeCun. URL: http://arxiv.org/abs/1312.6114.
- 7878 Kipf, Thomas N and Max Welling (2017). "Semi-Supervised Classification with Graph Convolutional Net-7879 works". In: *International Conference on Learning Representations*. URL: https://openreview.net/foru 7880 m?id=SJU4ayYgl.
- Klein, Dan and Christopher Manning (July 2003). "Accurate Unlexicalized Parsing". In: *Proceedings of the Association for Computational Linguistics*. Sapporo, Japan: Association for

7885 Computational Linguistics, pp. 423-430. DOI: 10.3115/1075096.1075150. URL: https://aclanthology .org/P03-1054.

- Krizhevsky, Alex, Ilya Sutskever, and Geoffrey E Hinton (2012). "ImageNet Classification with Deep Convolutional Neural Networks". In: *Advances in Neural Information Processing Systems*. Ed. by F. Pereira, C. J. C. Burges, L. Bottou, and K. Q. Weinberger. Vol. 25. Curran Associates, Inc. URL: https://proceedings.neurips.cc/paper/2012/file/c399862d3b9d6b76c8436e924a68c45b-Paper.pdf.
- 7891 LeCun, Yann and Ishan Misra (Mar. 4, 2021). Self-supervised learning: The dark matter of intelligence. URL:
 7892 https://ai.facebook.com/blog/self-supervised-learning-the-dark-matter-of-intelligence
 7893 (visited on 11/08/2021).
- Tee, Jinhyuk, Wonjin Yoon, Sungdong Kim, Donghyeon Kim, Sunkyu Kim, Chan Ho So, and Jaewoo Kang (Sept. 2019). "BioBERT: a pre-trained biomedical language representation model for biomedical text mining". In: Bioinformatics 36.4, pp. 1234–1240. ISSN: 1367-4803. DOI: 10.1093/bioinformatics/btz682. URL: https://academic.oup.com/bioinformatics/article-pdf/36/4/1234/32527770/btz682.pdf.
- Leshno, Moshe, Vladimir Ya Lin, Allan Pinkus, and Shimon Schocken (1993). "Multilayer feedforward networks
 with a nonpolynomial activation function can approximate any function". In: Neural networks 6.6, pp. 861–
 867.
- Tevy, Omer and Yoav Goldberg (2014). "Neural Word Embedding as Implicit Matrix Factorization". In:

 Advances in Neural Information Processing Systems. Ed. by Z. Ghahramani, M. Welling, C. Cortes, N.

 Lawrence, and K. Q. Weinberger. Vol. 27. Curran Associates, Inc. url: https://proceedings.neurips

 .cc/paper/2014/file/feab05aa91085b7a8012516bc3533958-Paper.pdf.
- Lin, Dekang and Patrick Pantel (2001). "DIRT Discovery of Inference Rules from Text". In: Proceedings of the
 Seventh ACM SIGKDD International Conference on Knowledge Discovery and Data Mining. San Francisco,
 California: Association for Computing Machinery, pp. 323–328. ISBN: 158113391X. DOI: 10.1145/502512
 .502559. URL: http://www.patrickpantel.com/download/papers/2001/kdd01-1.pdf.
- 7909 Lin, Yankai, Zhiyuan Liu, Maosong Sun, Yang Liu, and Xuan Zhu (2015). "Learning Entity and Relation 7910 Embeddings for Knowledge Graph Completion". In: *Proceedings of the Twenty-Ninth AAAI Conference on Artificial Intelligence*. Austin, Texas: AAAI Press, pp. 2181–2187. ISBN: 0262511290.
- Lin, Yankai, Shiqi Shen, Zhiyuan Liu, Huanbo Luan, and Maosong Sun (Aug. 2016). "Neural Relation Extraction with Selective Attention over Instances". In: Proceedings of the 54th Annual Meeting of the Association for Computational Linguistics (Volume 1: Long Papers). Berlin, Germany: Association for Computational Linguistics, pp. 2124–2133. DOI: 10.18653/v1/P16-1200. URL: https://aclanthology.org/P16-1200.
- 7916 Maas, Andrew L, Awni Y Hannun, Andrew Y Ng, et al. (2013). "Rectifier nonlinearities improve neural network 7917 acoustic models". In: *Proceedings of the 30th International Conference on Machine Learning (ICML-13)*. Vol. 30. 1, p. 3. URL: https://ai.stanford.edu/~amaas/papers/relu hybrid icml2013 final.pdf.
- Marcheggiani, Diego and Ivan Titov (2016). "Discrete-State Variational Autoencoders for Joint Discovery and Factorization of Relations". In: *Transactions of the Association for Computational Linguistics* 4, pp. 231–244. DOI: 10.1162/tacl_a_00095. URL: https://aclanthology.org/Q16-1017.
- 7922 Marque-Pucheu, Christiane (2008). "La couleur des prépositions à et de". In: vol. 157. Paris, France: Armand 7923 Colin, pp. 74-105. DOI: 10.3917/lf.157.0074. URL: https://www.cairn.info/load_pdf.php 7924 ?ID_ARTICLE=LF_157_0074.
- 7925 Mathon, Rudolf (1979). "A note on the graph isomorphism counting problem". In: Information Processing 7926 Letters 8.3, pp. 131–136.
- 7927 McCann, Bryan, James Bradbury, Caiming Xiong, and Richard Socher (2017). "Learned in Translation: Con-7928 textualized Word Vectors". In: Advances in Neural Information Processing Systems. Ed. by I. Guyon, U. V.
- Luxburg, S. Bengio, H. Wallach, R. Fergus, S. Vishwanathan, and R. Garnett. Vol. 30. Curran Associates,
- 7930 Inc. URL: https://proceedings.neurips.cc/paper/2017/file/20c86a628232a67e7bd46f76fba7ce12 -Paper.pdf.
- 7932 McCarthy, John (1959). "Programs with common sense". In: URL: http://www-formal.stanford.edu/jmc 7933 /mcc59/mcc59.html.
- 7934 McDonald, Ryan, Fernando Pereira, Seth Kulick, Scott Winters, Yang Jin, and Pete White (June 2005).
 7935 "Simple Algorithms for Complex Relation Extraction with Applications to Biomedical IE". In: *Proceedings of the 43rd Annual Meeting of the Association for Computational Linguistics (ACL'05)*. Ann Arbor,

Michigan: Association for Computational Linguistics, pp. 491–498. DOI: 10.3115/1219840.1219901. URL: 7940 https://aclanthology.org/P05-1061.

- 7941 Mendes, Pablo N., Max Jakob, Andrés García-Silva, and Christian Bizer (2011). "DBpedia Spotlight: Shedding 1942 Light on the Web of Documents". In: *Proceedings of the 7th International Conference on Semantic Systems*. I-Semantics 11. Graz, Austria: Association for Computing Machinery, pp. 1–8. ISBN: 9781450306218. DOI: 10.1145/2063518.2063519. URL: https://dl.acm.org/doi/pdf/10.1145/2063518.2063519.
- Mesquita, Filipe, Matteo Cannaviccio, Jordan Schmidek, Paramita Mirza, and Denilson Barbosa (Nov. 2019).

 "KnowledgeNet: A Benchmark Dataset for Knowledge Base Population". In: Proceedings of the 2019 Conference on Empirical Methods in Natural Language Processing and the 9th International Joint Conference on Natural Language Processing (EMNLP-IJCNLP). Hong Kong, China: Association for Computational Linguistics, pp. 749–758. DOI: 10.18653/v1/D19-1069. URL: https://aclanthology.org/D19-1069.
- 7950 Mikolov, Tomas, Kai Chen, Greg Corrado, and Jeffrey Dean (2013a). "Efficient Estimation of Word Repre-7951 sentations in Vector Space". arXiv: 1301.3781 [cs.CL].
- 7952 Mikolov, Tomas, Ilya Sutskever, Kai Chen, Greg S Corrado, and Jeff Dean (2013b). "Distributed Representations of Words and Phrases and their Compositionality". In: *Advances in Neural Information Processing Systems*. Ed. by C. J. C. Burges, L. Bottou, M. Welling, Z. Ghahramani, and K. Q. Weinberger. Vol. 26. Curran Associates, Inc. URL: https://proceedings.neurips.cc/paper/2013/file/9aa42b31882ec039 965f3c4923ce901b-Paper.pdf.
- 7957 Miller, George A. (Nov. 1995). "WordNet: A Lexical Database for English". In: *Communications of the ACM* 7958 38.11, pp. 39–41. ISSN: 0001-0782. DOI: 10.1145/219717.219748.
- 7959 Miller, Scott, Michael Crystal, Heidi Fox, Lance Ramshaw, Richard Schwartz, Rebecca Stone, Ralph Weische7960 del, and The Annotation Group (1998). "BBN: Description of the SIFT System as Used for MUC-7". In:
 7961 Seventh Message Understanding Conference (MUC-7): Proceedings of a Conference Held in Fairfax, Vir7962 ginia, April 29 May 1, 1998. URL: https://aclanthology.org/M98-1009.
- Mintz, Mike, Steven Bills, Rion Snow, and Daniel Jurafsky (Aug. 2009). "Distant supervision for relation extraction without labeled data". In: Proceedings of the Joint Conference of the 47th Annual Meeting of the ACL and the 4th International Joint Conference on Natural Language Processing of the AFNLP. Suntec, Singapore: Association for Computational Linguistics, pp. 1003–1011. URL: https://aclanthology.org/P09-1113.
- 7968 Mnih, Andriy and Yee Whye Teh (2012). "A fast and simple algorithm for training neural probabilistic language models". In: *Proceedings of the 29th International Conference on Machine Learning*, p. 58. URL: http://icml.cc/2012/papers/855.pdf.
- 7971 Montariol, Syrielle, Étienne Simon, Arij Riabi, and Djamé Seddah (May 2022). "Fine-tuning and Sampling
 7972 Strategies for Multimodal Role Labeling of Entities under Class Imbalance". In: Proceedings of the Workshop
 7973 on Combating Online Hostile Posts in Regional Languages during Emergency Situations. Dublin, Ireland:
 7974 Association for Computational Linguistics, pp. 55–65. URL: https://aclanthology.org/2022.constrai
 7975 nt-1.7.
- 7976 Morgan, Augustus De (1864). "On the Syllogism, No. III, and on Logic in general". In: *Transactions of the Cambridge Philosophical Society* 10, pp. 173–230.
- 7978 Morris, Christopher, Nils M. Kriege, Kristian Kersting, and Petra Mutzel (2016). "Faster Kernels for Graphs with Continuous Attributes via Hashing". In: 2016 IEEE 16th International Conference on Data Mining (ICDM). IEEE, pp. 1095–1100. DOI: 10.1109/ICDM.2016.0142.
- Morris, Christopher, Gaurav Rattan, and Petra Mutzel (2020). "Weisfeiler and Leman go sparse: Towards scalable higher-order graph embeddings". In: Advances in Neural Information Processing Systems. Ed. by H. Larochelle, M. Ranzato, R. Hadsell, M. F. Balcan, and H. Lin. Vol. 33. Curran Associates, Inc., pp. 21824—21840. URL: https://proceedings.neurips.cc/paper/2020/file/f81dee42585b3814de199 b2e88757f5c-Paper.pdf.
- 7986 Nickel, Maximilian, Volker Tresp, and Hans-Peter Kriegel (June 2011). "A Three-Way Model for Collective 7987 Learning on Multi-Relational Data". In: *Proceedings of the 28th International Conference on Machine* 7988 *Learning (ICML-11)*. Ed. by Lise Getoor and Tobias Scheffer. Bellevue, WA, USA: ACM, pp. 809–816. ISBN: 7989 978-1-4503-0619-5. URL: https://icml.cc/2011/papers/438_icmlpaper.pdf.
- 7990 Norvig, Peter (2011). On Chomsky and the Two Cultures of Statistical Learning. URL: https://norvig.com/chomsky.html.

Pennington, Jeffrey, Richard Socher, and Christopher Manning (Oct. 2014). "GloVe: Global Vectors for Word Representation". In: Proceedings of the 2014 Conference on Empirical Methods in Natural Language Processing (EMNLP). Doha, Qatar: Association for Computational Linguistics, pp. 1532–1543. DOI: 10.3115/7996/v1/D14-1162. URL: https://www.aclweb.org/anthology/D14-1162.

- 7997 Perozzi, Bryan, Rami Al-Rfou, and Steven Skiena (2014). "DeepWalk: Online Learning of Social Representa-7998 tions". In: Proceedings of the 20th ACM SIGKDD International Conference on Knowledge Discovery and Data 7999 Mining. New York, NY, USA: Association for Computing Machinery, pp. 701–710. ISBN: 9781450329569. 8000 DOI: 10.1145/2623330.2623732. URL: https://dl.acm.org/doi/pdf/10.1145/2623330.2623732.
- Peters, Matthew, Mark Neumann, Mohit Iyyer, Matt Gardner, Christopher Clark, Kenton Lee, and Luke
 Zettlemoyer (June 2018). "Deep Contextualized Word Representations". In: Proceedings of the 2018 Conference of the North American Chapter of the Association for Computational Linguistics: Human Language
 Technologies, Volume 1 (Long Papers). New Orleans, Louisiana: Association for Computational Linguistics,
 pp. 2227–2237. DOI: 10.18653/v1/N18-1202. URL: https://www.aclweb.org/anthology/N18-1202.
- 8006 Poincaré, Henri (1908). Thermodynamique. Gauthier-Villars.
- 8007 Qian, Yujie, Enrico Santus, Zhijing Jin, Jiang Guo, and Regina Barzilay (June 2019). "GraphIE: A Graph-8008 Based Framework for Information Extraction". In: Proceedings of the 2019 Conference of the North American Chapter of the Association for Computational Linguistics: Human Language Technologies, Volume 1 (Long and Short Papers). Minneapolis, Minnesota: Association for Computational Linguistics, pp. 751–761.

 B011 DOI: 10.18653/v1/N19-1082. URL: https://aclanthology.org/N19-1082.
- Qu, Meng, Tianyu Gao, Louis-Pascal Xhonneux, and Jian Tang (July 2020). "Few-shot Relation Extraction
 via Bayesian Meta-learning on Relation Graphs". In: Proceedings of the 37th International Conference on
 Machine Learning. Ed. by Hal Daumé III and Aarti Singh. Vol. 119. Proceedings of Machine Learning
 Research. PMLR, pp. 7867-7876. URL: https://proceedings.mlr.press/v119/qu20a.html.
- 8016 Quine, Willard Van Orman (1951). "Main Trends in Recent Philosophy: Two Dogmas of Empiricism". In: *The*8017 *Philosophical Review* 60.1, pp. 20–43. ISSN: 00318108, 15581470. URL: http://www.jstor.org/stable/2
 8018 181906.
- 8019 (2004). Du point de vue logique : neuf essais logico-philosophiques. Trans. by Sandra Laugier. Vrin.
- 8020 Radford, Alec, Karthik Narasimhan, Tim Salimans, and Ilya Sutskever (2018). "Improving Language Understanding by Generative Pre-Training".
- Raffel, Colin, Noam Shazeer, Adam Roberts, Katherine Lee, Sharan Narang, Michael Matena, Yanqi Zhou,
 Wei Li, and Peter J. Liu (2020). "Exploring the Limits of Transfer Learning with a Unified Text-to-Text
 Transformer". In: Journal of Machine Learning Research 21.140, pp. 1–67. URL: http://jmlr.org/paper
 s/v21/20-074.html.
- 8026 Rand, William M. (1971). "Objective Criteria for the Evaluation of Clustering Methods". In: *Journal of the American Statistical Association* 66.336, pp. 846–850. DOI: 10.1080/01621459.1971.10482356.
- 8028 Redouté, Pierre-Joseph (1802). "Paris Quadrifolia". In: Les Liliacées. URL: https://commons.wikimedia.or 8029 g/wiki/File:Paris_quadrifolia_in_Les_liliacees.jpg. Via Wikimedia Commons.
- Rendle, Steffen, Christoph Freudenthaler, Zeno Gantner, and Lars Schmidt-Thieme (2009). "BPR: Bayesian Personalized Ranking from Implicit Feedback". In: *Proceedings of the Twenty-Fifth Conference on Uncertainty in Artificial Intelligence*. Montreal, Quebec, Canada: AUAI Press, pp. 452–461. ISBN: 9780974903958.

 DOI: 10.5555/1795114.1795167. URL: https://dl.acm.org/doi/pdf/10.5555/1795114.1795167.
- Riedel, Sebastian, Limin Yao, Andrew McCallum, and Benjamin Marlin (June 2013). "Relation Extraction with Matrix Factorization and Universal Schemas". In: Proceedings of the 2013 Conference of the North American Chapter of the Association for Computational Linguistics: Human Language Technologies. Atlanta, Georgia: Association for Computational Linguistics, pp. 74–84. URL: https://aclanthology.org/N13-1008.
- Roberts, Ben and Dirk P Kroese (2007). "Estimating the Number of s-t Paths in a Graph." In: Journal of Graph Algorithms and Applications 11.1, pp. 195–214.
- Rosenberg, Andrew and Julia Hirschberg (June 2007). "V-Measure: A Conditional Entropy-Based External Cluster Evaluation Measure". In: Proceedings of the 2007 Joint Conference on Empirical Methods in Natural Language Processing and Computational Natural Language Learning (EMNLP-CONLL). Prague, Czech Republic: Association for Computational Linguistics, pp. 410–420. URL: https://aclanthology.org/D0 7-1043.

8047 Sager, Naomi (1972). "Syntactic Formatting of Science Information". In: Proceedings of the December 5-7, 1972, 8048 Fall Joint Computer Conference, Part II. Anaheim, California: Association for Computing Machinery, 8049 pp. 791–800. ISBN: 9781450379137. DOI: 10.1145/1480083.1480101. URL: https://dl.acm.org/doi/pd f/10.1145/1480083.1480101.

- Sandhaus, Evan (2008). The New York Times Annotated Corpus. LDC2008T19. Philadelphia: Linguistic Data Consortium. DOI: 10.35111/77ba-9x74. URL: https://catalog.ldc.upenn.edu/LDC2008T19.
- Schlichtkrull, Michael, Thomas N. Kipf, Peter Bloem, Rianne van den Berg, Ivan Titov, and Max Welling (2018). "Modeling Relational Data with Graph Convolutional Networks". In: *The Semantic Web*. Ed. by Aldo Gangemi, Roberto Navigli, Maria-Esther Vidal, Pascal Hitzler, Raphaël Troncy, Laura Hollink, Anna Tordai, and Mehwish Alam. Cham: Springer International Publishing, pp. 593–607. ISBN: 978-3-319-93417-4. URL: https://arxiv.org/pdf/1703.06103.pdf.
- 8058 Shuman, David I, Sunil K. Narang, Pascal Frossard, Antonio Ortega, and Pierre Vandergheynst (2013). "The emerging field of signal processing on graphs: Extending high-dimensional data analysis to networks and other irregular domains". In: IEEE Signal Processing Magazine 30.3, pp. 83–98. DOI: 10.1109/MSP.2012.2 235192. URL: https://arxiv.org/pdf/1211.0053.pdf.
- Simon, Étienne, Vincent Guigue, and Benjamin Piwowarski (July 2019). "Unsupervised Information Extraction: Regularizing Discriminative Approaches with Relation Distribution Losses". In: *Proceedings of the 57th Annual Meeting of the Association for Computational Linguistics*. Florence, Italy: Association for Computational Linguistics, pp. 1378–1387. DOI: 10.18653/v1/P19-1133. URL: https://www.aclweb.org/anthology/P19-1133.
- 8067 Soames, Scott (1997). "Skepticism about Meaning: Indeterminacy, Normativity, and the Rule-Following Paradox". In: Canadian Journal of Philosophy Supplementary Volume 23, pp. 211–249. DOI: 10.1080/0045509 1.1997.10715967.
- 8070 Soares, Livio Baldini, Nicholas FitzGerald, Jeffrey Ling, and Tom Kwiatkowski (July 2019). "Matching the 8071 Blanks: Distributional Similarity for Relation Learning". In: Proceedings of the 57th Annual Meeting of the Association for Computational Linguistics, Pp. 2895–2905. DOI: 10.18653/v1/P19-1279. URL: https://aclanthology.org/P19-1279.
- Socher, Richard, Danqi Chen, Christopher D Manning, and Andrew Ng (2013). "Reasoning With Neural Tensor
 Networks for Knowledge Base Completion". In: Advances in Neural Information Processing Systems. Ed. by
 C.J. Burges, L. Bottou, M. Welling, Z. Ghahramani, and K.Q. Weinberger. Vol. 26. Curran Associates,
 Inc. URL: https://proceedings.neurips.cc/paper/2013/file/b337e84de8752b27eda3a12363109e80
 -Paper.pdf.
- 8079 Socher, Richard, Brody Huval, Christopher D. Manning, and Andrew Y. Ng (July 2012). "Semantic Compositionality through Recursive Matrix-Vector Spaces". In: Proceedings of the 2012 Joint Conference on Empirical Methods in Natural Language Processing and Computational Natural Language Learning. Jeju Island, Korea: Association for Computational Linguistics, pp. 1201–1211. URL: https://aclanthology.org/D12-1110.
- 8084 Sohn, Kihyuk, Honglak Lee, and Xinchen Yan (2015). "Learning Structured Output Representation using Deep Conditional Generative Models". In: *Advances in Neural Information Processing Systems*. Ed. by C. Cortes, N. Lawrence, D. Lee, M. Sugiyama, and R. Garnett. Vol. 28. Curran Associates, Inc. URL: https://proceedings.neurips.cc/paper/2015/file/8d55a249e6baa5c06772297520da2051-Paper.pdf.
- 8088 Song, Linfeng, Yue Zhang, Zhiguo Wang, and Daniel Gildea (Oct. 2018). "N-ary Relation Extraction using Graph-State LSTM". In: *Proceedings of the 2018 Conference on Empirical Methods in Natural Language Processing*. Brussels, Belgium: Association for Computational Linguistics, pp. 2226–2235. DOI: 10.18653 /v1/D18-1246. URL: https://aclanthology.org/D18-1246.
- 8092 Speaks, Jeff (2021). "Theories of Meaning". In: *The Stanford Encyclopedia of Philosophy*. Ed. by Edward N. 8093 Zalta. Spring 2021. Metaphysics Research Lab, Stanford University. URL: https://plato.stanford.edu/archives/spr2021/entries/meaning/.
- Sperduti, A. and A. Starita (1997). "Supervised neural networks for the classification of structures". In: *IEEE Transactions on Neural Networks* 8.3, pp. 714–735. DOI: 10.1109/72.572108.
- 8097 Suárez, Jorge A (1983). The mesoamerican indian languages. Cambridge University Press.
- 8098 Sukhbaatar, Sainbayar, Arthur Szlam, Jason Weston, and Rob Fergus (2015). "End-To-End Memory Net-8099 works". In: *Advances in Neural Information Processing Systems*. Ed. by C. Cortes, N. Lawrence, D. Lee, 8100

M. Sugiyama, and R. Garnett. Vol. 28. Curran Associates, Inc. URL: https://proceedings.neurips.cc/paper/2015/file/8fb21ee7a2207526da55a679f0332de2-Paper.pdf.

- 8103 Surdeanu, Mihai, Julie Tibshirani, Ramesh Nallapati, and Christopher Manning (July 2012). "Multi-instance
- Multi-label Learning for Relation Extraction". In: Proceedings of the 2012 Joint Conference on Empirical
- 8105 Methods in Natural Language Processing and Computational Natural Language Learning. Jeju Island,
- Korea: Association for Computational Linguistics, pp. 455–465. URL: https://aclanthology.org/D12-1 042.
- 8108 Sutskever, Ilya, James Martens, and Geoffrey Hinton (June 2011). "Generating Text with Recurrent Neural
- 8109 Networks". In: Proceedings of the 28th International Conference on Machine Learning (ICML-11). Ed.
- by Lise Getoor and Tobias Scheffer. Bellevue, Washington, USA: Association for Computing Machinery, pp. 1017–1024. ISBN: 978-1-4503-0619-5.
- 8112 Tang, Lei and Huan Liu (2009). "Relational Learning via Latent Social Dimensions". In: Proceedings of the
- 8113 15th ACM SIGKDD International Conference on Knowledge Discovery and Data Mining. KDD '09. Paris, 8114 France: Association for Computing Machinery, pp. 817–826. ISBN: 9781605584959. DOI: 10.1145/1557019
- 8115 .1557109. URL: https://dl.acm.org/doi/pdf/10.1145/1557019.1557109.
- 8116 Tenniel, John (1889). "Cheshire Cat details from the Tree Above Alice". In: *The Nursery "Alice"*. URL: http 8117 s://commons.wikimedia.org/wiki/File:Tennel_Cheshire_proof.png. Via Wikimedia Commons.
- 8118 British Museum, the (100 BCE-100 CE). "Ariadne waking on the shore of Naxos". URL: https://www.british
- 8119 museum.org/collection/image/254690001. Wall painting from Herculaneum, Asset number: 254690001,
- 8120 Museum number: 1867,0508.1358.

- 8121 Togninalli, Matteo, Elisabetta Ghisu, Felipe Llinares-López, Bastian Rieck, and Karsten Borgwardt (2019).
- 8122 "Wasserstein Weisfeiler-Lehman Graph Kernels". In: Advances in Neural Information Processing Systems.
- Ed. by H. Wallach, H. Larochelle, A. Beygelzimer, F. d'Alché-Buc, E. Fox, and R. Garnett. Vol. 32. Curran
- Associates, Inc. URL: https://proceedings.neurips.cc/paper/2019/file/73fed7fd472e502d8908794 430511f4d-Paper.pdf.
- 8126 Trisedya, Bayu Distiawan, Gerhard Weikum, Jianzhong Qi, and Rui Zhang (July 2019). "Neural Relation
- Extraction for Knowledge Base Enrichment". In: Proceedings of the 57th Annual Meeting of the Association
- for Computational Linguistics. Florence, Italy: Association for Computational Linguistics, pp. 229–240.

 DOI: 10.18653/v1/P19-1023. URL: https://aclanthology.org/P19-1023.
- 8130 Turing, Alan Mathison (Oct. 1950). "Computing Machinery and Intelligence". In: Mind LIX.236, pp. 433–460.
- 8131 ISSN: 0026-4423. DOI: 10.1093/mind/LIX.236.433. URL: https://academic.oup.com/mind/article-pd f/LIX/236/433/30123314/lix-236-433.pdf.
- 8133 Tyler, Andrea and Vyvyan Evans (2001). "Reconsidering prepositional polysemy networks: The case of over". 8134 In: *Language*, pp. 724–765.
- 8135 Ushio, Asahi, Jose Camacho-Collados, and Steven Schockaert (Nov. 2021). "Distilling Relation Embeddings
- from Pretrained Language Models". In: Proceedings of the 2021 Conference on Empirical Methods in
- $Natural\ Language\ Processing.\ Online\ and\ Punta\ Cana,\ Dominican\ Republic:\ Association\ for\ Computational$
- Linguistics, pp. 9044-9062. DOI: 10.18653/v1/2021.emnlp-main.712. URL: https://aclanthology.org /2021.emnlp-main.712.
- 8140 Valiant, Leslie G. (1979). "The Complexity of Enumeration and Reliability Problems". In: SIAM Journal on
- 8141 Computing 8.3, pp. 410–421. DOI: 10.1137/0208032.
 8142 Oord, Aäron van den, Sander Dieleman, Heiga Zen, Karen Simonyan, Oriol Vinyals, Alex Graves, Nal Kalch-
- brenner, Andrew Senior, and Koray Kavukcuoglu (2016). "WaveNet: A Generative Model for Raw Audio". arXiv: 1609.03499 [cs.SD].
- 8145 Vaswani, Ashish, Noam Shazeer, Niki Parmar, Jakob Uszkoreit, Llion Jones, Aidan N Gomez, Łukasz Kaiser,
- and Illia Polosukhin (2017). "Attention is All you Need". In: Advances in Neural Information Processing
- Systems. Ed. by I. Guyon, U. V. Luxburg, S. Bengio, H. Wallach, R. Fergus, S. Vishwanathan, and R.
- Garnett. Vol. 30. Curran Associates, Inc. URL: https://proceedings.neurips.cc/paper/2017/file/3 f5ee243547dee91fbd053c1c4a845aa-Paper.pdf.
- 8150 Veličković, Petar, Guillem Cucurull, Arantxa Casanova, Adriana Romero, Pietro Liò, and Yoshua Bengio 8151 (2018). "Graph Attention Networks". In: URL: https://openreview.net/forum?id=rJXMpikCZ.
- 8152 Vincent, Pascal, Hugo Larochelle, Isabelle Lajoie, Yoshua Bengio, and Pierre-Antoine Manzagol (2010).
- Stacked Denoising Autoencoders: Learning Useful Representations in a Deep Network with a Local De-

noising Criterion". In: Journal of Machine Learning Research 11.110, pp. 3371-3408. URL: http://jmlr.org/papers/v11/vincent10a.html.

- Vrandečić, Denny and Markus Krötzsch (Sept. 2014). "Wikidata: A Free Collaborative Knowledgebase". In:

 **Communications of the ACM 57.10, pp. 78-85. ISSN: 0001-0782. DOI: 10.1145/2629489. URL: https://dl.acm.org/doi/pdf/10.1145/2629489.
- Waibel, Alex, Toshiyuki Hanazawa, Geoffrey Hinton, Kiyohiro Shikano, and Kevin J Lang (1989). "Phoneme recognition using time-delay neural networks". In: *IEEE transactions on acoustics, speech, and signal processing* 37.3, pp. 328–339.
- Wang, Xiao, Houye Ji, Chuan Shi, Bai Wang, Yanfang Ye, Peng Cui, and Philip S Yu (2019). "Heterogeneous Graph Attention Network". In: *The World Wide Web Conference*. San Francisco, CA, USA: Association for Computing Machinery, pp. 2022–2032. ISBN: 9781450366748. DOI: 10.1145/3308558.3313562. URL: https://dl.acm.org/doi/pdf/10.1145/3308558.3313562.
- Wang, Zhen, Jianwen Zhang, Jianlin Feng, and Zheng Chen (2014). "Knowledge Graph Embedding by Translating on Hyperplanes". In: *Proceedings of the Twenty-Eighth AAAI Conference on Artificial Intelligence*. AAAI'14. Québec City, Québec, Canada: AAAI Press, pp. 1112–1119.
- 8170 Watterson, Bill (May 17, 1992). Calvin and Hobbes.
- Weisfeiler, Boris and Andreĭ Leman (1968). "The reduction of a graph to canonical form and the algebra which appears therein". In: NTI, Series 2.9, pp. 12–16. URL: https://www.iti.zcu.cz/wl2018/pdf/wl_paper_translation.pdf.
- Weston, Jason, Sumit Chopra, and Antoine Bordes (2015). "Memory Networks". In: 3rd International Conference on Learning Representations (ICLR), Conference Track Proceedings (May 7-9, 2015). Ed. by Yoshua Bengio and Yann LeCun. San Diego, CA, USA. URL: http://arxiv.org/abs/1410.3916.
- 8177 Xie, Junyuan, Ross Girshick, and Ali Farhadi (June 2016). "Unsupervised Deep Embedding for Clustering 8178 Analysis". In: *Proceedings of The 33rd International Conference on Machine Learning*. Ed. by Maria Florina 8179 Balcan and Kilian Q. Weinberger. Vol. 48. Proceedings of Machine Learning Research. New York, New York, USA: PMLR, pp. 478–487. URL: https://proceedings.mlr.press/v48/xieb16.html.
- Yamaguchi, Kouichi, Kenji Sakamoto, and Toshio Akabane (Nov. 1990). "A neural network for speaker-independent isolated word recognition". In: First International Conference on Spoken Language Processing.

 Kobe, Japan, pp. 1077–1080. URL: https://www.isca-speech.org/archive/icslp_1990/i90_1077.ht

 ml.
- Yang, Zhilin, William Cohen, and Ruslan Salakhudinov (June 2016). "Revisiting Semi-Supervised Learning with Graph Embeddings". In: *Proceedings of The 33rd International Conference on Machine Learning*. Ed. by Maria Florina Balcan and Kilian Q. Weinberger. Vol. 48. Proceedings of Machine Learning Research. New York, NY, USA: PMLR, pp. 40–48. URL: https://proceedings.mlr.press/v48/yanga16.html.
- Yang, Zhilin, Zihang Dai, Yiming Yang, Jaime Carbonell, Russ R Salakhutdinov, and Quoc V Le (2019).

 "XLNet: Generalized Autoregressive Pretraining for Language Understanding". In: Advances in Neural Information Processing Systems. Ed. by H. Wallach, H. Larochelle, A. Beygelzimer, F. d'Alché-Buc, E. Fox, and R. Garnett. Vol. 32. Curran Associates, Inc. URL: https://proceedings.neurips.cc/paper/2019/file/dc6a7e655d7e5840e66733e9ee67cc69-Paper.pdf.
- Yao, Limin, Aria Haghighi, Sebastian Riedel, and Andrew McCallum (July 2011). "Structured Relation Discovery using Generative Models". In: Proceedings of the 2011 Conference on Empirical Methods in Natural Language Processing. Edinburgh, Scotland, UK: Association for Computational Linguistics, pp. 1456–1466.
 URL: https://aclanthology.org/D11-1135.
- 8198 Yao, Limin, Sebastian Riedel, and Andrew McCallum (July 2012). "Unsupervised Relation Discovery with Sense Disambiguation". In: Jeju Island, Korea: Association for Computational Linguistics, pp. 712–720. URL: https://aclanthology.org/P12-1075.
- Yates, Alexander, Michele Banko, Matthew Broadhead, Michael Cafarella, Oren Etzioni, and Stephen Soder-land (Apr. 2007). "TextRunner: Open Information Extraction on the Web". In: Proceedings of Human Language Technologies: The Annual Conference of the North American Chapter of the Association for Computational Linguistics, pp. 25–26. URL: https://aclanthology.org/N07-4013.
- 8206 Yates, Alexander and Oren Etzioni (Apr. 2007). "Unsupervised Resolution of Objects and Relations on the 8207 Web". In: *Human Language Technologies 2007: The Conference of the North American Chapter of the* 8208

Association for Computational Linguistics; Proceedings of the Main Conference. Rochester, New York:
Association for Computational Linguistics, pp. 121-130. URL: https://aclanthology.org/N07-1016.

- Yih, Wen-tau, Ming-Wei Chang, Xiaodong He, and Jianfeng Gao (2015). "Semantic Parsing via Staged Query
 Graph Generation: Question Answering with Knowledge Base". In: Proceedings of the 53rd Annual Meeting
 of the Association for Computational Linguistics and the 7th International Joint Conference on Natural
 Language Processing (Volume 1: Long Papers). Beijing, China: Association for Computational Linguistics,
 pp. 1321–1331. DOI: 10.3115/v1/P15–1128. URL: http://aclweb.org/anthology/P15–1128.
- Yuan, Chenhan and Hoda Eldardiry (Nov. 2021). "Unsupervised Relation Extraction: A Variational Autoen-coder Approach". In: Proceedings of the 2021 Conference on Empirical Methods in Natural Language Processing. Online and Punta Cana, Dominican Republic: Association for Computational Linguistics, pp. 1929—1938. DOI: 10.18653/v1/2021.emnlp-main.147. URL: https://aclanthology.org/2021.emnlp-main.147.
- Zelenko, Dmitry, Chinatsu Aone, and Anthony Richardella (Mar. 2003). "Kernel Methods for Relation Extraction". In: *The Journal of Machine Learning Research* 3, pp. 1083-1106. ISSN: 1532-4435. URL: https://www.jmlr.org/papers/volume3/zelenko03a/zelenko03a.pdf.
- 8224 Zemlyachenko, Viktor N, Nickolay M Korneenko, and Regina I Tyshkevich (1985). "Graph isomorphism prob-8225 lem". In: *Journal of Soviet Mathematics* 29.4, pp. 1426–1481.
- Zeng, Daojian, Kang Liu, Yubo Chen, and Jun Zhao (Sept. 2015). "Distant Supervision for Relation Extraction via Piecewise Convolutional Neural Networks". In: Proceedings of the 2015 Conference on Empirical Methods in Natural Language Processing. Lisbon, Portugal: Association for Computational Linguistics, pp. 1753–1762. DOI: 10.18653/v1/D15-1203. URL: https://aclanthology.org/D15-1203.
- 8230 Zhao, Yi, Huaiyu Wan, Jianwei Gao, and Youfang Lin (Nov. 2019). "Improving Relation Classification by 8231 Entity Pair Graph". In: *Proceedings of The Eleventh Asian Conference on Machine Learning*. Ed. by 8232 Wee Sun Lee and Taiji Suzuki. Vol. 101. Proceedings of Machine Learning Research, pp. 1156–1171. URL: 8233 https://proceedings.mlr.press/v101/zhao19a.html.
- Zhou, GuoDong, Jian Su, Jie Zhang, and Min Zhang (June 2005). "Exploring Various Knowledge in Relation
 Extraction". In: Proceedings of the 43rd Annual Meeting of the Association for Computational Linguistics.
 Ann Arbor, Michigan: Association for Computational Linguistics, pp. 427–434. DOI: 10.3115/1219840.1
 219893. URL: https://aclanthology.org/P05-1053.
- 8238 Zhu, Hao, Yankai Lin, Zhiyuan Liu, Jie Fu, Tat-Seng Chua, and Maosong Sun (July 2019). "Graph Neural Net-8239 works with Generated Parameters for Relation Extraction". In: *Proceedings of the 57th Annual Meeting of* 8240 the Association for Computational Linguistics. Florence, Italy: Association for Computational Linguistics, 8241 pp. 1331–1339. DOI: 10.18653/v1/P19-1128. URL: https://aclanthology.org/P19-1128.
- Zhu, Xiaojin and Zoubin Ghahramani (2002). "Learning from labeled and unlabeled data with label propagation". In: *Technical Report CMU-CALD*. URL: https://mlg.eng.cam.ac.uk/zoubin/papers/CMU-CALD-02-107.pdf.

COLOPHON

This document is written in LualaTeX using PGF/TikZ and PGFPLOTS for figures. Most of the text and math are typeset in Latin Modern, while EB Garamond is used for titles. A small amount of characters are from the TeX Gyre Bonum and XITS fonts. Greek words are typeset in the Greek Font Society's Didot Classic, while Chinese excerpts are in the I.Ming font. Finally, the word "Thèse" on the title page comes from a vectorization of Auguste Boulanger's Ph.D. theses (1897).

The manuscript and sources are freely available at https://esimon.eu/PhD.

8315 (a) This work is licensed under the Creative Commons Attribution-ShareAlike 4.0 International License. 8316 To view a copy of this license, visit http://creativecommons.org/licenses/by-sa/4.0/.